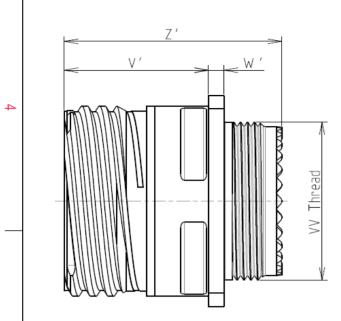
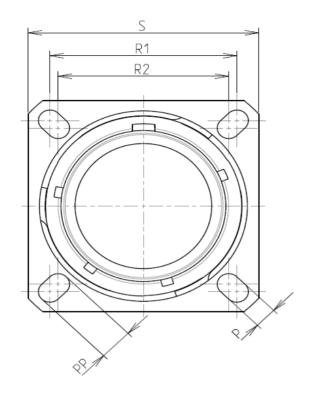

| I I I I I I I I I I I I I I I I I I I | Q | н т ( | m |  |
|---------------------------------------|---|-------|---|--|
|                                       |   |       |   |  |







LAYOUT SHOWN AS

Keying Shown as example

## CHARACTERISTICS

-Salt Spray

BASIC SERIES:

SHELL SIZE : 21

PLATING : M = Nickel

Н

SHELL TYPE : Square Flange Receptacle

CONTACT TYPE : Standard Crimp Contact

ယ

 $\sim$ 

-Standard : Based on MIL-DTL-38999 Series III

| -Shell Material        | : Composite                            |
|------------------------|--|
| -Shell Plating         | : Nickel                               |
| -Insulator             | : Thermoplastic                        |
| -Contacts              | : Copper Alloy                         |
| -Seals & Grommet       | : Silicon Elastomer                    |
| -Contact Plating       | : Gold over copper Alloy 0.8µm minimum |
| -Durability            | : 500 Mating cycles                    |
| -Delivered with Souria | u contacts and Accessories             |
| -Temperature Range     | : -65°C to +200°C                      |

: 2000 hours

8D 0

G

21

Μ

35

Н

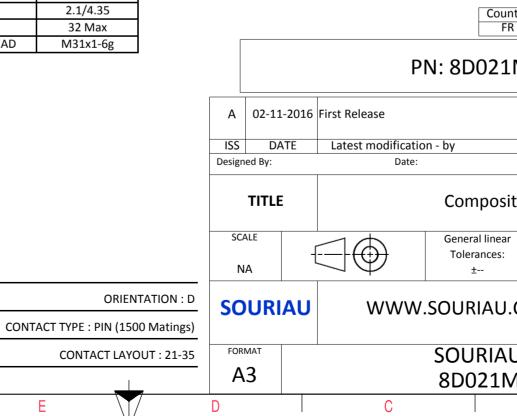
F

D

| Connector dimension |             |  |  |  |  |
|---------------------|-------------|--|--|--|--|
| Dim                 | Nominal     |  |  |  |  |
| Р                   | 3.25±0.2    |  |  |  |  |
| РР                  | 4.93±0.2    |  |  |  |  |
| R1                  | 31.75       |  |  |  |  |
| R2                  | 29.36       |  |  |  |  |
| S                   | 39.7±0.3    |  |  |  |  |
| V'                  | 18.7+1.4/-0 |  |  |  |  |
| W'                  | 2.1/4.35    |  |  |  |  |
| Z'                  | 32 Max      |  |  |  |  |
| VV THREAD           | M31x1-6g    |  |  |  |  |

Е

SOURIAU shall not be liable for due to a use of the Products the Specifications issued by either (professional recomment



|                 | ω  |                             | A  |        |   |  |  |
|-----------------|--|-----------------------------|----|--------|---|--|--|
|                 |  |                             |    |        |   |  |  |
|                 |  |                             |    |        | 4 |  |  |
| AS EXA          | AMPLE  |                             |    |        | 3 |  |  |
| anvi            | non-conformit  | v or damage                 |    |        |   |  |  |
| whic<br>er of t | ch does not co<br>he Parties or t<br>on, technical no  | mply with<br>by a third par | ty |        |   |  |  |
| untry<br>FR     | Jurisdiction & Control List<br>Not Listed  |                             |    |        |   |  |  |
| 1M              | M35HD  |                             |    |        |   |  |  |
|                 |  |                             |    |        |   |  |  |
|                 |  | CUSTON                      |    | MOD N° |   |  |  |
| site            | customer drawing<br>e Receptacle 8D series   |                             |    |        |   |  |  |
| ar              | NPRDS / PROJECT  |                             |    |        |   |  |  |
|                 |  |                             | 59 |        | 1 |  |  |
| J.CC            | .COM This document is the property of SOURIAU it must not be reproduced or communicated without permission |                             |    |        |   |  |  |
|                 | DRG N°   |                             |    | SHEET  |   |  |  |
| W3              | 5HD-C  |                             | Α  | 1/2    | J |  |  |
|                 | В  |                             | А  |        |   |  |  |
|                 |  |                             |    |        |   |  |  |

