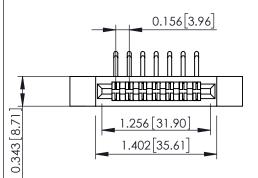
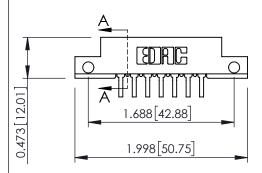
Mounting Option Contact Detail

.128 (3.25) Dia. Side Mounting Holes 90 Degree Bend (Code 422 and 440 Contacts)
.156 [3.96] Contact Spacing x .200 [5.08] Row Spacing





See Accompanying Pages for:

- Contact Bend Details
- Mounting Options

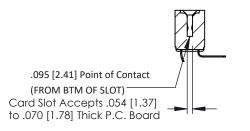
THIS IS A C.A.D. GENERATED DRAWING DO NOT MAKE MANUAL REVISIONS TO MA



ISSUE NUMBER

ORIGINAL

SECTION A-A



307 / 357 Card Edge Connector Part Number: 357-014-459-212		ACAD REFERENCE NO. 307 ENG MAST			
		DRAWN:	J.LEE	DATE: AU	IG. 11/0
		CHECKED):	DATE:	
I I I II II U TOBONTO ONTABIO I	THESE DRAWINGS AND SPECIFICATIONS ARE THE PROPERTY OF EDAC INC.,AND SHALL NOT BE REPRODUCED,OR COPIED OR USED AS THE BASIS FOR THE MANUFACTURE OR SALE OF APPARATUS WITHOUT WRITTEN PERMISSION.	SCALE:	NTS	SHEET	1 OF
		DRAWING	NUMBER		ISSU
		3	07 Assembly		1



