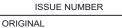
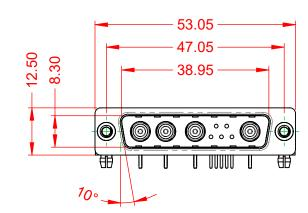
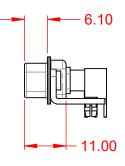
THIS IS A C.A.D. GENERATED DRAWING TOLERANCE UNLESS OTHERWISE SPECIFIED DO NOT MAKE MANUAL REVISIONS TO MASTER. .X ±0.25





(1)

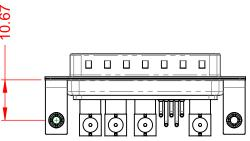




NOTES:

MATERIAL: HOUSING: SHELL: CONTACT:

THERMOPLASTIC POLYESTER, UL94V-0 STEEL, NICKEL PLATED COPPER ALLOY, GOLD FLASH PLATED



POWER/CO-AX CONTACT RATING:	75Ω (IMPEDANCE)
(IF PRESENT)	
SIGNAL CONTACT CURRENT RATING:	5A PER CONTACT
SIGNAL CONTACT RESISTANCE:	10mΩ MAX.
INSULATOR RESISTANCE	5000MO min

.XX ±0.13 .XXX ±0.05

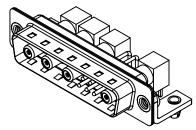
LATOR RESISTANCE DIELECTRIC WITHSTANDING VOLTAGE:

**OPERATING TEMPERATURE:** 

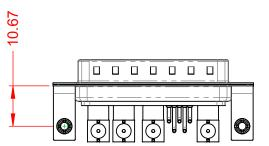
-55°C ~ 125°C

200010122 111111.

1000V AC rms



					SW REFERENCE NO.: 629 COMBO ASSEMBLY						
	COMBINATION D-SUB		DRAWN: C.B			DATE: JAN. 01/2019			19		
			CHECKED:			DATE:					
	EDAC INC	THESE DRAWINGS AND SPECIFICATIONS ARE THE PROPERTY OF EDAC INC.,AND SHALL NOT BE REPRODUCED,OR COPIED OR USED AS THE BASIS FOR THE	SCALE:	(IN C.A.D. 1:1	)	SHEET	1	OF	2		
	YOUR CONNECTION TO QUALITY & SERVICE		DRAWING NUMBER: 629-9W4-			-240-7NB			ISSUE		
YOUR CONNECTION TO		MANUFACTURE OR SALE OF APPARATUS WITHOUT WRITTEN PERMISSION.	PART NUM	IBER: (	629-9W4-	240-7NB			1		





THIS SERIES FULLY CONFORMS TO THE EUROPEAN UNION DIRECTIVES 2011/65/EU FOR RoHS COMPLIANCY.

