
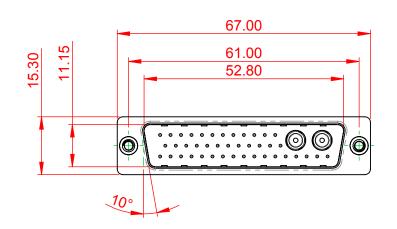
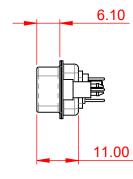


THIS IS A C.A.D. GENERATED DRAWING DO NOT MAKE MANUAL REVISIONS TO MASTER.



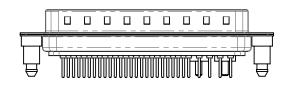
(1)





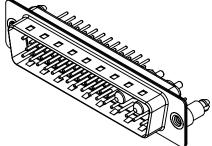
## NOTES:

MATERIAL: HOUSING: THERMOPLASTIC POLYESTER, UL94V-0 SHELL: STEEL, Sn or Ni PLATED CONTACT: COPPER ALLOY SEE ORDERING GUIDE FOR PLATING



OPERATING TEMPERATURE: -55°C ~ 125°C

SIGNAL CONTACT CURRENT RATING: 5A PER CONTACT SIGNAL CONTACT RESISTANCE: 10mQ MAX. INSULATOR RESISTANCE: 5000MΩ min. DIELECTRIC WITHSTANDING VOLTAGE: 1000V AC rms

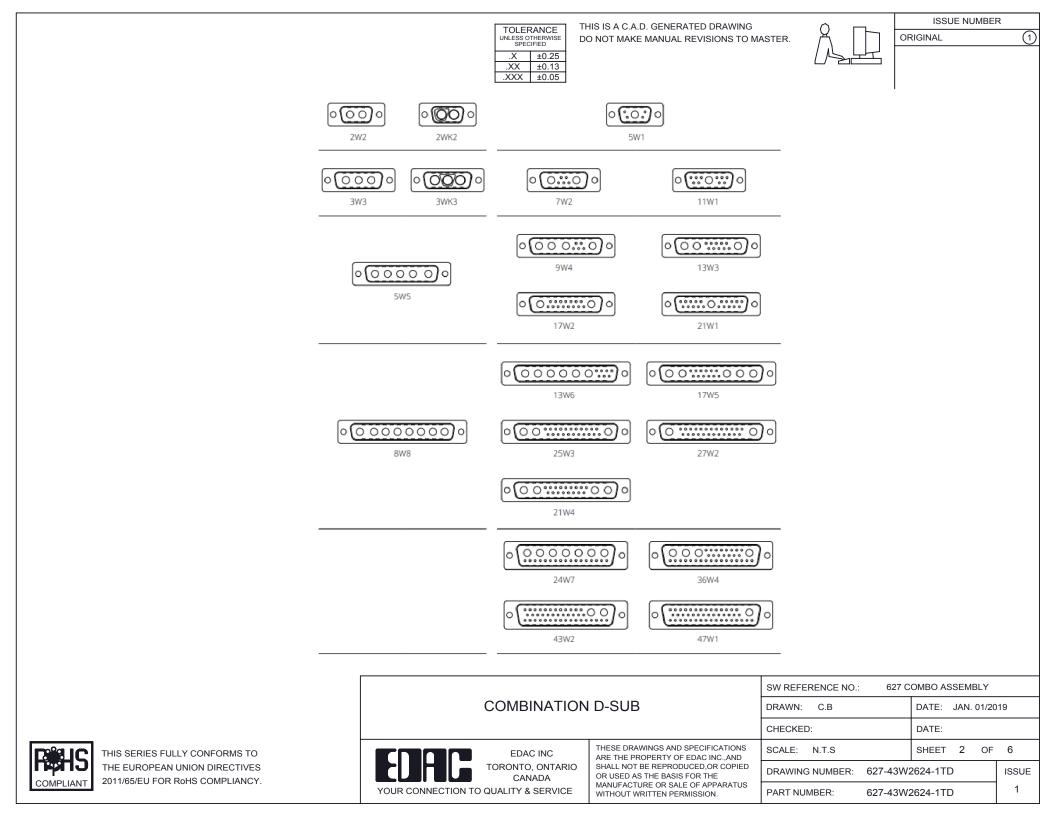


	COMBINATION D-SUB		SW REFERENCE NO.: 627 COMBO ASSEMBLY		
			DRAWN: C.B	DATE: JAN. 01/20	19
			CHECKED:	DATE:	
	EDAC INC	THESE DRAWINGS AND SPECIFICATIONS ARE THE PROPERTY OF EDAC INCAND	SCALE: (IN C.A.D. 1:1)	SHEET 1 OF	4
YOUR CONN	YOUR CONNECTION TO QUALITY & SERVICE	SHALL NOT BE REPRODUCED, OR COPIED OR USED AS THE BASIS FOR THE	DRAWING NUMBER: 627-43W2624-1TD	2624-1TD	ISSUE
		MANUFACTURE OR SALE OF APPARATUS WITHOUT WRITTEN PERMISSION.	PART NUMBER: 627-43W2	2624-1TD	1



THIS SERIES FULLY CONFORMS TO THE EUROPEAN UNION DIRECTIVES 2011/65/EU FOR RoHS COMPLIANCY.

	2
Street Ber	



THIS IS A C.A.D. GENERATED DRAWING TOLERANCE UNLESS OTHERWISE SPECIFIED DO NOT MAKE MANUAL REVISIONS TO MASTER. .X ±0.25 .XX ±0.13 .XXX ±0.05



 $\overline{(1)}$ 

2W2 / 2WK2

3W3 / 3WK3

5W1 Male/Female

7W2 Male/Female





21W4 Male/Female



27W2 Male/Female



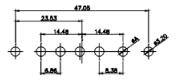
21W1 Male/Female



	SW REFERENCE NO.: 627 COMBO ASSEMBLY			
COMBINATION D-SUB		DRAWN: C.B	DATE: JAN. 01/20	19
		CHECKED:	DATE:	
EDAC INC	THESE DRAWINGS AND SPECIFICATIONS ARE THE PROPERTY OF EDAC INCAND	SCALE: N.T.S	SHEET 3 OF	4
TORONTO, ONTARIO CANADA	SHALL NOT BE REPRODUCED OR COPIED OR USED AS THE BASIS FOR THE MANUFACTURE OR SALE OF APPARATUS WITHOUT WRITTEN PERMISSION.	DRAWING NUMBER: 627-	43W2624-1TD	ISSUE
YOUR CONNECTION TO QUALITY & SERVICE		PART NUMBER: 627-	43W2624-1TD	1

5W5 Male

5W5 Female



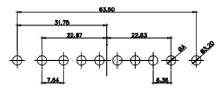
47.00

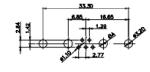
23.53

CURRENT RATING / ØA 10A / 2.2

8W8 Male

8W8 Female

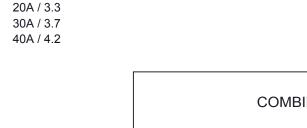




11W1 Male/Female



## 17W2 Male/Female



31.76

22.83



THIS SERIES FULLY CONFORMS TO THE EUROPEAN UNION DIRECTIVES 2011/65/EU FOR RoHS COMPLIANCY. 

 TOLERANCE
 THIS IS A C.A.D. GENERATED DRAWING

 UNLESS OTHERWISE
 DO NOT MAKE MANUAL REVISIONS TO MASTER.

 .X
 ±0.25





9W4 Male



25W3 Male





36W4 Female



13W3 Male





51.00 30.50 13.72 15.52 15.52 15.52 15.52 15.52 15.52 15.52 15.52 15.52 15.52 15.52 15.52 15.52 15.52 15.52 15.52 15.52 15.52 15.52 15.52 15.52 15.52 15.52 15.52 15.52 15.52 15.52 15.52 15.52 15.52 15.52 15.52 15.52 15.52 15.52 15.52 15.52 15.52 15.52 15.52 15.52 15.52 15.52 15.52 15.52 15.52 15.52 15.52 15.52 15.52 15.52 15.52 15.52 15.52 15.52 15.52 15.52 15.52 15.52 15.52 15.52 15.52 15.52 15.52 15.52 15.52 15.52 15.52 15.52 15.52 15.52 15.52 15.52 15.52 15.52 15.52 15.52 15.52 15.52 15.52 15.52 15.52 15.52 15.52 15.52 15.52 15.52 15.52 15.52 15.52 15.52 15.52 15.52 15.52 15.52 15.52 15.52 15.52 15.52 15.52 15.52 15.52 15.52 15.52 15.52 15.52 15.52 15.52 15.52 15.52 15.52 15.52 15.52 15.52 15.52 15.52 15.52 15.52 15.52 15.52 15.52 15.52 15.52 15.52 15.52 15.52 15.52 15.52 15.52 15.52 15.52 15.52 15.52 15.52 15.52 15.52 15.52 15.52 15.52 15.52 15.52 15.52 15.52 15.52 15.52 15.52 15.52 15.52 15.52 15.52 15.52 15.52 15.52 15.52 15.52 15.52 15.52 15.52 15.52 15.52 15.52 15.52 15.52 15.52 15.52 15.52 15.52 15.52 15.52 15.52 15.52 15.52 15.52 15.52 15.52 15.52 15.52 15.52 15.52 15.52 15.52 15.52 15.52 15.52 15.52 15.52 15.52 15.52 15.52 15.52 15.52 15.52 15.52 15.52 15.52 15.52 15.52 15.52 15.52 15.52 15.52 15.52 15.52 15.52 15.52 15.52 15.52 15.52 15.52 15.52 15.52 15.52 15.52 15.52 15.52 15.52 15.52 15.52 15.52 15.52 15.52 15.52 15.52 15.52 15.52 15.52 15.52 15.52 15.52 15.52 15.52 15.52 15.52 15.52 15.52 15.52 15.52 15.52 15.52 15.52 15.52 15.52 15.52 15.52 15.52 15.52 15.52 15.52 15.52 15.52 15.52 15.52 15.52 15.52 15.52 15.52 15.52 15.52 15.52 15.52 15.52 15.52 15.52 15.52 15.52 15.52 15.52 15.52 15.52 15.52 15.52 15.52 15.52 15.52 15.52 15.52 15.52 15.52 15.52 15.52 15.52 15.52 15.52 15.52 15.52 15.52 15.52 15.52 15.52 15.52 15.52 15.52 15.52 15.52 15.52 15.52 15.52 15.52 15.52 15.52 15.52 15.52 15.52 15.52 15.52 15.52 15.52 15.52 15.52 15.52 15.52 15.52 15.52 15.52 15.52 15.52 15.52 15.52 15.52 15.52 15.52 15.52 15.52 15.52 15.52 15.52 15.52 15.52 15.52 15.52 15.52 15.52 15.52 15.52 15.52 15.52 15.52 15.52





13W6 Male



43W2 Male





17W5 Female

.XX ±0.13 .XXX ±0.05

9W4 Female

13W3 Female



43W2 Female

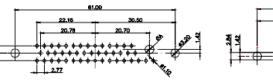
47W1 Female



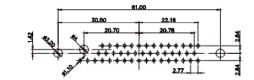
17W5 Male











	COMBINATION D-SUB		SW REFERENCE NO.: 627 COMBO ASSEMBLY		
			DRAWN: C.B	DATE: JAN. 01/20	)19
			CHECKED:	DATE:	
FORMS TO	EDAC INC	THESE DRAWINGS AND SPECIFICATIONS ARE THE PROPERTY OF EDAC INC.,AND	SCALE: N.T.S	SHEET 4 OF	4
NRECTIVES	YOUR CONNECTION TO QUALITY & SERVICE	SHALL NOT BE REPRODUCED, OR COPIED OR USED AS THE BASIS FOR THE MANUFACTURE OR SALE OF APPARATUS WITHOUT WRITTEN PERMISSION.	DRAWING NUMBER: 627-43W2624-1TD		ISSUE
			PART NUMBER: 627-43	W2624-1TD	1



THIS SERIES FULLY CONFORMS TO THE EUROPEAN UNION DIRECTIVES 2011/65/EU FOR RoHS COMPLIANCY.