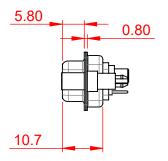
67.00 61.00 52.20 0000000 000000000000000

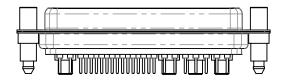
| TOLERANCE<br>UNLESS OTHERWISE<br>SPECIFIED |       |  |
|--|-------|--|
| .X   | ±0.25 |  |
| .XX  | ±0.13 |  |
| .XXX                                       | ±0.05 |  |

THIS IS A C.A.D. GENERATED DRAWING DO NOT MAKE MANUAL REVISIONS TO MASTER.



ISSUE NUMBER **ORIGINAL** 





## **NOTES:**

MATERIAL:

HOUSING: THERMOPLASTIC POLYESTER, UL94V-0

SHELL: STEEL, Sn or Ni PLATED

CONTACT: COPPER ALLOY SEE ORDERING GUIDE FOR PLATING

OPERATING TEMPERATURE: -55°C ~ 125°C

SIGNAL CONTACT CURRENT RATING: 5A PER CONTACT

SIGNAL CONTACT RESISTANCE: 10mΩ MAX. INSULATOR RESISTANCE:  $5000M\Omega$  min.

**DIELECTRIC** 

WITHSTANDING VOLTAGE: 1000V AC rms

**COMBINATION D-SUB** 

## THIS SERIES FULLY CONFORMS TO THE EUROPEAN UNION DIRECTIVES 2011/65/EU FOR RoHS COMPLIANCY.

15.40

10.75

*10*°



EDAC INC TORONTO, ONTARIO CANADA

THESE DRAWINGS AND SPECIFICATIONS ARE THE PROPERTY OF EDAC INC..AND SHALL NOT BE REPRODUCED,OR COPIED OR USED AS THE BASIS FOR THE MANUFACTURE OR SALE OF APPARATUS WITHOUT WRITTEN PERMISSION.

|                         | 4004 470           |
|-------------------------|--------------------|
| SCALE: (IN C.A.D. 1:1)  | SHEET 1 OF 4       |
| CHECKED:                | DATE:              |
| DRAWN: C.B              | DATE: JAN. 01/2019 |
| SW REFERENCE NO.: 628 C | OMBO ASSEMBLY      |
|                         |                    |

DRAWING NUMBER: 628-36W4224-4T6 ISSUE PART NUMBER: 628-36W4224-4T6

TOLERANCE UNLESS OTHERWISE SPECIFIED

.X ±0.25 .XX ±0.13 .XXX ±0.05

THIS IS A C.A.D. GENERATED DRAWING DO NOT MAKE MANUAL REVISIONS TO MASTER.



ORIGINAL (1)

0000 2W2 · (©O) ·

 $\circ$ 

2WK2

5W1

0000 3W3







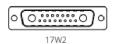
11W1

○ ○ ○ ○ ○ ○ ○ ○ ○





13W3






000000::::)0



17W5

00000000 8w8



13W6



000:::::000

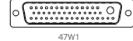
21W4





36W4





## **COMBINATION D-SUB**



THESE DRAWINGS AND SPECIFICATIONS
ARE THE PROPERTY OF EDAC INC.,AND
SHALL NOT BE REPRODUCED,OR COPIED
OR USED AS THE BASIS FOR THE
MANUFACTURE OR SALE OF APPARATUS
WITHOUT WRITTEN PERMISSION.

|   | DRAWN: C.B      |         | DATE:    | JAN. | 01/20 | 19    |
|---|-----------------|---------|----------|------|-------|-------|
|   | CHECKED:        |         | DATE:    |      |       |       |
|   | SCALE: N.T.S    |         | SHEET    | 2    | OF    | 6     |
| ) | DRAWING NUMBER: | 628-36W | 1224-4T6 | 6    |       | ISSUE |
|   |                 |         |          |      |       |       |

628-36W4224-4T6

628 COMBO ASSEMBLY

SW REFERENCE NO .:

PART NUMBER:

TOLERANCE UNLESS OTHERWISE SPECIFIED .X ±0.25 .XX ±0.13

.XXX ±0.05

THIS IS A C.A.D. GENERATED DRAWING DO NOT MAKE MANUAL REVISIONS TO MASTER.



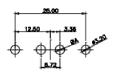
ISSUE NUMBER ORIGINAL

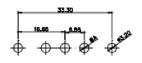
2W2 / 2WK2

3W3 / 3WK3

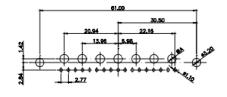
5W1 Male/Female

24W7 Male/Female







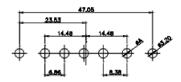


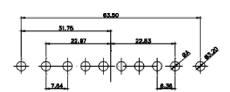
5W5 Male

8W8 Male

7W2 Male/Female

21W4 Male/Female







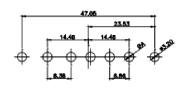


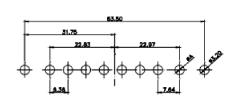
5W5 Female

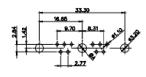
8W8 Female

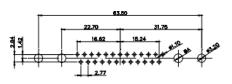
11W1 Male/Female

27W2 Male/Female



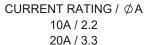






17W2 Male/Female

21W1 Male/Female



30A / 3.7

40A / 4.2





**COMBINATION D-SUB** 



EDAC INC TORONTO, ONTARIO CANADA

THESE DRAWINGS AND SPECIFICATIONS ARE THE PROPERTY OF EDAC INC.,AND SHALL NOT BE REPRODUCED,OR COPIED OR USED AS THE BASIS FOR THE MANUFACTURE OR SALE OF APPARATUS WITHOUT WRITTEN PERMISSION.

| SW REFERENCE NO.: 628 COMBO ASSEMBLY |                    |  |
|--------------------------------------|--------------------|--|
| DRAWN: C.B                           | DATE: JAN. 01/2019 |  |
| CHECKED:                             | DATE:              |  |
| SCALE: N.T.S                         | SHEET 3 OF 4       |  |
| DRAWING NUMBER: 628-36W4224-4T6      |                    |  |

628-36W4224-4T6

PART NUMBER:

THIS SERIES FULLY CONFORMS TO THE EUROPEAN UNION DIRECTIVES 2011/65/EU FOR RoHS COMPLIANCY.



THIS IS A C.A.D. GENERATED DRAWING DO NOT MAKE MANUAL REVISIONS TO MASTER.



ISSUE NUMBER ORIGINAL

9W4 Male







9W4 Female



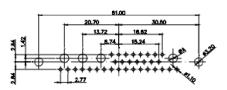
25W3 Female



13W3 Male



36W4 Male



13W3 Female



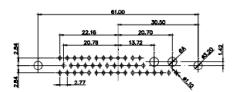
36W4 Female



13W6 Male



43W2 Male



13W6 Female



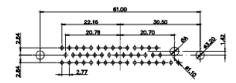
43W2 Female



17W5 Male



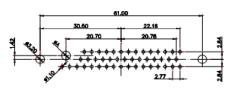
47W1 Male



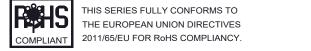
17W5 Female



47W1 Female



## **COMBINATION D-SUB**



YOUR CONNECTION TO QUALITY & SERVICE

EDAC INC TORONTO, ONTARIO CANADA

THESE DRAWINGS AND SPECIFICATIONS ARE THE PROPERTY OF EDAC INC.,AND SHALL NOT BE REPRODUCED,OR COPIED OR USED AS THE BASIS FOR THE MANUFACTURE OR SALE OF APPARATUS WITHOUT WRITTEN PERMISSION.

| SW REFERENCE NO.: 628 C          | OMBO ASSEMBLY      |
|----------------------------------|--------------------|
| DRAWN: C.B                       | DATE: JAN. 01/2019 |
| CHECKED:                         | DATE:              |
| SCALE: N.T.S                     | SHEET 4 OF 4       |
| DDAMING NUMBER, 639 36W/4324 4T6 |                    |

DRAWING NUMBER: 628-36W4224-4T6 ISSUE PART NUMBER: 628-36W4224-4T6