Mounting Option
#4-40 Unified Threaded Inserts

Contact Detail

Extender Board Bend (Code 400 Contacts)
.156 [3.96] Contact Spacing x .200 [5.08] Row Spacing

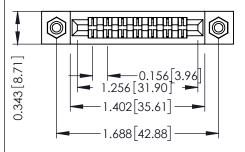
THIS IS A C.A.D. GENERATED DRAWING DO NOT MAKE MANUAL REVISIONS TO MAS

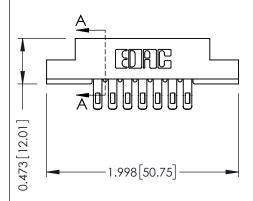
ER.

ISSUE NUMBER

ORIGINAL

1

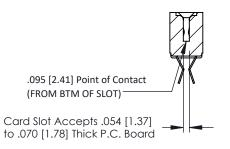




See Accompanying Pages for:

- Contact Bend Details
- Mounting Options

SECTION A-A



J.LEE

| 307 / 357 Card Edge Connector Part Number: 357-014-455-208 | | |
|---|----------|---|
| | EDAC INC | THESE DRAWINGS AND S ARE THE PROPERTY OF |

EDAC INC
TORONTO, ONTARIO
CANADA
YOUR CONNECTION TO QUALITY & SERVICE

LDAC INC
THESE DRAWINGS AND SPECIFICATIONS
ARE THE PROPERTY OF EDAC INC., AND
SHALL NOT BE REPRODUCED, OR COPE
MANUFACTURE OF SALE OF APPARATUS
WITHOUT WRITTEN PERMISSION.

CHECKED: DATE:

SCALE: NTS SHEET 1 OF 3

DRAWING NUMBER ISSUE

307 Assembly 1

307 ENG MASTER

DATE: AUG. 11/09



