

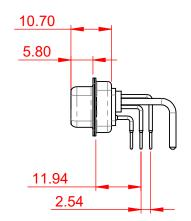
20.33

| TOLERANCE UNLESS OTHERWISE SPECIFIED | | |
|--------------------------------------------|-------|--|
| .X | ±0.25 | |
| .XX | ±0.13 | |
| .XXX | ±0.05 | |

THIS IS A C.A.D. GENERATED DRAWING DO NOT MAKE MANUAL REVISIONS TO MASTER.



ISSUE NUMBER
ORIGINAL



NOTES:

MATERIAL:

HOUSING: THERMOPLASTIC POLYESTER, UL94V-0

SHELL: STEEL, NICKEL PLATED

CONTACT: COPPER ALLOY, 30µ GOLD PLATED

OPERATING TEMPERATURE: -55°C ~ 125°C

POWER/CO-AX CONTACT RATING: 10A (CURRENT)

(IF PRESENT)

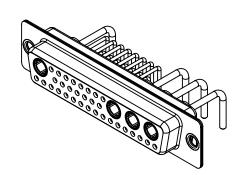
SIGNAL CONTACT CURRENT RATING: 5A PER CONTACT

SIGNAL CONTACT RESISTANCE: 10mΩ MAX.

INSULATOR RESISTANCE: $5000M\Omega$ min.

DIELECTRIC

WITHSTANDING VOLTAGE: 1000V AC rms



COMBINATION D-SUB





| THESE DRAWINGS AND SPECIFICATIONS |
|-----------------------------------|
| ARE THE PROPERTY OF EDAC INC.,AND |
| SHALL NOT BE REPRODUCED,OR COPIED |
| OR USED AS THE BASIS FOR THE |
| MANUFACTURE OR SALE OF APPARATUS |
| WITHOUT WRITTEN PERMISSION. |

| SW REFERENCE NO.: 630 COMBO ASSEMBLY | | | |
|--------------------------------------|--------------------|--|--|
| DRAWN: C.B | DATE: JAN. 01/2019 | | |
| CHECKED: | DATE: | | |
| SCALE: (IN C.A.D. 1:1) | SHEET 1 OF 2 | | |
| DRAWING NUMBER: 630-36W/ | 1650-1N1 ISSUE | | |

| DRAWING NUMBER: | 630-36W4650-1N1 | ISSUE |
|-----------------|-----------------|-------|
| PART NUMBER: | 630-36W4650-1N1 | 1 |

TOLERANCE UNLESS OTHERWISE SPECIFIED

.X ±0.25 .XX ±0.13 .XXX ±0.05

THIS IS A C.A.D. GENERATED DRAWING DO NOT MAKE MANUAL REVISIONS TO MASTER.



ISSUE NUMBER (1) **ORIGINAL**

00

o€:

2W2

2WK2

5W1

00010 3W3

0000) 3WK3

0...0 7W2

...0...

11W1

00000 5W5

9W4

000::::0

13W3

0:::::::0



17W2



00000

17W5




000::::::0 25W3




0000000


21W4





36W4





47W1

COMBINATION D-SUB

YOUR CONNECTION TO QUALITY & SERVICE

EDAC INC TORONTO, ONTARIO CANADA

THESE DRAWINGS AND SPECIFICATIONS ARE THE PROPERTY OF EDAC INC..AND SHALL NOT BE REPRODUCED, OR COPIED OR USED AS THE BASIS FOR THE MANUFACTURE OR SALE OF APPARATUS WITHOUT WRITTEN PERMISSION.

| | SW REFERENCE NO.: 63 | 0 COMBO ASSEMBLY |
|---|------------------------|--------------------|
| | DRAWN: C.B | DATE: JAN. 01/2019 |
| | CHECKED: | DATE: |
| ; | SCALE: N.T.S | SHEET 2 OF 2 |
|) | DRAWING NUMBER: 630-36 | W4650-1N1 ISSUE |

030-30004050-1101 PART NUMBER: 630-36W4650-1N1