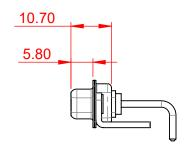


| TOLERANCE UNLESS OTHERWISE SPECIFIED | | | | | |
|--|-------|--|--|--|--|
| .X | ±0.25 | | | | |
| .XX | ±0.13 | | | | |
| .XXX | ±0.05 | | | | |

THIS IS A C.A.D. GENERATED DRAWING DO NOT MAKE MANUAL REVISIONS TO MASTER.



ISSUE NUMBER ORIGINAL



NOTES:

MATERIAL:

HOUSING: THERMOPLASTIC POLYESTER, UL94V-0

SHELL: STEEL, NICKEL PLATED

CONTACT: COPPER ALLOY, 30µ GOLD PLATED

OPERATING TEMPERATURE: -55°C ~ 125°C

POWER/CO-AX CONTACT RATING: 10A (CURRENT)

(IF PRESENT)

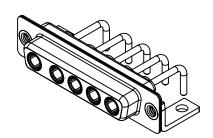
SIGNAL CONTACT CURRENT RATING: 5A PER CONTACT

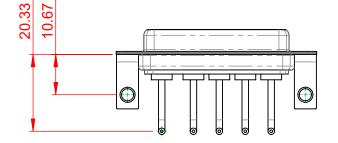
SIGNAL CONTACT RESISTANCE: $10m\Omega$ MAX.

INSULATOR RESISTANCE: 5000MΩ min.

DIELECTRIC

WITHSTANDING VOLTAGE: 1000V AC rms





COMBINATION D-SUB



EDAC INC TORONTO, ONTARIO CANADA

THESE DRAWINGS AND SPECIFICATIONS ARE THE PROPERTY OF EDAC INC..AND SHALL NOT BE REPRODUCED, OR COPIED OR USED AS THE BASIS FOR THE MANUFACTURE OR SALE OF APPARATUS WITHOUT WRITTEN PERMISSION.

| | SW REFERENCE NO.: 630 C | OMBO ASSEMBLY | | |
|---|---------------------------------|--------------------|--|--|
| | DRAWN: C.B | DATE: JAN. 01/2019 | | |
| | CHECKED: | DATE: | | |
| | SCALE: (IN C.A.D. 1:1) | SHEET 1 OF 2 | | |
| ĺ | DRAWING NUMBER: 630-5W5-650-1N4 | | | |

PART NUMBER: 630-5W5-650-1N4



THIS SERIES FULLY CONFORMS TO THE EUROPEAN UNION DIRECTIVES 2011/65/EU FOR RoHS COMPLIANCY. TOLERANCE UNLESS OTHERWISE SPECIFIED

.X ±0.25 .XX ±0.13 .XXX ±0.05

THIS IS A C.A.D. GENERATED DRAWING DO NOT MAKE MANUAL REVISIONS TO MASTER.



ORIGINAL (1)

2W2





5W1

0000 3W3







11W1

○ ○ ○ ○ ○ ○ ○ ○ ○






13W3



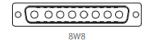


21W1





17W5








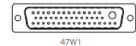


21W4









COMBINATION D-SUB



THESE DRAWINGS AND SPECIFICATIONS
ARE THE PROPERTY OF EDAC INC.,AND
SHALL NOT BE REPRODUCED,OR COPIED
OR USED AS THE BASIS FOR THE
MANUFACTURE OR SALE OF APPARATUS
WITHOUT WRITTEN PERMISSION.

| DRAWN: C.B | | DATE: JAN. 01/2019 | | | |
|-----------------|-----------------|--------------------|---|----|-------|
| CHECKED: | | DATE: | | | |
| SCALE: N.T.S | | SHEET | 2 | OF | 2 |
| DRAWING NUMBER: | 630-5W5- | 650-1N4 | | | ISSUE |
| PART NUMBER: | 630-5W5-650-1N4 | | | | 1 |

630 COMBO ASSEMBLY

SW REFERENCE NO.:

