





CUSTOMER	
NOMINAL FREQUENCY	30.000000 MHz
PRODUCT TYPE	TYPE GC 49S SMD QUARTZ CRYSTAL
PART NUMBER	GC3000021
CUSTOMER P/N	
ISSUE DATE	May 2, 2018
VERSION	С

APPROVED	PREPARED	QA
Brenda Kuo	Claire Cheng	Dony Yang

#### **Diodes Incorporated**

No.2, Ziqiang 5th Rd., Zhongli Industrial Park, Zhongli Dist., Taoyuan City 32063, Taiwan (R.O.C.) TEL:886-3-451-8888 FAX:886-3-461-3865 https://www.diodes.com

\*RoHS Compliant

\*HF-Halogen Free

\*REACH Compliant

E0-R-4-014 Rev.F Page i

VER.C 02-MAY-18

#### **VERSION HISTORY**

Version No.	Version Date	Description	Notes
А	May. 4, 2010	Initial Release	
В	May. 26, 2011	Updated Suggested IR Reflow Profile & Format	
С	May. 2, 2018	Updated logo	



VER.C 02-MAY-18

Page 1

#### **ELECTRICAL SPECIFICATIONS**

Item	Symbol	Specifications	Units	Notes
Nominal Frequency	Fn	30.000000	MHz	
Mode of Oscillation	МО	AT Cut-Fundamental		
Calibration Load Capacitance	CL	8.5	pF	
Calibration Tolerance	FL	± 25	ppm	at 25°C±3°C
Operating Temperature Range	TR	0 to +85	°C	
Frequency Stability(Frequency Deviation over the Operating Temperature Range)	F/T	± 25	ppm	Reference to the Frequency at 25°C
Operating Drive Level		100	μW	
Maximum Drive Level		500	μW	Crystal never to be exposed to more than 500uW applied during crystal production.
Equivalent Series Resistance	ESR	25	Ω	Max.
MaxRR-MinRR at Drive Level Dependency Sweep	DLD2	8	Ω	Max. measured from 10nW to 500uW
MaxRR at Drive Level Dependency Sweep	RLD2	25	Ω	Max. measured from 10nW to 500uW
Shunt Capacitance	C0	2 to 4.25	pF	
C0/C1 Ratio	C0/C1	200		Min.
Aging at 25°C		<b>±</b> 5	ppm	Max, 1st year, ±3ppm thereafter
Storage Temperature		-55 to +125	°C	
Insulation Resistance		500	ΜΩ	Min

#### Note:

- 1. All specs apply over full operating temp. range and full range of drive levels unless otherwise noted.
- 2. Maximum freq. offset is the sum of all freq. tolerance specs.
- 3. Test must be performed from low DL to high DL.
- 4. Crystal must not be operated for a minimum of 24hrs prior to testing.
- 5. Demage cannot occur to the crystal in the event that power is applied between -20~0°C.
- 6. All crystals must include either printed or etched date/lot code marking.
- 7. All crystals must be clearly marked with the manufactures' name.
- 8. The vendor is responsible for certifying that each shipment meets these requests.

VER.C 02-MAY-18

#### **RELIABILITY SPECIFICATIONS**

MECHANICAL AND ENVIRONMENTAL RATINGS:

a)FINE LEAK TEST: JESD22-A109 (Condition 1A)

b)GROSS LEAK TEST: JESD22-A109 (Condition C)

c)MOISTURE RESISTANCE: JESD22-A113

d)SHOCK: JESD22-B104 (Condition B)

e)SOLDERABILITY: (RoHS version): J-STD-002

f)VIBRATION: JESD22-B103

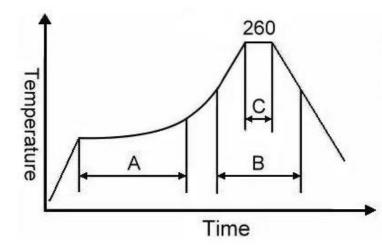
g)SOLVENT RESISTANCE: JESD22-B107

h)RESISTANCE TO SOLDERING HEAT (RoHS version): J-STD-020D Table 5.2 Pb free

devices (3 cycles max)

#### SUGGESTED IR REFLOW PROFILE

\*As per IPC-JEDEC J-STD-020D

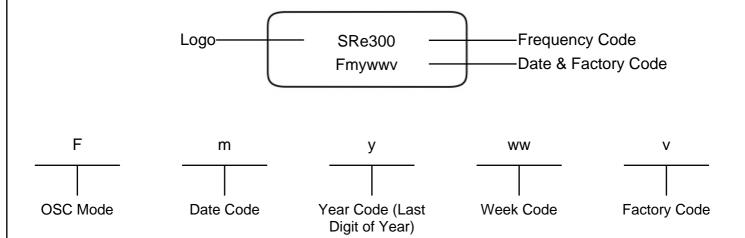


N	ote	
N	OLC	

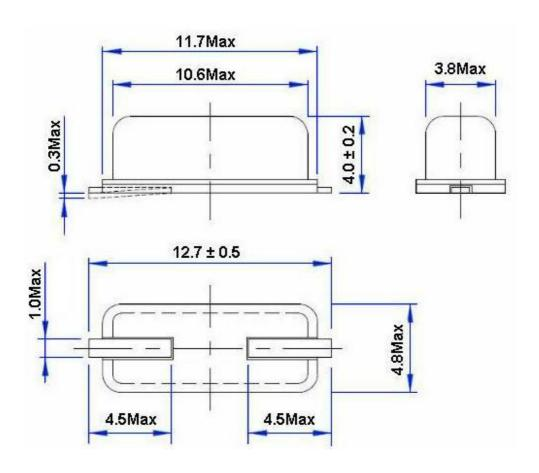
	Stage	Temperature	Time
Α	Preheat	150~200°C	60~120 Sec
В	Primary Heat	217°C	60~150 Sec
С	Peak	260°C	10 Sec

VER.C 02-MAY-18

#### **MARKING**



### MECHANICAL DRAWINGS (Scale: None. Dimensions are in mm.)



VER.C 02-MAY-18

# **PACKING** Begin Start End 1000pcs-Product Tape Storeroom Label Blue Qualified Label Storeroom Label **Deliver Packing Carton** (L39\*W27.2\*H35.2) Green Qualified Label