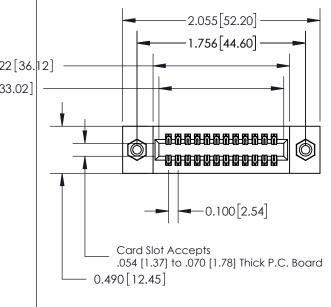
Mounting Option

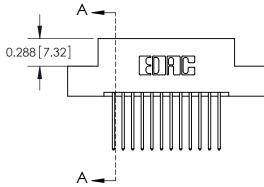
33.02]

08-#4-40 Unified Threaded Inserts

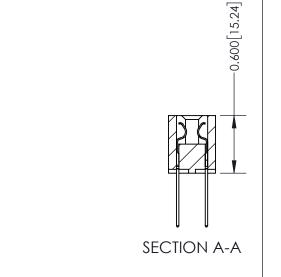
Contact Detail

540-Wire Wrap .025 Sq.(0.64 Sq.) - Tail LG=.560(14.22) .100 [2.54] Contact Spacing x .300 [7.62] Row Spacing





See Accompanying Page for: Mounting Options



325 Card Edge Connector			
G		DRAWN:	
Part Number: 325-024-540-208			
EDAC INC	THESE DRAWINGS AND SPECIFICATIONS ARE THE PROPERTY OF EDAC INC.,AND	SCALE:	
I CII IIU III — TODONITO ONITAD	ARE THE PROPERTY OF EDAC INC., AND		

YOUR CONNECTION TO QUALITY & SERVICE

CANADA

SHALL NOT BE REPRODUCED, OR COPIED DRAWING NUMBER

SHEET 1 OF 2 NTS 325 Assembly

J.LEE

325 ENG MASTER

DATE: OCT. 06/09

THIS IS A C.A.D. GENERATED DRAWING
DO NOT MAKE MANUAL REVISIONS TO MASTER.



SSUE NUMBER

DRIGINAL

1



325 Card Edge Connector Mounting Options		ACAD REFERENCE NO. 325 ENG MASTER				
		DRAWN:	J.LEE	DATE: O	CT. 06/09	
		CHECKED:		DATE:		
	TORONTO, ONTARIO CANADA	THESE DRAWINGS AND SPECIFICATIONS ARE THE PROPERTY OF EDAC INC.,AND SHALL NOT BE REPRODUCED,OR COPIED OR USED AS THE BASIS FOR THE MANUFACTURE OR SALE OF APPARATUS WITHOUT WRITTEN PERMISSION.	SCALE:	NTS	SHEET 2	2 OF 2
			DRAWING	NUMBER		ISSUE
			3	25 Assembly		1