Mounting Option
.116 (2.95) I.D. Floating Eyelets

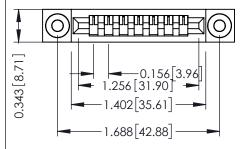
Contact Detail

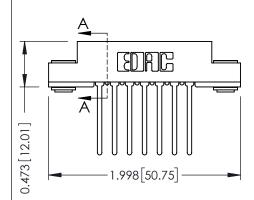
Wire Wrap .046x.013(1.17x0.33) - Tail LG=.708(17.98) .156 [3.96] Contact Spacing x .200 [5.08] Row Spacing

THIS IS A C.A.D. GENERATED DRAWING
DO NOT MAKE MANUAL REVISIONS TO MAS

ER.

ORIGINAL





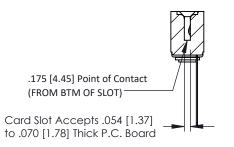
See Accompanying Pages for:

- Contact Bend Details
- Mounting Options

SECTION A-A

307 ENG MASTER
DATE: AUG. 11/09

SHEET 1 OF 3



J.LEE

Assembly

307 / 357 Card Edge Connector Part Number: 357-007-545-103			ACAD REFEREI	
			DRAWN:	J.l
			CHECKED):
CUR CONNECTION TO	EDAC INC	THESE DRAWINGS AND SPECIFICATIONS ARE THE PROPERTY OF EDAC INC.,AND SHALL NOT BE REPRODUCED,OR COPIED OR USED AS THE BASIS FOR THE MANUFACTURE OR SALE OF APPARATUS WITHOILT WRITTEN PERMISSION	SCALE:	NTS
	TORONTO, ONTARIO		DRAWING	NUM
	CANADA QUALITY & SERVICE		30	07 As



