Mounting Option
.116 (2.95) I.D. Floating Eyelets

Contact Detail

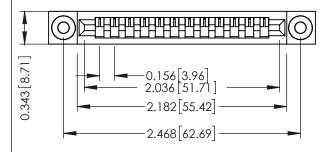
Wire Wrap .046x.013(1.17x0.33) - Tail LG=.520(13.21) .156 [3.96] Contact Spacing x .200 [5.08] Row Spacing

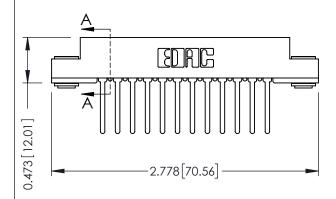
THIS IS A C.A.D. GENERATED DRAWING
DO NOT MAKE MANUAL REVISIONS TO MAS

ER.

1220E NOMBER

ORIGINAL





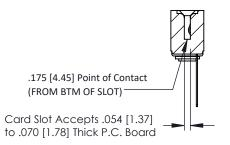
See Accompanying Pages for:

- Contact Bend Details
- Mounting Options

SECTION A-A

307 ENG MASTER
DATE: AUG. 11/09

SHEET 1 OF 3



307 / 357 Card Edge Connector			ACAD REFERENCE NO.	
Part Number: 357-012-547-103		DRAWN:	J.LEE	
		CHECKED:		
EDAC I	ADE THE DEODEDTY OF EDAG ING AND	SCALE:	NTS	
TORONTO, C	ONTARIO SHALL NOT BE REPRODUCED, OR COPIED	DRAWING	NUMBER	
YOUR CONNECTION TO QUALITY &	MANUFACTURE OR SALE OF APPARATUS	30	7 Assembly	



