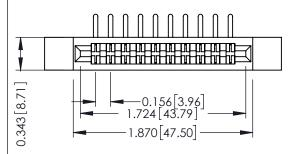
Mounting Option Contact Detail

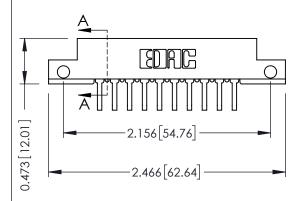
.128 (3.25) Dia. Side Mounting Holes 90 Degree Bend (Code 522 and 540 Contacts)
.156 [3.96] Contact Spacing x .200 [5.08] Row Spacing

THIS IS A C.A.D. GENERATED DRAWING DO NOT MAKE MANUAL REVISIONS TO MAKE



ORIGINAL





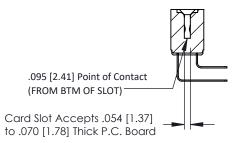
## **See Accompanying Pages for:**

- Contact Bend Details
- Mounting Options

## SECTION A-A

307 ENG MASTER
DATE: AUG. 11/09

SHEET 1 OF 3



J.LEE

307 Assembly

NTS

| 307 / 357 Card Edge Connector<br>Part Number: 357-020-558-212 |                   |   | A  |
|---|-------------------|---|----|
|   |                   |   | DI |
|   |                   |   | С  |
|   | EDAC INC          | THESE DRAWINGS AND SPECIFICATIONS ARE THE PROPERTY OF EDAC INCAND SHALL NOT BE REPRODUCED,OR COPIED OR USED AS THE BASIS FOR THE MANUFACTURE OR SALE OF APPARATUS WITHOUT WRITTEN PERMISSION. | S  |
|   | TORONTO, ONTARIO  |   | DF |
| YOUR CONNECTION TO  | QUALITY & SERVICE |   |    |
|   |                   |   |    |



