	g)	8	7		6		5		4	3	2	1	1
	BILL	OF MATERIALS	<u>S</u> :											
	ITEM	PN	DESCRIPTION	N		QTY	UOM							
E	А	NTC PROBE (Refer Sheet 2)	NTC Thermiste	or Ring Terminal		1	PC							E
		(1	1							
						L ± 5N	1M							
D														D
					×									
		(Q	Ø3.7)	A				100023201 DISC PTFE BK	OD=0.95 UI	_ 10344				
С														C
	<u>NOTE</u>	<u>S</u> :												
В				100% AT 25°C										В
		ALUE(25/85°C)	_	25°C : SEE CH/ RT (SHEET 2)	AKT (SHE	⊏ I <i>∠</i>).								
				RANGE : -40°C [:] HOLE DIAMETE										
				PLATED COPPE		I								
		LTAGE BREAKI		ENGTH : MIN 15	500VAC FO	OR 3SE	CBETV	VEEN			DRAWING CONTAINS INFORMATION THAT IS PROF ISION UNITS SCALE CURRENT REV DE NM NTS	RIETARY TO MOLEX ELECTRONIC TECHNOLO	GIES, LLC AND SHOULD NOT BE USED WITHOUT V	WRITTEN PERMISSION
A	8. RES	SPONCE TIME	: APPROX 5	SECOND IN W						v (U v = 0 ANGU	IERAL TOLERANCES INLESS SPECIFIED) ILAR TOL ± • EC NO: 644545			
				NIMUM OF 100I EN TWO WIRES				IN METALIC	; BALLS		ACES ± APPR: RK	2020/09/03 2020/09/03	PRODUCT CUSTOMER DRA	
					-					$\boxed{1 \text{ PLA}} = 0$		M 2020/02/25 2020/03/05		D 000 A2
FORM	OCUMENT ST AT: master-tb-prod-A3 ION: H 2018/01/18	ATUS P1 RELEASE DATE	E 2020/09/03 11:41:5 8	⁵³ 7		6		5	·		MUST REMAIN WITHIN DIMENSIONS		SPEC TABLE GENERAL MARKET	

	LA	

3

B VALUE

3500

3800

3964

3982

_	PART NO	NTC PROBE PN	RESISTANCE AT 25°C (KΩ)	RESISTANCE TOLERANCE (±%)	B VALUE (25/85°C)	B VALUE TOLERANCE (±%)	WIRE LENGTH (L)MM
E	2146501633	369050096	10K	1	3500	1	75mm
	2146502633	369050097	10K	2	3500	1	75mm
	2146521633	369050098	10K	1	3800	1	(±%) 1 75mm 1 75mm
	2146522633	369050099	10K	2	3800	1	75mm
	2146541633	369050100	10K	1	3964	1	75mm
	2146542633	369050101	10K	2	3964	1	75mm
D	2146551633	369050102	10K	1	3982	1	75mm
	2146552633	369050103	10K	2	3982	1	75mm

7

6

5

4

9

Γ

C

В

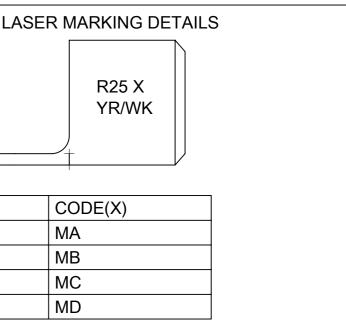
A

8

			~ ~							
SYMBO	LS	DIMENSION UNITS		-	-	ORMATION THAT IS PROF				
¥ =	0	mm	NTS	- 1						
₹⁄ =	0 0		RAL TOLERANCES							
₹7 =	0	ANGULAR TO)L	±°		EC NO:	644545			
<u>\</u>	0	4 PLACES		±		2	RAVIK	Л		
▼=	0	3 PLACES		±		CHK'D: APPR: INITIAL				
¥	0	2 PLACES		±			REVISI	ō		
<u> </u>	0	1 PLACE		±		DRWN:	RAVIK	Λ		
	Ĭ	0 PLACES	±		APPR:	RK				
■ =				APPLICABLE		THIRD ANGLE	PROJECTION	1		
☞=	0	MUST WITHIN D				\oplus	\ominus			
						3				

					$ \langle c \rangle = 0 ^{2}$	LAGES
					$\overrightarrow{\nabla} = 0^{11}$	PLACE
						PLACES
					= 0	DRAFT WHERE
DOCUMENT STATUS P1 RELEA	ASE DATE 2020/09/03 11:41:5	53			☞= 0	MUST R WITHIN DIN
FORMAT: master-tb-prod-A3 REVISION: H DATE: 2018/01/18	8	7	6	5	4	

RIE	TARY TO MOLEX		CHNOLOGIES, LLC AND	SHO	DULD NOT BE USED WI	HOUT WR	ITTEN PEF	RMISSION	
SC	:			Π	nole	X			
M 2020/09/02 2020/09/03 2020/09/03			NTC THERMISTOR RING TERMINAL PROBE						
			PRODUCT CUSTOMER DRAWING						
IO M	N:	2020/02/25 2020/03/05	2/25 21/6501633 PSF		PSD	DOC PART	A2		
N	DRAWING	SERIES	MATERIAL NUMBER		CUSTOMER		SHEET N	NUMBER	l l
	A3-SIZE	214650	SEE SPEC TABL	.E	GENERAL MA	RKET	2 C)F 2	
		2				1			



1

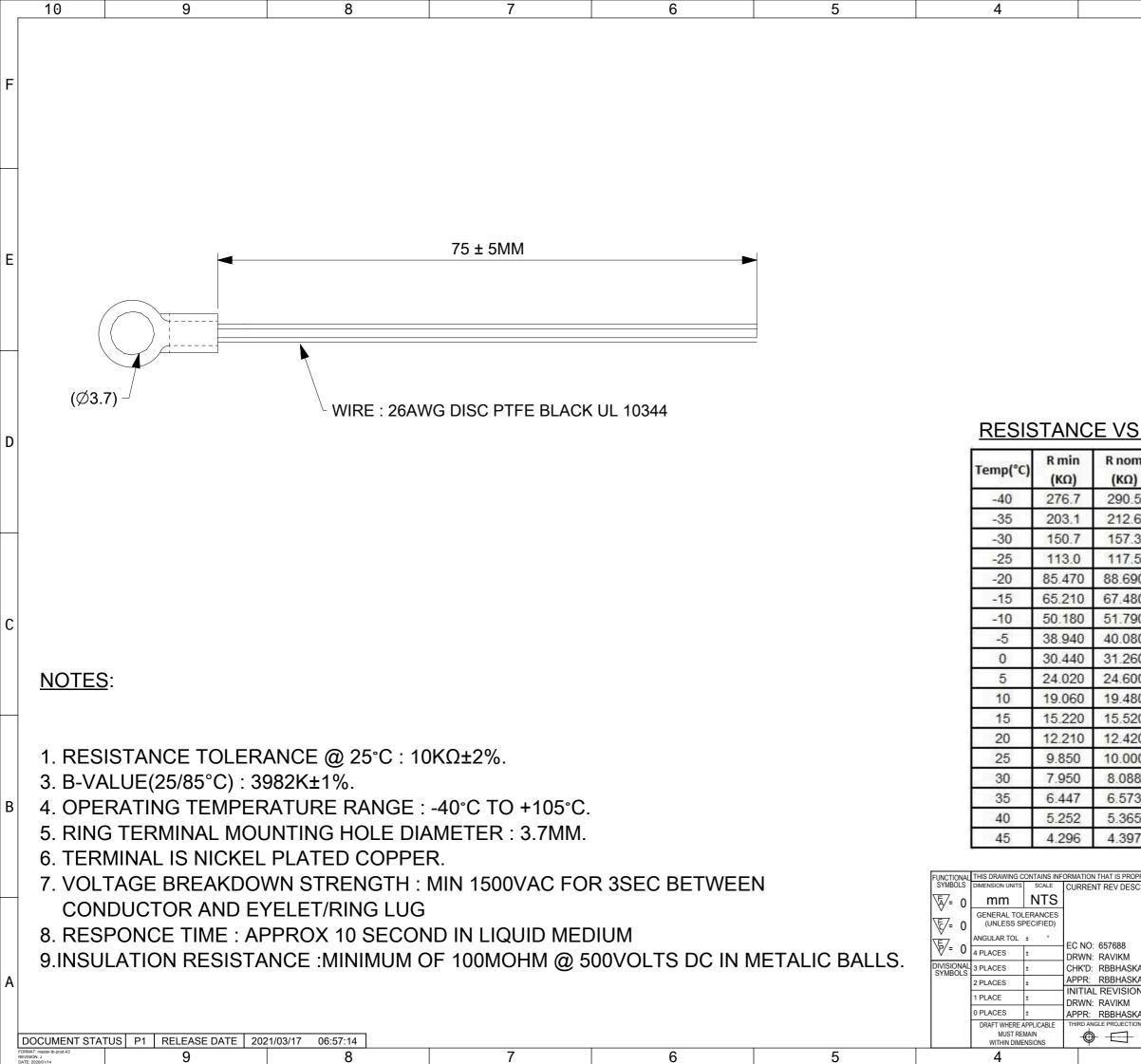
E


D

С

В

2





RESISTANCE VS TEMP CHARACTERISTICS:

	R max (KΩ)	R nom (KΩ)	R min (KΩ)	Temp(°C)	R max (KΩ)	n
	3.711	3.619	3.529	50	305.0	5
	3.082	3.000	2.920	55	222.5	6
	2.571	2.498	2.427	60	164.1	3
	2.155	2.090	2.027	65	122.3	5
	1.813	1.756	1.700	70	92.000	00
	1.532	1.481	1.431	75	69.810	0
	1.300	1.254	1.210	80	53.440	90
	1.108	1.067	1.028	85	41.250	0
	0.948	0.912	0.877	90	32.090	50
	0.814	0.782	0.750	95	25.200	0
	0.701	0.672	0.645	100	19.910	80
	0.606	0.580	0.556	105	15.820	20
	0.525	0.502	0.480	110	12.640	20
	0.457	0.436	0.417	115	10.150	00
	0.399	0.380	0.362	120	8.227	8
	0.349	0.332	0.316	125	6.699	3
E	0.299	0.284	0.270	130	5.479	5
6	0.249	0.236	0.224	135	4.500	7

2				2 1							
	A3-SIZE	21465	5	2146552633	OTS		1 OF 1				
1	DRAWING	SERIES		MATERIAL NUMBER	CUSTOMER		SHEET N	NUMBER			
١F	२	2021/03/	17	214003	02000	PSD	000	Α			
		2021/03/	10	214655	20622		000	^			
Ŀ				DOCUMENT NUMBER		DOC TYPE	DOC PART	REVISION			
١F	र	2021/03/	17	PRODU	ICT CUSTOMER	DRAW	ING		Α		
١F	ર	2021/03/	-		<u>.</u>						
		2021/03/	10								
				NTC RING C	NTC RING CABLE - 3982 M3, 75MM, 10K, 2%						
					noie	X					
RI	ETARY TO MOLEX	ELECTRONIC	TEC	CHNOLOGIES, LLC AND SH	OULD NOT BE USED WIT	HOUT WR	ITTEN PEF	RMISSION			