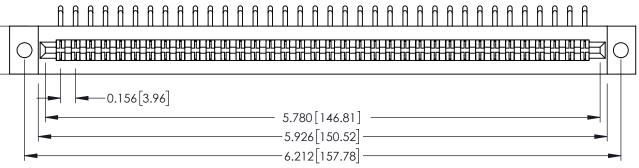
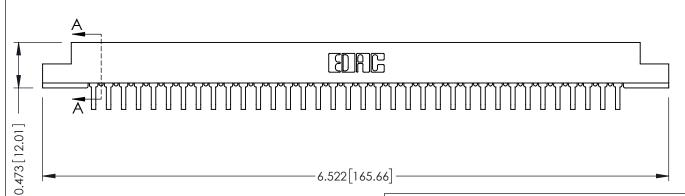
**Mounting Option** .128 (3.25) Dia. Mounting Holes 0.156 3.96 0.500[12.70]

**Contact Detail** 

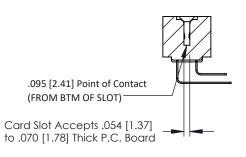
90 Degree Bend (Code 422 and 440 Contacts) .156 [3.96] Contact Spacing x .200 [5.08] Row Spacing







## SECTION A-A



**See Accompanying Pages for:** 

- **Contact Bend Details**
- **Mounting Options**

307 / 357 Card Edge Connector Part Number: 307-072-459-202

YOUR CONNECTION TO QUALITY & SERVICE

307 ENG MASTER DATE: AUG. 11/09 J.LEE SHEET 1 OF 3

307 Assembly



