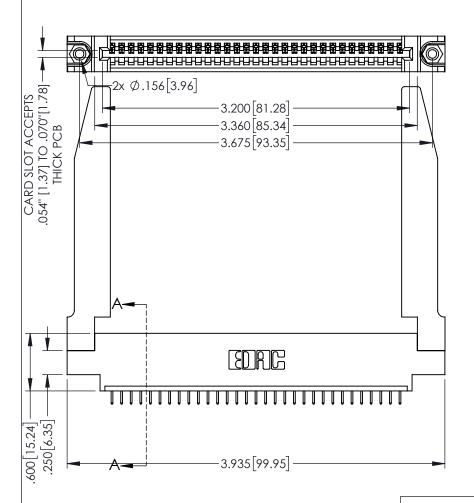
<u>Contact Dimensions:</u>
525-P.C. Tail .018 Sq.(0.46 Sq.) - Tail LG=.150(3.81)
.100 (2.54) Contact Spacing x .200 (5.08) Row Spacing

1



.160[4.06] POINT OF CONTACT CARD SLOT .330[8.38] **SECTION A-A** 

INSULATOR MATERIAL: THERMOPLASTIC PBT BLACK, UL 94V-0

CONTACT MATERIAL; COPPER TIN ALLOY

CONTACT PLATING: GOLD ON THE MATING AREA, TIN PLATING ON THE CONTACT TAILS, NICKEL UNDERPLATE

345/395 SERIES CARD EDGE CONNECTOR
PART NUMBER: 395-031-525-678



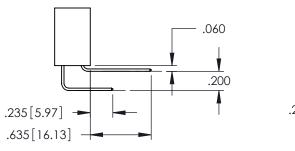
ACAD REFERENCE NO. 345-ENG-MASTER					
DRAWN: R.STA.MONICA DATE:MAY.16/2017					
CHECKED:	DATE:				
SCALE: 1:1	SHEET 1	OF 2			
DRAWING NUMBER		ISSUE			
345-ENG-MASTER		1			

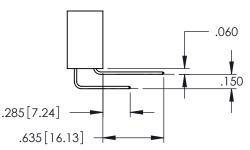


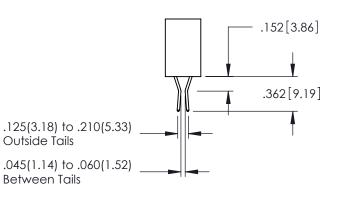
.107 [2.72] .082 [2.08] .157 [4] .232 [5.89] .125(3.18) to .210(5.33) .125(3.18) to .210(5.33) Outside Tails Outside Tails .045(1.14) to .060(1.52) .045(1.14) to .060(1.52) Between Tails Between Tails

**Contact Code 555** 

**Contact Code 556** 







**Contact Code 558** 

**Contact Code 559** 

Contact Code 560

INSULATOR MATERIAL: THERMOPLASTIC POLYESTER, UL 94V-0

DAP MATERIAL AVAILABLE UPON REQUEST

CONTACT MATERIAL; COPPER ALLOY CONTACT PLATING: GOLD ON THE MATING AREA, TIN PLATING ON THE CONTACT TAILS, NICKEL UNDERPLATE

## 345/395 SERIES CARD EDGE CONNECTOR CONTACT CODE 555,556,558,559,560 DIMENSIONS

YOUR CONNECTION TO QUALITY & SERVICE

	ACAD REFE	ERENCE NO	. 345-EN	G-MASTER	
	DRAWN: R.STA.MONICA		DATE:MAY.16/2017		
	CHECKED:		DATE:		
	SCALE:	1:1	SHEET	2 OF 2	
0	DRAWING N	IUMBER	•	ISSUE	

345-ENG-MASTER