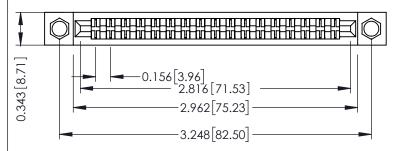
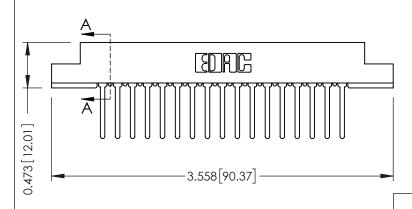
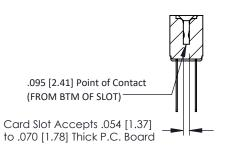
Mounting Option .156 (3.96) Dia. Mounting Holes **Contact Detail**

Wire Wrap .046x.013(1.17x0.33) - Tail LG=.520(13.21) .156 [3.96] Contact Spacing x .200 [5.08] Row Spacing





SECTION A-A



J.LEE

307 / 357 Card Edge Connector Part Number: 357-034-442-204

YOUR CONNECTION TO QUALITY & SERVICE

NTS SHEET 1 OF 3 307 Assembly

307 ENG MASTER

DATE: AUG. 11/09

See Accompanying Pages for:

- **Contact Bend Details**
- **Mounting Options**



