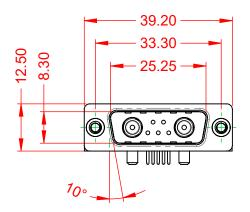
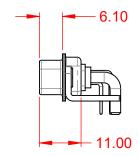
| TOLERANCE<br>UNLESS OTHERWISE<br>SPECIFIED |       |  |
|--|-------|--|
| .X   | ±0.25 |  |
| .XX  | ±0.13 |  |
| .XXX                                       | ±0.05 |  |

THIS IS A C.A.D. GENERATED DRAWING DO NOT MAKE MANUAL REVISIONS TO MASTER.



ISSUE NUMBER ORIGINAL





NOTES:

MATERIAL:

**HOUSING:** THERMOPLASTIC POLYESTER, UL94V-0

SHELL: STEEL, TIN PLATED

CONTACT: COPPER ALLOY, 30µ" GOLD PLATED

**OPERATING TEMPERATURE:** -55°C ~ 125°C

20A (CURRENT) POWER/CO-AX CONTACT RATING:

(IF PRESENT)

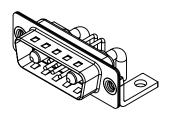
SIGNAL CONTACT CURRENT RATING: 5A PER CONTACT

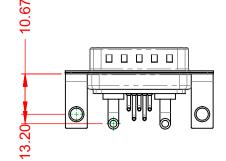
SIGNAL CONTACT RESISTANCE:  $10m\Omega$  MAX.

**INSULATOR RESISTANCE:** 5000MΩ min.

**DIELECTRIC** 

WITHSTANDING VOLTAGE: 1000V AC rms





## **COMBINATION D-SUB**



EDAC INC TORONTO, ONTARIO CANADA

THESE DRAWINGS AND SPECIFICATIONS ARE THE PROPERTY OF EDAC INC..AND SHALL NOT BE REPRODUCED, OR COPIED OR USED AS THE BASIS FOR THE MANUFACTURE OR SALE OF APPARATUS WITHOUT WRITTEN PERMISSION.

|   | SW REFERENCE NO.: 629 COMBO ASSEMBLY |                    |  |
|---|--------------------------------------|--------------------|--|
|   | DRAWN: C.B                           | DATE: JAN. 01/2019 |  |
|   | CHECKED:                             | DATE:              |  |
|   | SCALE: (IN C.A.D. 1:1)               | SHEET 1 OF 2       |  |
| ĺ | DRAWING NUMBER: 629-7W2-             | .640-2T4 ISSUE     |  |

DRAWING NUMBER: 029-1002-040-214 PART NUMBER: 629-7W2-640-2T4 TOLERANCE UNLESS OTHERWISE SPECIFIED

.X ±0.25 .XX ±0.13 .XXX ±0.05

THIS IS A C.A.D. GENERATED DRAWING DO NOT MAKE MANUAL REVISIONS TO MASTER.



ORIGINAL (1)

2W2













11W1



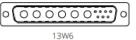




13W3

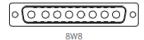








17W5







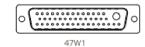
000:::::000

21W4









## **COMBINATION D-SUB**



THESE DRAWINGS AND SPECIFICATIONS
ARE THE PROPERTY OF EDAC INC.,AND
SHALL NOT BE REPRODUCED,OR COPIED
OR USED AS THE BASIS FOR THE
MANUFACTURE OR SALE OF APPARATUS
WITHOUT WRITTEN PERMISSION.

|   | SW REFERENCE NO.: 629 COMBO ASSEMBLY |                    |  |
|---|--------------------------------------|--------------------|--|
|   | DRAWN: C.B                           | DATE: JAN. 01/2019 |  |
|   | CHECKED:                             | DATE:              |  |
|   | SCALE: N.T.S                         | SHEET 2 OF 2       |  |
| ) | DRAWING NUMBER: 629-7W2-640-2T4      |                    |  |

629-7W2-640-2T4

PART NUMBER:

