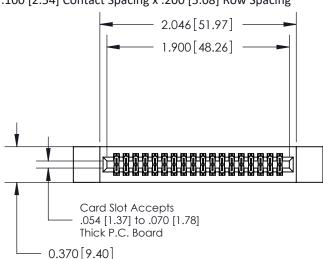
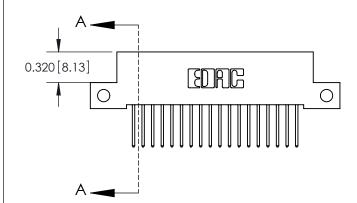
Mounting Option

12-.128 (3.25) Dia. Side Mounting Holes

Contact Detail

523-P.C. Tail .025 Sq.(0.64 Sq.) - Tail LG=.400(10.16) .100 [2.54] Contact Spacing x .200 [5.08] Row Spacing



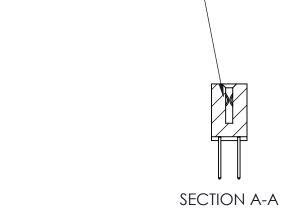


See Accompanying Pages for:

- **Contact Bend Details**
- **Mounting Options**



.240 [6.10] Point of Contact-



842/892 Series High Temp Card Edge Connector Part Number: 842-036-523-212



| | ACAD REFERENCE NO | . 842 ENG MASTER | | | |
|---|-------------------|------------------|--|--|--|
| | DRAWN: J.LEE | DATE: OCT. 06/09 | | | |
| | CHECKED: | DATE: | | | |
| | SCALE: NTS | SHEET 1 OF 3 | | | |
|) | DRAWING NUMBER | ISSUE | | | |

842 Assembly

THIS IS A C.A.D. GENERATED DRAWING DO NOT MAKE MANUAL REVISIONS TO MASTER

ORIGINAL (1)



| 842/892 Series High Temp Card Edge Connector Contact Bend Detail | | | ACAD REFERENCE NO. 842 ENG MASTER | | | |
|---|---|--------------|-----------------------------------|----------|----------|--|
| | | | J.LEE | DATE: OC | T. 06/09 | |
| Contact beha betail | | CHECKE |): | DATE: | | |
| EDAC INC | ABE THE BROBERTY OF FRACTING AND | | NTS | SHEET : | 2 OF 3 | |
| TORONTO, ONTARIO | SHALL NOT BE REPRODUCED, OR COPIED OR USED AS THE BASIS FOR THE | DRAWING | NUMBER | | ISSUE | |
| YOUR CONNECTION TO QUALITY & SERVICE | MANUFACTURE OR SALE OF APPARATUS WITHOUT WRITTEN PERMISSION. | 842 Assembly | | 1 | | |

THIS IS A C.A.D. GENERATED DRAWING
DO NOT MAKE MANUAL REVISIONS TO MASTER



ISSUE NUMBER

ORIGINAL

1



| 842/892 Series High Temp Card Edge Co Mounting Options | DRAWN: J.LEE DATE: OCT. 06/09 CHECKED: DATE: |
|--|---|
| EDAC INC THESE DRAWINGS AND S ARE THE PROPERTY OF | |
| | DUCED,OR COPIED DRAWING NUMBER ISSUE |
| YOUR CONNECTION TO QUALITY & SERVICE WITHOUT WRITTEN PERMI | |