SEMICONDUCTOR.

CROSSLINK-NX™

MIPI Bridging and Edge AI Combined Into One FPGA

Built on the 28 nm FD-SOI Lattice Nexus platform, the CrossLink-NX family of FPGAs lead their class in power, small form factor, reliability, and performance. They are optimized for a wide range of applications, including embedded vision.

The CrossLink-NX applications include sensor and display bridging, sensors aggregation, sensor duplication, and AI inferencing at the Edge.

Key Features

- Low Power
 - Up to 75% lower power vs. competition
- Smallest Form Factor
 - 10x smaller than competition
 - Package sizes as small as 16 mm²
- High Reliability
 - 100X better Soft Error Rate (SER) vs. competitive offerings

- High Performance
 - Two 10 Gbps MIPI D-PHY / 2.5 Gbps per D-PHY lane
 - 5 Gbps PCIe
 - 1.5 Gbps differential I/O
 - Ultra-Fast Configuration
 - IO configuration in 3 ms
 - Full device configuration in as low as 8 ms
- Flexible
 - · Accelerate AI processing
 - Highest memory to LC ratio (170 bits/LC)
 - Available in Commercial, Industrial and Automotive (AEC-Q100) temperature grades

Device	LIFCL-17	LIFCL-40	
Logic Cells	17k	39k	
Embedded Memory (EBR) kbits	432	1,512	
Large Memory (LRAM) kbits	2560	1024	
18 x 18 Multipliers	24	56	
ADC Blocks	2	2	
GPLL	2	3	
Hardened 10 Gbps D-PHY Quads	2	2	
Hardened 2.5 Gbps D-PHY Data Lanes (total)	8	8	
5 Gbps PCIe	—	1	
Temperature Grades ¹	C, I, A	C, I, A	
Packages	Total I/O (Wide Range, High	Total I/O (Wide Range, High Performance) (D-PHY, PCIe)	
72 wlcsp (3.7 x 4.1 mm, 0.4 mm)	36 (16, 20) (2, 0)	_	
72 QFN (10 x 10 mm, 0.5 mm)	40 (18, 22) (1, 0)	40 (18, 22) (1, 0)	
121 csfBGA (6 x 6 mm, 0.5 mm) ²	72 (24, 48) (2, 0)	72 (24, 48) (2, 0)	
256 caBGA (14 x 14 mm, 0.8 mm) ²	72 (24, 48) (2, 0)	152 (78, 74) (2, 1)	
289 csBGA (9.5 x 9.5 mm, 0.5 mm)	_	180 (106, 74) (2, 1)	
400 caBGA (17 x 17 mm, 0.8 mm)	_	192 (118, 74) (2, 1)	

¹ C = Commercial, I = Industrial, A = Automotive

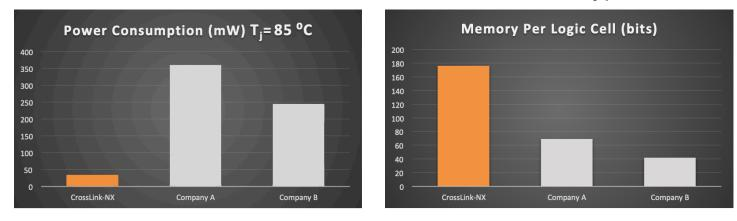
² Package available in Automotive grade



Competitive Comparison

Low Power

Embedded Memory per LC



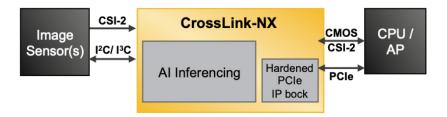
Key Applications

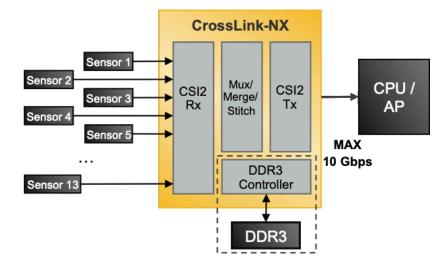
Edge Al Companion

- Bridge one or multiple CSI-2 image sensors to processor interface (PCIe, CMOS, CSI-2)
- Up to 3 Mb of internal RAM for processing
- Offloads inferencing from CPU for object detection / counting
- Combine video bridging and edge Al into a single device

Sensor Aggregation

- Aggregate up to 13 MIPI CSI-2 image sensors into one MIPI CSI-2 output
- Stitch data together into larger horizontal video frame
- Use external DDR memory to stitch data into larger vertical video frame
- Arbitrate data from image sensors using unique virtual channel numbers
- Extend limited processor sensor interface capability and connect more sensors







Applications Support

www.latticesemi.com/support

Copyright © 2021 Lattice Semiconductor Corporation, Lattice Semiconductor (& design), CrossLink, CrossLinkPlus, CrossLink-NX and specific product designations are either registered trademarks or trademarks of Lattice Semiconductor Corporation or its subsidiaries in the United States and/or other countries. Other product names used in this publication are for identification purposes only and may be trademarks of their respective companies.

