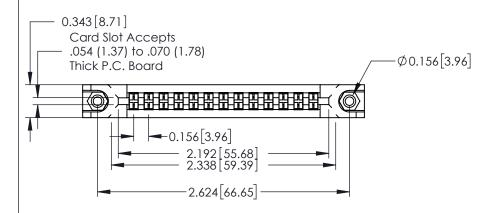
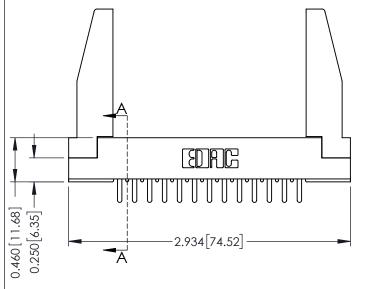
Mounting Option 178-In-Line Card Guides

Contact Detail

520-P.C. Tail .046x.015(1.17x0.38) - Tail LG.=.213(5.41) .156 [3.96] Contact Spacing with Single Centreline Row

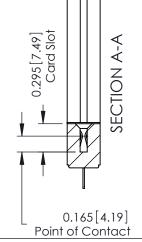






See Accompanying Pages for:

- **Mounting Options**
- **Features and Specifications**



306 / 316 / 356 Card Edge Connector Part Number: 306-013-520-178

YOUR CONNECTION TO QUALITY & SERVICE

CANADA

306 ENG MASTER DATE: SEPT. 14/09 J.LEE SHEET 1 OF 2 NTS 306 Assembly

