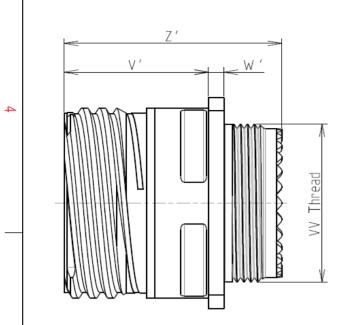

т	۵	п –	m	0







LAYOUT SHOWN AS

Keying Shown as example

## CHARACTERISTICS

ယ

 $\sim$ 

-Mass

BASIC SERIES:

SHELL SIZE : 19

Н

SHELL TYPE : Square Flange Receptacle

CONTACT TYPE : Standard Crimp Contact

PLATING : J = Olive drab Cadmium

-Standard : Based on MIL-DTL-38999 Series III

-Shell Material	: Composite	
-Shell Plating	: Olive drab Cadmium	
-Insulator	: Thermoplastic	
-Contacts	: Copper Alloy	
-Seals & Grommet	: Silicon Elastomer	
-Contact Plating	: Gold over copper Alloy $0.8 \mu m$ minimum	
-Durability	: 500 Mating cycles	
-Delivered with Souriau contacts and Accessories		
-Temperature Range	-65°C to +175°C	
-Salt Spray	: 2000 hours	

: 42 g ± 10%

8D 0

G

19

J

35

В

F

Ν

Connector dimension				
Dim	Nominal			
Р	3.25±0.2			
PP	4.93±0.2			
R1	29.36			
R2	26.97			
S	36.5±0.3			
V'	19.5+1.4/-0			
W'	2.1/3.65			
Ζ'	32 Max			
VV THREAD	M28x1-6g			


ORIENTATION : N

CONTACT LAYOUT : 19-35

CONTACT TYPE : SOCKET(500 Matings)

Е

SOURIAU shall not be liable for a due to a use of the Products the Specifications issued by either (professional recommend



	σ		A				
		5			4		
AS EXA	AMPLE				3		
s whic er of t	non-conformit h does not co he Parties or t on, technical n	mply with by a third part	у				
untry FR	/ Jurisdiction & Control List Not Listed						
.9J3	J35BN						
				MOD N°			
		CUSTOMER	R DRAWING		-		
site	e Receptacle 8D series						
ar :			PROJECT <b>59</b>		1		
J.CC	.COM This document is the property of SOURIAU it must not be reproduced or communicated without permission						
		1		SHEET			
12:	5BN-C B		A	1/2	J		

