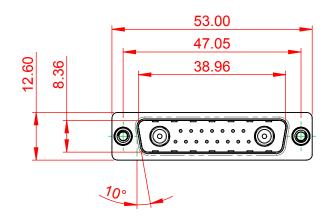


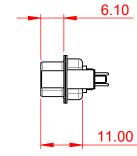
THIS IS A C.A.D. GENERATED DRAWING DO NOT MAKE MANUAL REVISIONS TO MASTER.

Å	

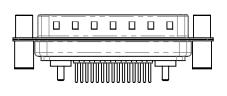
ISSUE NUMBER ORIGINAL

(1)





NOTES:



MATERIAL: HOUSING: THERMOPLASTIC POLYESTER, UL94V-0 SHELL: STEEL, Sn or Ni PLATED CONTACT: COPPER ALLOY SEE ORDERING GUIDE FOR PLATING

OPERATING TEMPERATURE: -55°C ~ 125°C

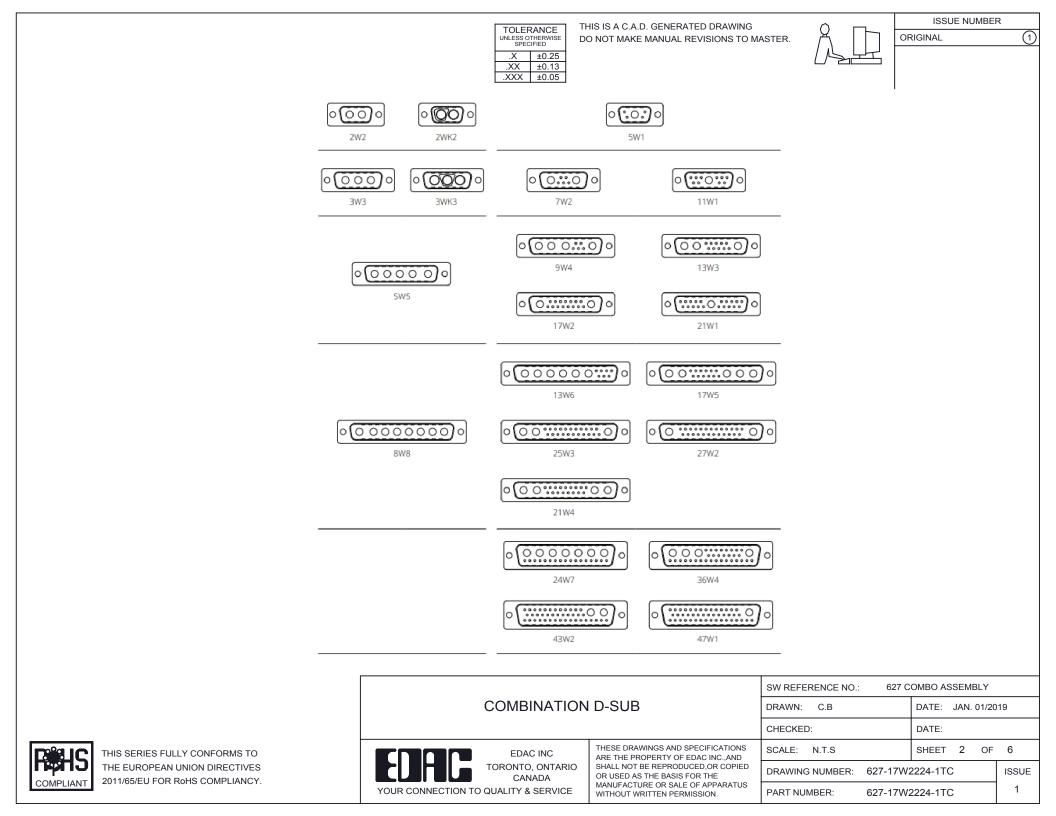
SIGNAL CONTACT CURRENT RATING: 5A PER CONTACT SIGNAL CONTACT RESISTANCE: $10m\Omega$ MAX. INSULATOR RESISTANCE: $5000M\Omega$ min. DIELECTRIC WITHSTANDING VOLTAGE: 1000V AC rms

		SW REFERENCE NO.: 627 COMBO ASSEMBLY			
	COMBINATION	DRAWN: C.B	DATE: JAN. 01/20	19	
		CHECKED:	DATE:		
	EDAC INC	THESE DRAWINGS AND SPECIFICATIONS ARE THE PROPERTY OF EDAC INC.,AND SHALL NOT BE REPRODUCED,OR COPIED OR USED AS THE BASIS FOR THE MANUFACTURE OR SALE OF APPARATUS WITHOUT WRITTEN PERMISSION.	SCALE: (IN C.A.D. 1:1)	SHEET 1 OF	4
	TORONTO, ONTARIO		DRAWING NUMBER: 627-17W2224-1TC		ISSUE
	YOUR CONNECTION TO QUALITY & SERVICE		PART NUMBER: 627-17W	2224-1TC	1





THIS SERIES FULLY CONFORMS TO THE EUROPEAN UNION DIRECTIVES 2011/65/EU FOR RoHS COMPLIANCY.



THIS IS A C.A.D. GENERATED DRAWING TOLERANCE UNLESS OTHERWISE SPECIFIED DO NOT MAKE MANUAL REVISIONS TO MASTER. .X ±0.25 .XX ±0.13 .XXX ±0.05



2W2 / 2WK2

3W3 / 3WK3

WITHOUT WRITTEN PERMISSION.



7W2 Male/Female



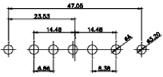


(1)

627-17W2224-1TC

21W4 Male/Female

5W5 Male	8W8 M	ale				
¢ ∳	47.05 3.63 14.49 14.49 4.00 4.00 4.00 4.00 4.00 4.00 4.00		33.30 4.660 15.655 1.529 4.590 4		63.50 31.75 31	ese
		11W	1 Male/Female	27W2 Male/Femal	e	
5W5 Female	47.06 14.45 14.5	emale 31.75 72.83 72.83 72.87 72.87 72.87 72.87 72.97 72.	33.30 16.65 16.55 16		e350 31.75 2 16.24 ++++++++ +++++++++++++++++++++++++++	and a second
-	8.38_ _4.64_	 ⊿36 ' _7.64_ 17W	/2 Male/Female	21W1 Male/Femal	le	
CURRENT RATING / ϕ A 10A / 2.2 20A / 3.3 30A / 3.7 40A / 4.2 40A / 4.2 40A / 4.2 47.06				47.05 2 23.65 4 9 9 9 9 9 9 9 9 9 9 9 9 9	ø	
		COMBINATION D-SUB		SW REFERENCE NO.: 627 0	COMBO ASSEMBLY	
				DRAWN: C.B	DATE: JAN. 01/20)19
					DATE:	
	THIS SERIES FULLY CONFORMS TO THE EUROPEAN UNION DIRECTIVES 2011/65/EU FOR RoHS COMPLIANCY.		THESE DRAWINGS AND SPECIFICATIONS ARE THE PROPERTY OF EDAC INC.,AND	SCALE: N.T.S	SHEET 3 OF	4
		TORONTO, ONTARIO CANADA	OR USED AS THE BASIS FOR THE	DRAWING NUMBER: 627-17W	2224-1TC	ISSUE
COMPLIANT 2011/65/EU FOR RoHS COMPLIANCY.		YOUR CONNECTION TO QUALITY & SERVICE	MANUFACTURE OR SALE OF APPARATUS WITHOUT WRITTEN PERMISSION.	PART NUMBER: 627-17W	2224-1TC	1



THIS IS A C.A.D. GENERATED DRAWING TOLERANCE UNLESS OTHERWISE SPECIFIED DO NOT MAKE MANUAL REVISIONS TO MASTER. .X ±0.25



25W3 Female

36W4 Female



9W4 Male

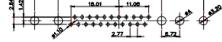


25W3 Male

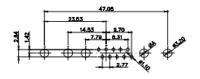




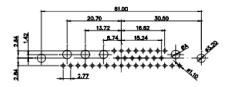




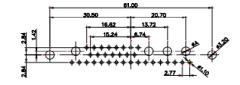
13W3 Male



36W4 Male



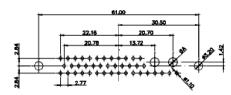




13W6 Male



43W2 Male

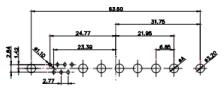




.XX ±0.13 .XXX ±0.05

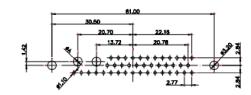
9W4 Female

13W3 Female



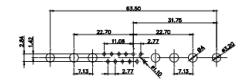


47W1 Female



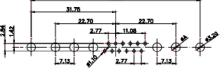
17W5 Male

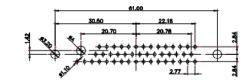
COMPLIANT











	SW REFERENCE NO.: 627 COMBO AS			COMBO ASSEMBLY	SSEMBLY	
	COMBINATION	DRAWN: C.B	DATE: JAN. 01/20)19		
			CHECKED:	DATE:		
THIS SERIES FULLY CONFORMS TO	EDAC INC TORONTO, ONTARIO CANADA	THESE DRAWINGS AND SPECIFICATIONS ARE THE PROPERTY OF EDAC INC.,AND SHALL NOT BE REPRODUCED,OR COPIED OR USED AS THE BASIS FOR THE MANUFACTURE OR SALE OF APPARATUS WITHOUT WRITTEN PERMISSION.	SCALE: N.T.S	SHEET 4 OF	4	
THE EUROPEAN UNION DIRECTIVES 2011/65/EU FOR R₀HS COMPLIANCY.			DRAWING NUMBER: 627-17W2224-11C		ISSUE	
	YOUR CONNECTION TO QUALITY & SERVICE		PART NUMBER: 627-17W	2224-1TC	1	







