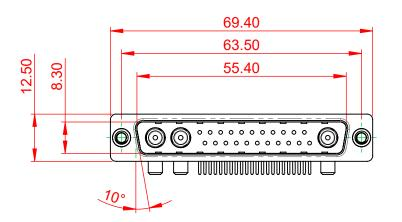
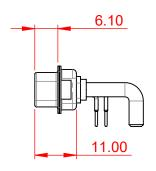
TOLERANCE UNLESS OTHERWISE SPECIFIED .X ±0.25 .XX ±0.13 .XXX ±0.05

THIS IS A C.A.D. GENERATED DRAWING DO NOT MAKE MANUAL REVISIONS TO MASTER.



ISSUE NUMBER **ORIGINAL** 





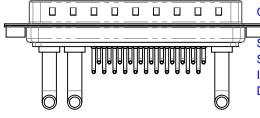
#### NOTES:

MATERIAL:

HOUSING: THERMOPLASTIC POLYESTER, UL94V-0

SHELL: STEEL, NICKEL PLATED

CONTACT: COPPER ALLOY, 30µ GOLD PLATING



OPERATING TEMPERATURE: -55°C ~ 125°C

SIGNAL CONTACT CURRENT RATING: 5A PER CONTACT

SIGNAL CONTACT RESISTANCE: 10mΩ MAX. INSULATOR RESISTANCE:  $5000M\Omega$  min.

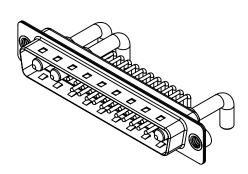
**DIELECTRIC** 

WITHSTANDING VOLTAGE: 1000V AC rms

CONTACT CODE 40 POWER CONTACT FOOTPRINT - 13.20mm

40 IS STANDARD AS SHOWN ON SHEETS 3 & 4

CONTACT CODE 50 POWER CONTACT FOOTPRINT - 20.33mm



## **COMBINATION D-SUB**



EDAC INC TORONTO, ONTARIO CANADA

THESE DRAWINGS AND SPECIFICATIONS ARE THE PROPERTY OF EDAC INC..AND SHALL NOT BE REPRODUCED,OR COPIED OR USED AS THE BASIS FOR THE MANUFACTURE OR SALE OF APPARATUS WITHOUT WRITTEN PERMISSION.

|  | SW REFERENCE NO.: 629 COMBO ASSEMBLY |                    |  |
|--|--------------------------------------|--------------------|--|
|  | DRAWN: C.B                           | DATE: JAN. 01/2019 |  |
|  | CHECKED:                             | DATE:              |  |
|  | SCALE: (IN C.A.D. 1:1)               | SHEET 1 OF 4       |  |
|  | DRAWING NUMBER: 629-25W3650-4NA      |                    |  |

629-25W3650-4NA

PART NUMBER:



THIS SERIES FULLY CONFORMS TO THE EUROPEAN UNION DIRECTIVES 2011/65/EU FOR RoHS COMPLIANCY. TOLERANCE UNLESS OTHERWISE SPECIFIED

.X ±0.25 .XX ±0.13 .XXX ±0.05

THIS IS A C.A.D. GENERATED DRAWING DO NOT MAKE MANUAL REVISIONS TO MASTER.



ORIGINAL (1)

2W2

0 000 o

⊙**⊙**⊙

3W3








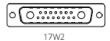
11W1

○ ○ ○ ○ ○ ○ ○ ○ ○





13W3







17W5





13W6



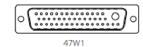


21W4









## **COMBINATION D-SUB**



THESE DRAWINGS AND SPECIFICATIONS
ARE THE PROPERTY OF EDAC INC.,AND
SHALL NOT BE REPRODUCED,OR COPIED
OR USED AS THE BASIS FOR THE
MANUFACTURE OR SALE OF APPARATUS
WITHOUT WRITTEN PERMISSION.

| DRAWN: C.B      |                 | DATE: JAN. 01/2019 |   |       |   |
|-----------------|-----------------|--------------------|---|-------|---|
| CHECKED:        |                 | DATE:              |   |       |   |
| SCALE: N.T.S    |                 | SHEET              | 2 | OF    | 6 |
| DRAWING NUMBER: | 629-25W3650-4NA |                    |   | ISSUE |   |
|                 |                 |                    |   |       | 1 |

629-25W3650-4NA

629 COMBO ASSEMBLY

SW REFERENCE NO .:

PART NUMBER:

TOLERANCE UNLESS OTHERWISE SPECIFIED .X ±0.25 .XX ±0.13

.XXX ±0.05

THIS IS A C.A.D. GENERATED DRAWING DO NOT MAKE MANUAL REVISIONS TO MASTER.



ISSUE NUMBER ORIGINAL

2W2 / 2WK2

3W3 / 3WK3

5W1 Male/Female

24W7 Male/Female



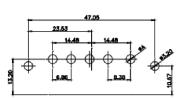




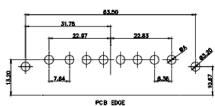


5W5 Male

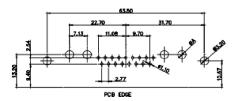
5W5 Female

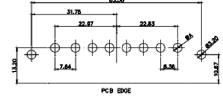






7W2 Male/Female

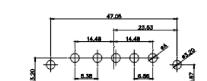




11W1 Male/Female


27W2 Male/Female

21W4 Male/Female



PCB EDGE

8W8 Female



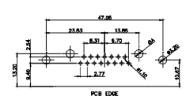
PCB EDGE

PCB EDGE



17W2 Male/Female

21W1 Male/Female





## CURRENT RATING / ØA

10A / 2.2 20A / 3.3 30A / 3.7 40A / 4.2

# **COMBINATION D-SUB**



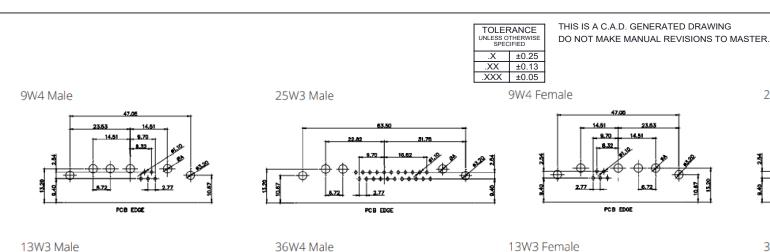
EDAC INC TORONTO, ONTARIO CANADA

THESE DRAWINGS AND SPECIFICATIONS ARE THE PROPERTY OF EDAC INC..AND SHALL NOT BE REPRODUCED,OR COPIED OR USED AS THE BASIS FOR THE MANUFACTURE OR SALE OF APPARATUS WITHOUT WRITTEN PERMISSION.

| SW REFERENCE NO.: 629 COMBO ASSEMBLY |                    |  |
|--------------------------------------|--------------------|--|
| DRAWN: C.B                           | DATE: JAN. 01/2019 |  |
| CHECKED:                             | DATE:              |  |
| SCALE: N.T.S                         | SHEET 3 OF 4       |  |
| DDAMING NUMBER: 620 25W              | 2650 4NA 1991T     |  |


DRAWING NUMBER: 629-25W3650-4NA ISSUE PART NUMBER: 629-25W3650-4NA

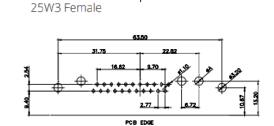
THIS SERIES FULLY CONFORMS TO THE EUROPEAN UNION DIRECTIVES 2011/65/EU FOR RoHS COMPLIANCY.



43W2 Male

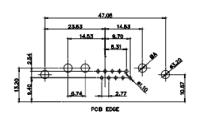
47W1 Male

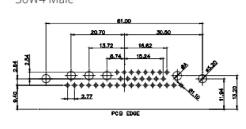


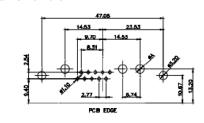


ISSUE NUMBER

ORIGINAL



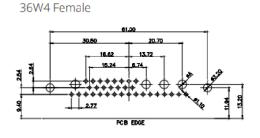





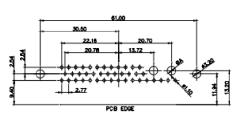
13W6 Female


17W5 Female

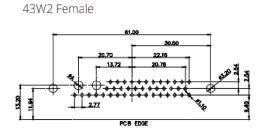
**COMBINATION D-SUB** 

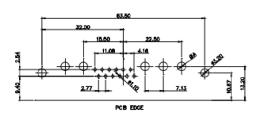


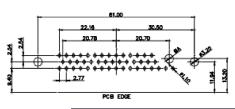




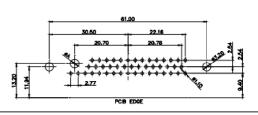












47W1 Female

PART NUMBER:





EDAC INC TORONTO, ONTARIO CANADA

THESE DRAWINGS AND SPECIFICATIONS ARE THE PROPERTY OF EDAC INC.,AND SHALL NOT BE REPRODUCED,OR COPIED OR USED AS THE BASIS FOR THE MANUFACTURE OR SALE OF APPARATUS WITHOUT WRITTEN PERMISSION.

| SW REFERENCE NO.: 629 COMBO ASSEMBLY |                    |       |      |       |       |  |
|--------------------------------------|--------------------|-------|------|-------|-------|--|
| DRAWN: C.B                           |                    | DATE: | JAN. | 01/20 | 19    |  |
| CHECKED:                             |                    | DATE: |      |       |       |  |
| SCALE: N.T.S                         |                    | SHEET | 4    | OF    | 4     |  |
| DRAWING NUMBER:                      | R: 629-25W3650-4NA |       | Α    | Ī     | ISSUE |  |

629-25W3650-4NA

13W6 Male

17W5 Male

THIS SERIES FULLY CONFORMS TO THE EUROPEAN UNION DIRECTIVES 2011/65/EU FOR RoHS COMPLIANCY.