

DAISY-4X1-W

~50° wide beam

TECHNICAL SPECIFICATIONS:

Dimensions 182.0 x 40.0 mm

Height 20.2 mm

Fastening pin, screw, clips

ROHS compliant yes 1



MATERIAL SPECIFICATIONS:

Component	Туре	Material	Colour	Finish
C16588_DAISY-4X1-W	Linear lens	PMMA	clear	
C17535_DAISY-4X1-SHD2-MET-MATT	Shade	PC	metal	matt
C16590_DAISY-4X1-SHD	Shade	PC-ABS	black	gloss
C16784_DAISY-4X1-SHD-WHT	Shade	PC	white	gloss
C17422_DAISY-4X1-SHD2-MATT	Shade	PC	black	matt
C17423_DAISY-4X1-SHD2-WHT-MATT	Shade	PC	white	matt
C17528_DAISY-4X1-SHD-MET	Shade	PC	metal	gloss

ORDERING INFORMATION:

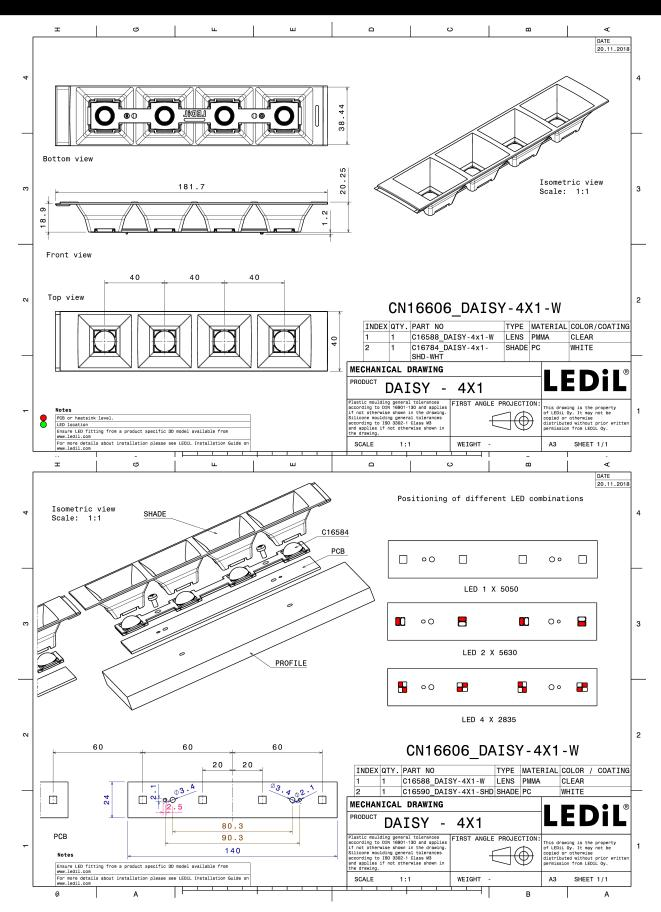
Quantities for one set:

Linear lens 1
Shade 1

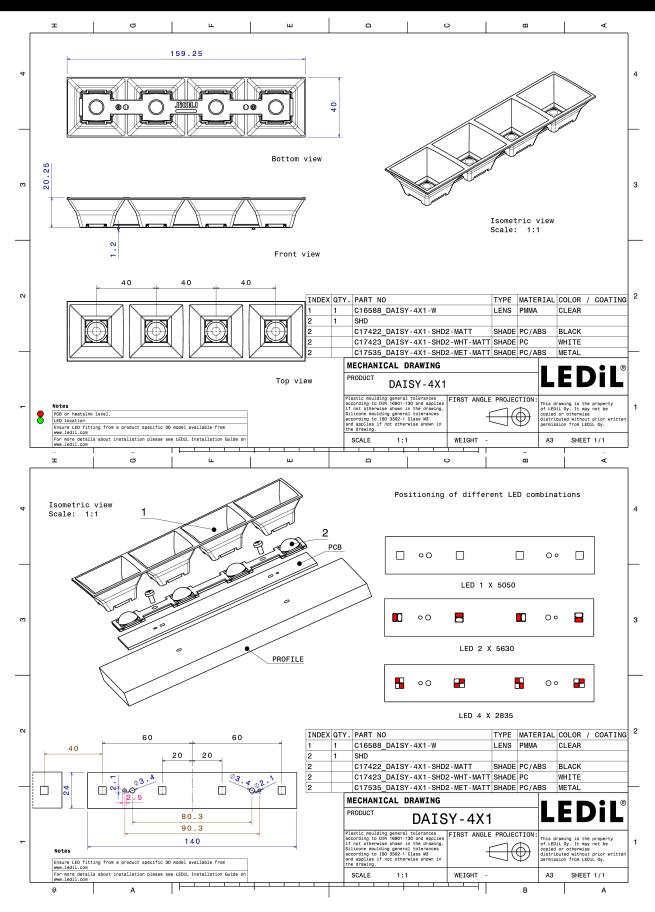


Component		Qty in box	MOQ	MPQ	Box weight (kg)
C16588_DAISY-4X1-W » Box size: 480 x 280 x 300 mm	Linear lens	504	336	21	6.3
C16784_DAISY-4X1-SHD-WHT » Box size: 480 x 280 x 300 mm	Shade	168	336	42	8.6
C17535_DAISY-4X1-SHD2-MET-MATT » Box size: 480 x 280 x 300 mm	Shade	168	336	42	4.1
C17422_DAISY-4X1-SHD2-MATT » Box size: 480 x 280 x 300 mm	Shade	168	336	42	8.2
C17423_DAISY-4X1-SHD2-WHT-MATT » Box size: 480 x 280 x 300 mm	Shade	168	336	42	4.4
C16590_DAISY-4X1-SHD » Box size: 480 x 280 x 300 mm	Shade	168	336	42	4.3
C17528_DAISY-4X1-SHD-MET » Box size: 480 x 280 x 300 mm	Shade	168	336	42	4.7

PRODUCT DATASHEET DAISY-4X1-W








See also our general installation guide: www.ledil.com/installation_guide

LED LIGHT ENGINE DAISY 16 LEDs 156mm x 20mm

FWHM / FWTM 63.0° / 78.0° Efficiency 93 % Peak intensity 1 cd/lm LEDs/each optic Light colour White Required components:

C17535_DAISY-4X1-SHD2-MET-MATT

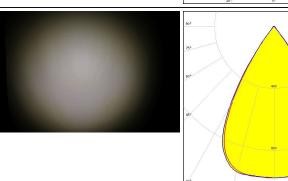


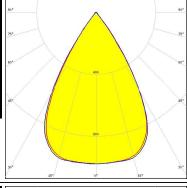
AUDAX

LED LIGHT ENGINE DAISY 16 LEDs 156mm x 20mm

FWHM / FWTM 63.0° / 78.0° Efficiency 94 % Peak intensity 1 cd/lm LEDs/each optic 4 White Light colour Required components:

C17528_DAISY-4X1-SHD-MET





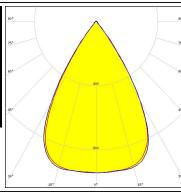
AUDAX

LED LIGHT ENGINE DAISY 16 LEDs 156mm x 20mm

 $\mathsf{FWHM}\,/\,\mathsf{FWTM}$ 64.0° / 78.0° Efficiency 94 % Peak intensity 0.9 cd/lm LEDs/each optic 4 Light colour White Required components:

C17423_DAISY-4X1-SHD2-WHT-MATT






AUDAX ELECTRONICS

LED LIGHT ENGINE DAISY 16 LEDs 156mm x 20mm

FWHM / FWTM 63.0° / 77.5° Efficiency 88 % Peak intensity 0.9 cd/lm LEDs/each optic 4 White Light colour Required components:

C17422_DAISY-4X1-SHD2-MATT

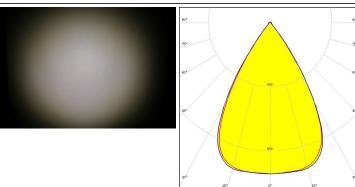


AUDAX ELECTRONICS

LED LIGHT ENGINE DAISY 16 LEDs 156mm x 20mm

FWHM / FWTM 64.0° / 78.0°
Efficiency 94 %
Peak intensity 0.9 cd/lm
LEDs/each optic 4
Light colour White
Required components:

C16784_DAISY-4X1-SHD-WHT

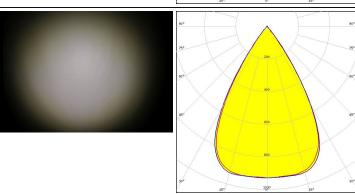


AUDAX III

LED LIGHT ENGINE DAISY 16 LEDs 156mm x 20mm

FWHM / FWTM 63.0° / 77.0°
Efficiency 88 %
Peak intensity 0.9 cd/lm
LEDs/each optic 4
Light colour White
Required components:

C16590_DAISY-4X1-SHD



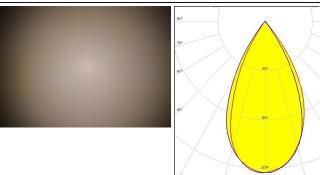
Your solution

LED LinLED 156x28mm 2x200lm 827-865 2x2C 12V Opt G1

FWHM / FWTM 54.0° / 74.0° Efficiency 90 % Peak intensity 1.2 cd/lm LEDs/each optic 2

Light colour Tunable White

Required components: C16590_DAISY-4X1-SHD



Your solutions

LED LinLED 156x28mm 2x400lm 827-865 2x2C 12V Opt G1

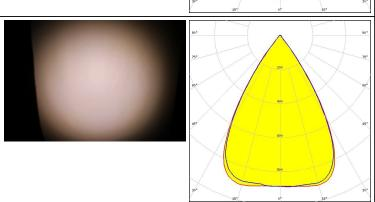
FWHM / FWTM 65.0 + 64.5° / 80.0 + 78.5°

Efficiency 93 %
Peak intensity 0.9 cd/lm
LEDs/each optic 4

Light colour Tunable White

Required components:

C17535_DAISY-4X1-SHD2-MET-MATT





Your solution:

LED LinLED 156x28mm 2x400lm 827-865 2x2C 12V Opt G1

FWHM / FWTM 64.5° / $79.0 + 78.5^{\circ}$

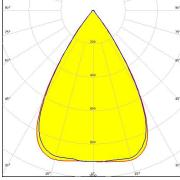
Efficiency 93 %
Peak intensity 0.9 cd/lm
LEDs/each optic 4

Light colour Tunable White

Required components:

C17528_DAISY-4X1-SHD-MET





MST

Your solutions

LED LinLED 156x28mm 2x400lm 827-865 2x2C 12V Opt G1

FWHM / FWTM 65.0 + 64.5° / 80.0 + 78.5°

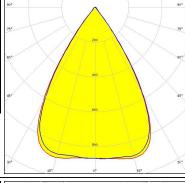
Efficiency 94 %
Peak intensity 0.9 cd/lm
LEDs/each optic 4

Light colour Tunable White

Required components:

C17423_DAISY-4X1-SHD2-WHT-MATT





MST

Your solution

LED LinLED 156x28mm 2x400lm 827-865 2x2C 12V Opt G1

FWHM / FWTM 65.0 + 64.5° / 79.0 + 78.0°

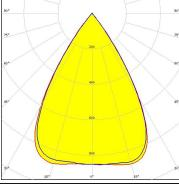
Efficiency 88 %
Peak intensity 0.9 cd/lm
LEDs/each optic 4

Light colour Tunable White

Required components:

C17422_DAISY-4X1-SHD2-MATT





MST

Your solutions

LED LinLED 156x28mm 2x400lm 827-865 2x2C 12V Opt G1

FWHM / FWTM 65.0 + 64.5° / 80.0 + 78.5°

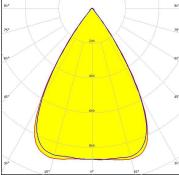
Efficiency 94 %
Peak intensity 0.9 cd/lm
LEDs/each optic 4

Light colour Tunable White

Required components:

C16784_DAISY-4X1-SHD-WHT







LinLED 156x28mm 2x400lm 827-865 2x2C 12V Opt G1

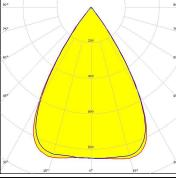
 $\mathsf{FWHM}\,/\,\mathsf{FWTM}$ $65.0 + 64.5^{\circ} / 79.0 + 78.0^{\circ}$

Efficiency 88 % Peak intensity 0.9 cd/lm LEDs/each optic

Light colour Tunable White

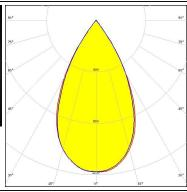
Required components: C16590_DAISY-4X1-SHD





LED LinLED 156x28mm 400lm 8x0 2C 12V Opt G1

FWHM / FWTM 56.0° / 75.0° Efficiency 90 % Peak intensity 1.2 cd/lm LEDs/each optic 2 White Light colour Required components: C16590_DAISY-4X1-SHD



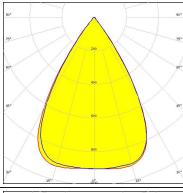
LED LinLED 156x28mm 800lm 8x0 2C 12V Opt G1

 $\mathsf{FWHM}\,/\,\mathsf{FWTM}$ $64.5 + 64.0^{\circ} / 79.0 + 78.5^{\circ}$

Efficiency 92 % Peak intensity 0.9 cd/lm LEDs/each optic 4 Light colour White Required components:

C17537_DAISY-28X1-SHD-MET-MATT





Your solutions

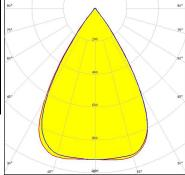
LinLED 156x28mm 800lm 8x0 2C 12V Opt G1

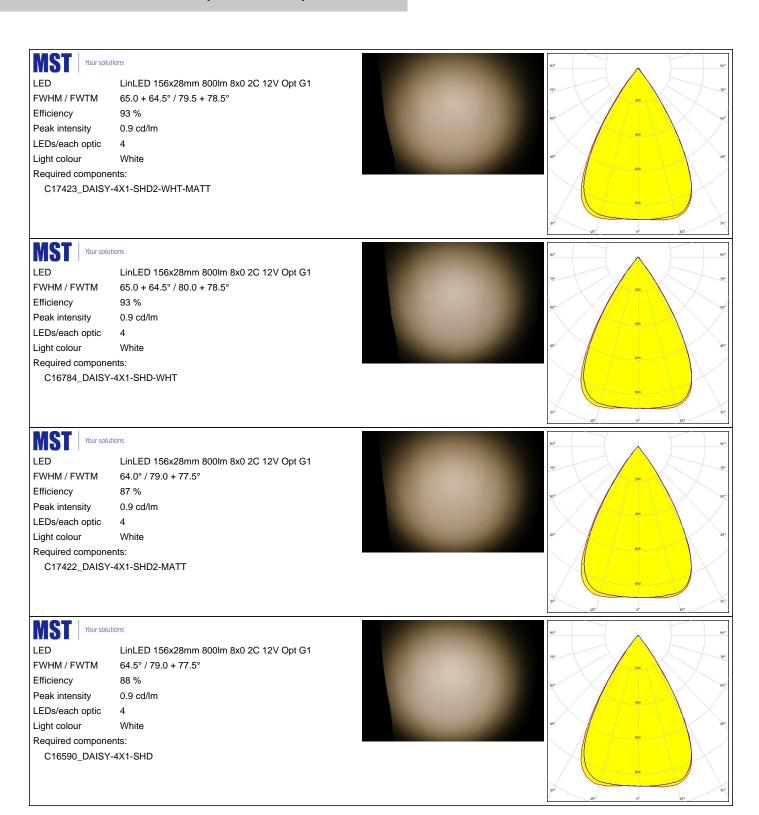
FWHM / FWTM 64.0 + 63.5° / 79.0 + 77.5°

Efficiency 93 % Peak intensity 0.9 cd/lm LEDs/each optic 4 White Light colour Required components:


C17528_DAISY-4X1-SHD-MET








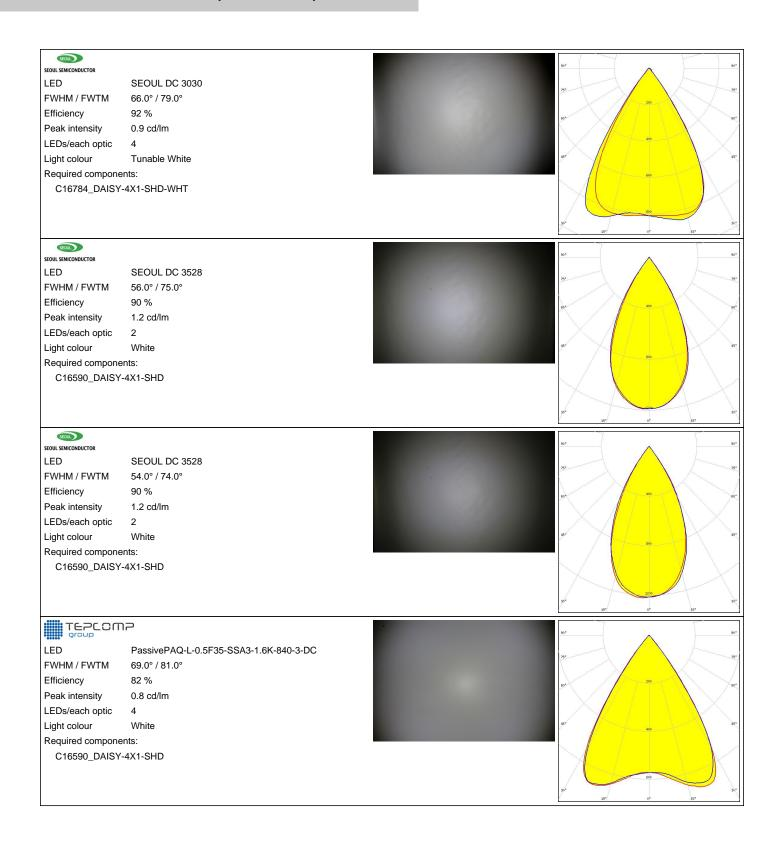




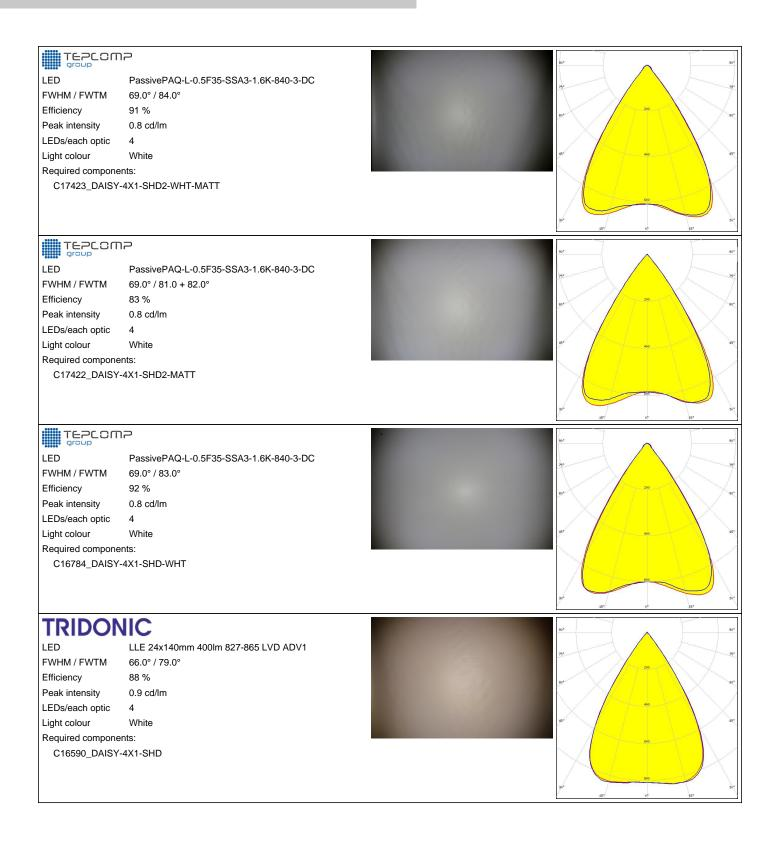












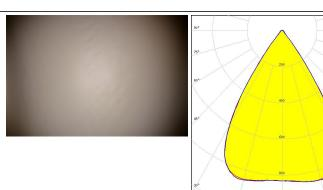


TRIDONIC

LED LLE 24x140mm 400lm 827-865 LVD ADV1

FWHM / FWTM 66.0° / 80.0°
Efficiency 94 %
Peak intensity 0.9 cd/lm
LEDs/each optic 4
Light colour White
Required components:

C16784_DAISY-4X1-SHD-WHT



TRIDONIC

LED LLE 24x140mm 400lm 8x0 LVD ADV1

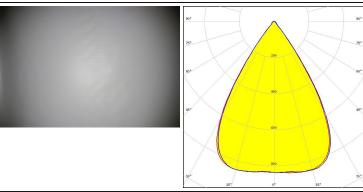
FWHM / FWTM 66.0° / 79.0°
Efficiency 88 %
Peak intensity 0.8 cd/lm
LEDs/each optic 4
Light colour White
Required components:
C16590_DAISY-4X1-SHD

TRIDONIC

LED LLE 24x140mm 400lm 8x0 LVD ADV1

FWHM / FWTM 66.0° / 80.0°
Efficiency 94 %
Peak intensity 0.9 cd/lm
LEDs/each optic 4
Light colour White
Required components:

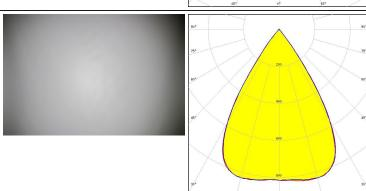
C16784_DAISY-4X1-SHD-WHT



TRIDONIC

LED LLE 24x280mm 750lm 8x0 LVD ADV1

FWHM / FWTM 66.0° / 79.0°
Efficiency 88 %
Peak intensity 0.9 cd/lm
LEDs/each optic 4
Light colour White
Required components:
C16590_DAISY-4X1-SHD



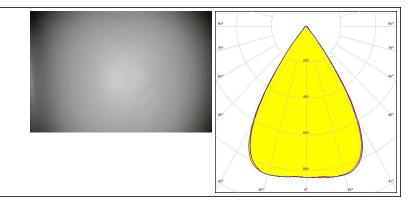


TRIDONIC

LED LLE 24x280mm 750lm 8x0 LVD ADV1

FWHM / FWTM 66.0° / 80.0°
Efficiency 94 %
Peak intensity 0.9 cd/lm
LEDs/each optic 4
Light colour White
Required components:

C16784_DAISY-4X1-SHD-WHT





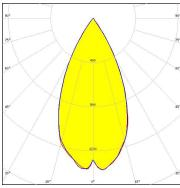
PHOTOMETRIC DATA (SIMULATED):

CREE \$

J Series 2835 $\mathsf{FWHM}\,/\,\mathsf{FWTM}$ 50.0° / 72.0° Efficiency 88 % Peak intensity 1.4 cd/lm LEDs/each optic Light colour White

Required components:

C17422_DAISY-4X1-SHD2-MATT

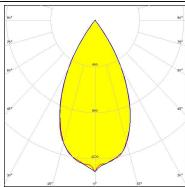


CREE &

LED J Series 5050 Round LES

FWHM / FWTM 52.0° / 74.0° Efficiency 89 % Peak intensity 1.3 cd/lm LEDs/each optic 1 White Light colour Required components:

C17422_DAISY-4X1-SHD2-MATT

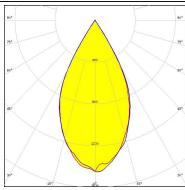


LUMILEDS

LED LUXEON 5050 Round LES

 $\mathsf{FWHM}\,/\,\mathsf{FWTM}$ 54.0° / 69.0° Efficiency 92 % Peak intensity 1.5 cd/lm LEDs/each optic 1 Light colour White

Required components: C16590_DAISY-4X1-SHD



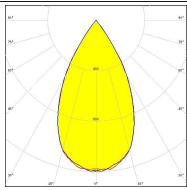
WNICHIA

LED NF2W757G-MT (Tunable White)

FWHM / FWTM 56.0° / 76.0° Efficiency 91 % Peak intensity 1.2 cd/lm LEDs/each optic

Tunable White Light colour

Required components: C16590_DAISY-4X1-SHD





PHOTOMETRIC DATA (SIMULATED):

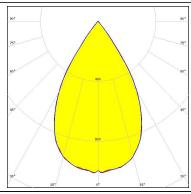
WNICHIA

LED NF2W757G-MT (Tunable White)

FWHM / FWTM 62.0° / 78.0° Efficiency 90 % Peak intensity 1 cd/lm LEDs/each optic

Light colour Tunable White

Required components: C16590_DAISY-4X1-SHD

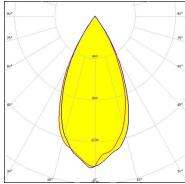


WNICHIA

LED NF2x757G FWHM / FWTM 50.0° / 72.0° Efficiency 92 % Peak intensity 1.5 cd/lm

LEDs/each optic 1 White Light colour

Required components: C16590_DAISY-4X1-SHD

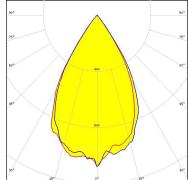


WNICHIA

LED NF2x757G FWHM / FWTM 60.0° / 77.0° Efficiency 90 %

Peak intensity 1.1 cd/lm LEDs/each optic 4

Light colour White Required components: C16590_DAISY-4X1-SHD

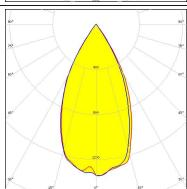


OSRAM

LED Duris S8 FWHM / FWTM 52.0° / 73.0°

Efficiency 91 % Peak intensity 1.4 cd/lm LEDs/each optic 1 White Light colour

Required components: C16590_DAISY-4X1-SHD





PHOTOMETRIC DATA (SIMULATED):



 LED
 Duris S8

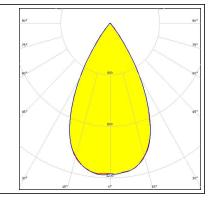
 FWHM / FWTM
 56.0° / 76.0°

 Efficiency
 92 %

 Peak intensity
 1.2 cd/lm

LEDs/each optic 1
Light colour White

Required components: C16784_DAISY-4X1-SHD-WHT







GENERAL INFORMATION:

NOTE: The typical beam angle will be changed by different color, chip size and chip position tolerance. The typical total beam angle is the full angle measured where the luminous intensity is half of the peak value.

MATERIALS:

As part of our continuous research and improvement processes, and to ensure the best possible quality and availability of our products, LEDiL reserves the right to change material grades without notice.

PRODUCT DATA USER AGREEMENT AND DISCLAIMER:

The measured data in the provided downloadable LEDiL Product Datasheets and Mechanical 2D-Drawings is rounded and provided as reference for planning. LEDiL Oy's optical specifications have been verified by conducting performance testing of the products in accordance with the company's quality system. The reported data are averaged results of multiple measurements with typical variation. LEDiL Oy reserves the right to without prior notification make changes and improvements to its products.

LEDiL Oy assumes neither warranty, nor guarantee nor any other liability of any kind for the contents and correctness of the provided data. The provided data has been generated with highest diligence but the provided data may in reality not represent the complete possible variation range of all intrinsic parameters. Therefore, in certain cases a deviation from the provided data could occur.

LEDiL Oy reserves the right to undertake technical changes of its products without further notification which could lead to changes in the provided data. LEDiL Oy assumes no liability of any kind for the possible deviation from any provided data or any other damage resulting from the usage of the provided data.

The user agrees to this disclaimer and user agreement with the download or usage of the provided files.

LEDIL Oy

Joensuunkatu 13 FI-24240 SALO Finland

LEDiL Inc.

228 West Page Street Suite D Sycamore IL 60178 USA

Ledil Optics Technology (Shenzhen) Co., Ltd.

405 , Block B Casic Motor Building Shenzhen 518057 P.R.CHINA

Local sales and technical support

www.ledil.com/ where_to_buy

Shipping locations

Salo, Finland Hong Kong, China

Distribution Partners

www.ledil.com/ where_to_buy