Mounting Option
.128 (3.25) Dia. Mounting Holes

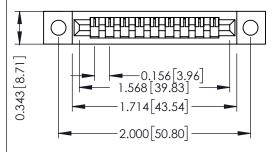
Contact Detail

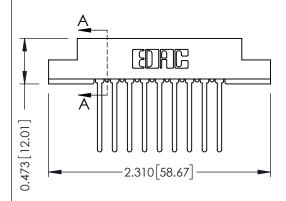
Wire Wrap .046x.013(1.17x0.33) - Tail LG=.708(17.98) .156 [3.96] Contact Spacing x .200 [5.08] Row Spacing

THIS IS A C.A.D. GENERATED DRAWING DO NOT MAKE MANUAL REVISIONS TO MASTER.



ISSUE NUMBER
ORIGINAL

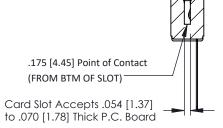




See Accompanying Pages for:

- Contact Bend Details
- Mounting Options

SECTION A-A



307 / 357 Card Edge Connector				
G				
Part Number: 307-009-445-102				
	EDAC INC THESE DRAWINGS AND SPECIFICATIONS			
	TORONTO, ONTARIO	ARE THE PROPERTY OF EDAC INC.,AND SHALL NOT BE REPRODUCED,OR COPIED	Г	
	CANADA	OR USED AS THE BASIS FOR THE MANUFACTURE OR SALE OF APPARATUS		

WITHOUT WRITTEN PERMISSION.

YOUR CONNECTION TO QUALITY & SERVICE

	ACAD REFERENCE NO.	307 ENG MASTER
	DRAWN: J.LEE	DATE: AUG. 11/09
CHECKED:		DATE:
	SCALE: NTS	SHEET 1 OF 3
	DRAWING NUMBER	ISSUE
	307 Assembly	1



