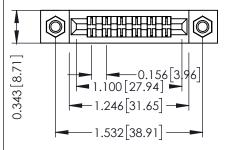
Mounting Option
M3-0.5 Metric Threaded Inserts

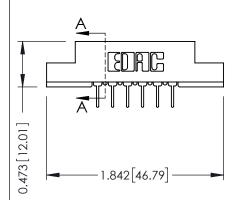
Contact Detail

PC Tail .023x.013(0.58x0.33) - Tail LG=.213(5.41) .156 [3.96] Contact Spacing x .200 [5.08] Row Spacing THIS IS A C.A.D. GENERATED DRAWING DO NOT MAKE MANUAL REVISIONS TO MAS A D

1220F MOMBER

ORIGINAL





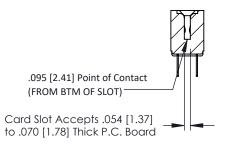
See Accompanying Pages for:

- Contact Bend Details
- Mounting Options

SECTION A-A

307 ENG MASTER
DATE: AUG. 11/09

SHEET 1 OF 3



307 / 357 Card Edge Connector Part Number: 307-012-424-207		ACAD REFERENCE NO.	
		DRAWN:	J.LEE
		CHECKED:	
COOO EDAC INC	ADE THE DROBERTY OF ERAO ING AND	SCALE:	NTS
TORONTO, ON	SHALL NOT BE REPRODUCED, OR COPIED	DRAWING	NUMBER
CANADA OUR CONNECTION TO QUALITY & SERVIO	MANUFACTURE OR SALE OF APPARATUS	3	07 Assembly



