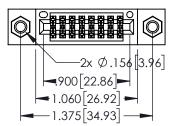
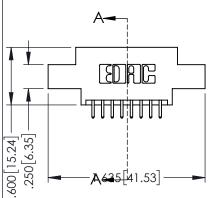
<u>Contact Dimensions:</u>
521-P.C. Tail .025 Sq.(0.64 Sq.) - Tail LG=.150(3.81)
.100 (2.54) Contact Spacing x .200 (5.08) Row Spacing



.330[8.38] CARD SLOT .160[4.06] POINT OF CONTACT

[3.81]





345/395 SERIES CARD EDGE CONNECTOR PART NUMBER: 345-016-521-807

YOUR CONNECTION TO QUALITY & SERVICE

| ACAD REFERENCE NO. 345-ENG-MASTER | | |
|-----------------------------------|-----------------|-----------|
| DRAWN: R.STA.MONICA | DATE: MA | Y.16/2017 |
| CHECKED: | DATE: | |
| SCALE: 1:1 | SHEET 1 | OF 2 |
| DRAWING NUMBER | | ISSUE |
| 345-ENG-MASTER | | 1 |

SECTION A-A

INSULATOR MATERIAL: THERMOPLASTIC PBT BLACK, UL 94V-0 CONTACT MATERIAL; COPPER TIN ALLOY

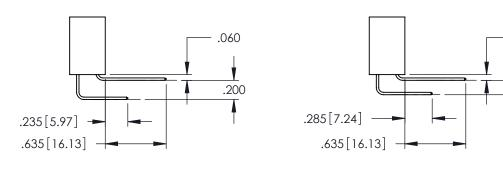
CONTACT PLATING: GOLD ON THE MATING AREA, TIN PLATING ON THE CONTACT TAILS, NICKEL UNDERPLATE

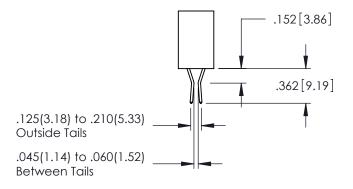




Contact Code 555

Contact Code 556





Contact Code 558

Contact Code 559

Contact Code 560

INSULATOR MATERIAL: THERMOPLASTIC POLYESTER, UL 94V-0

DAP MATERIAL AVAILABLE UPON REQUEST

CONTACT MATERIAL; COPPER ALLOY CONTACT PLATING: GOLD ON THE MATING AREA, TIN PLATING ON THE CONTACT TAILS, NICKEL UNDERPLATE

345/395 SERIES CARD EDGE CONNECTOR CONTACT CODE 555,556,558,559,560 DIMENSIONS

.060

.150

YOUR CONNECTION TO QUALITY & SERVICE

| | ACAD REFERENCE NO | . 345-ENG-MASTER |
|---|---------------------|------------------|
| | DRAWN: R.STA.MONICA | DATE:MAY.16/2017 |
| | CHECKED: | DATE: |
| | SCALE: 1:1 | SHEET 2 OF 2 |
| D | DRAWING NUMBER | ISSUE |

345-ENG-MASTER