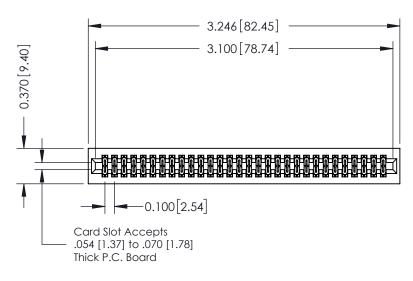
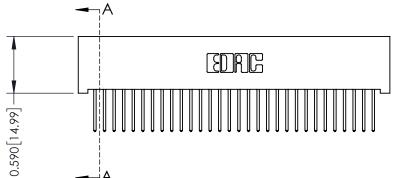
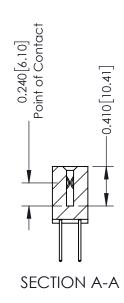
Mounting Option 01-No Mounting Lugs **Contact Detail**

523-P.C. Tail .025 Sq.(0.64 Sq.) - Tail LG=.400(10.16) .100 [2.54] Contact Spacing x .200 [5.08] Row Spacing







See Accompanying Pages for:

- **Contact Bend Details**
- **Mounting Options**

342 / 392 Card Edge Connector Part Number: 392-060-523-201

YOUR CONNECTION TO QUALITY & SERVICE

| | ACAD REFERENCE NO | . 342 ENG MASTER | | |
|---|-------------------|------------------|--|--|
| | DRAWN: J.LEE | DATE: OCT. 06/09 | | |
| | CHECKED: | DATE: | | |
|) | SCALE: NTS | SHEET 1 OF 3 | | |
|) | DRAWING NUMBER | ISSUE | | |

342 Assembly

THIS IS A C.A.D. GENERATED DRAWING DO NOT MAKE MANUAL REVISIONS TO MASTER. ISSUE NUMBER

ORIGINAL

1



| 342 / 392 Series Card Edge | ACAD REFERENCE NO. 342 ENG MASTER | | | | |
|----------------------------|---|----------|-------------|------------------|--------|
| Contact Bend Detail | | | J.LEE | DATE: OCT. 06/09 | |
| Contact bend betall | | CHECKED: | | DATE: | |
| | THESE DRAWINGS AND SPECIFICATIONS ARE THE PROPERTY OF EDAC INC.,AND SHALL NOT BE REPRODUCED,OR COPIED OR USED AS THE BASIS FOR THE MANUFACTURE OR SALE OF APPARATUS WITHOUT WRITTEN PERMISSION. | SCALE: | NTS | SHEET : | 2 OF 3 |
| | | DRAWING | NUMBER | | ISSUE |
| | | 3 | 42 Assembly | | 1 |

THIS IS A C.A.D. GENERATED DRAWING DO NOT MAKE MANUAL REVISIONS TO MASTER



ISSUE NUMBER

ORIGINAL

1



| 342 / 392 Card Edge Conne | ACAD REFERENCE NO. 342 ENG MASTER | | | |
|--|---|----------------|-------------------------|--------|
| Mounting Options | | DRAWN: J.LEE | DATE: OCT. 06/09 | |
| Moorning Ophons | CHECKED: | DATE: | | |
| EDAC INC TORONTO, ONTARIO CANADA OUR CONNECTION TO QUALITY & SERVICE | THESE DRAWINGS AND SPECIFICATIONS ARE THE PROPERTY OF EDAC INC.,AND SHALL NOT BE REPRODUCED,OR COPIED OR USED AS THE BASIS FOR THE MANUFACTURE OR SALE OF APPARATUS WITHOUT WRITTEN PERMISSION. | SCALE: NTS | SHEET : | 3 OF 3 |
| | | DRAWING NUMBER | • | ISSUE |
| | | 342 Assembly | | 1 |