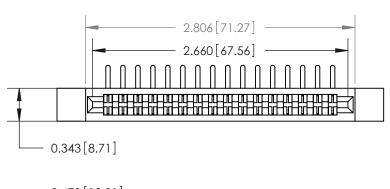
Mounting Option

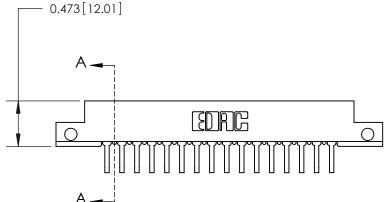
.128 (3.25) Dia. Side Mounting Holes

Contact Detail

90 Degree Bend (Code 522 and 540 Contacts)

.156 [3.96] Contact Spacing x .200 [5.08] Row Spacing





THIS IS A C.A.D. GENERATED DRAWING DO NOT MAKE MANUAL REVISIONS TO MASTER



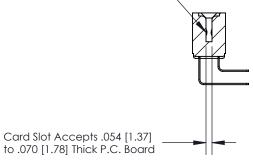
ORICINIAL

SECTION A-A

807 ENG MASTER

DATE: AUG. 11/09

.095 [2.41] Point of Contact (Measured from bottom of Card Slot)



807/857 Series High Temp Card Edge Connector Part Number: 857-032-458-212

YOUR CONNECTION TO QUALITY & SERVICE

EDAC INC TORONTO, ONTARIO CANADA THESE DRAWINGS AND SPECIFICATIONS ARE THE PROPERTY OF EDAC INC.,AND SHALL NOT BE REPRODUCED,OR COPIE OR USED AS THE BASIS FOR THE MANUFACTURE OR SALE OF APPARATUS WITHOUT WRITTEN PERMISSION.

CHECKED:

SCALE: NTS

DRAWING NUMBER

807 Assembly

DATE:

SHEET 1 OF 2

J.LEE

See Accompanying Page for:

Contact Bend Details

