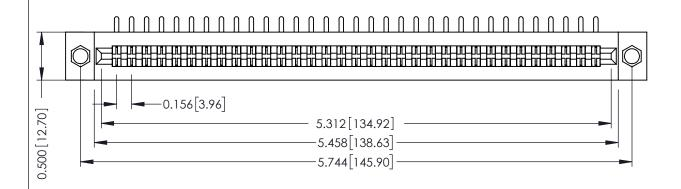
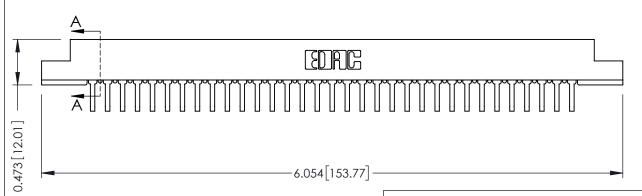
Mounting Option .156 (3.96) Dia. Mounting Holes **Contact Detail**

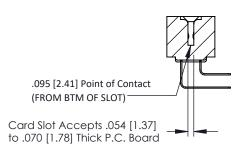
90 Degree Bend (Code 422 and 440 Contacts)

.156 [3.96] Contact Spacing x .200 [5.08] Row Spacing





SECTION A-A



See Accompanying Pages for:

- **Contact Bend Details**
- **Mounting Options**

307 / 357 Card Edge Connector Part Number: 307-066-458-204

YOUR CONNECTION TO QUALITY & SERVICE

307 ENG MASTER J.LEE DATE: AUG. 11/09 NTS SHEET 1 OF 3

307 Assembly



