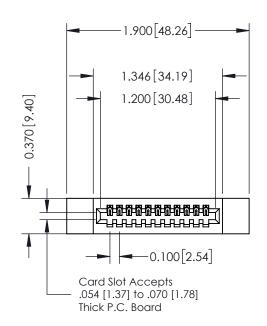
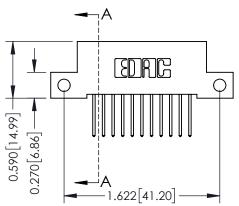
## **Mounting Option**

12-.128 (3.25) Dia. Side Mounting Holes





## **See Accompanying Pages for:**

- Contact Bend Details
- Mounting Options

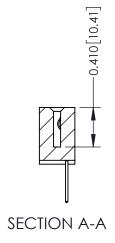
## **Contact Detail**

523-P.C. Tail .025 Sq.(0.64 Sq.) - Tail LG=.400(10.16) .100 [2.54] Contact Spacing x .200 [5.08] Row Spacing THIS IS A C.A.D. GENERATED DRAWING



ISSUE NUMBER

ORIGINAL



| 342 / 392 Card Edge Connector<br>Part Number: 342-011-523-112         |   | ACAD REFERENCE NO. 342 ENG MASTER |             |         |           |  |
|---|---|-----------------------------------|-------------|---------|-----------|--|
|   |   | DRAWN:                            | J.LEE       | DATE: O | CT. 06/09 |  |
|   |   | CHECKED:                          |             | DATE:   |           |  |
| EDAC INC TORONTO, ONTARIO CANADA YOUR CONNECTION TO QUALITY & SERVICE | THESE DRAWINGS AND SPECIFICATIONS ARE THE PROPERTY OF EDAC INC.,AND SHALL NOT BE REPRODUCED,OR COPIED OR USED AS THE BASIS FOR THE MANUFACTURE OR SALE OF APPARATUS WITHOUT WRITTEN PERMISSION. | SCALE:                            | NTS         | SHEET   | 1 OF 3    |  |
|   |   | DRAWING                           | NUMBER      |         | ISSUE     |  |
|   |   | 3                                 | 42 Assembly |         | 1         |  |

THIS IS A C.A.D. GENERATED DRAWING DO NOT MAKE MANUAL REVISIONS TO MASTER. ISSUE NUMBER

ORIGINAL

1



| 342 / 392 Series Card Edge Connector<br>Contact Bend Detail |   | ACAD REFERENCE NO. 342 ENG MASTER |             |                  |        |  |
|---|---|-----------------------------------|-------------|------------------|--------|--|
|   |   | DRAWN:                            | J.LEE       | DATE: OCT. 06/09 |        |  |
|   |   | CHECKED:                          |             | DATE:            |        |  |
| TORONTO, ONTARIO  | THESE DRAWINGS AND SPECIFICATIONS ARE THE PROPERTY OF EDAC INC.,AND SHALL NOT BE REPRODUCED,OR COPIED OR USED AS THE BASIS FOR THE MANUFACTURE OR SALE OF APPARATUS WITHOUT WRITTEN PERMISSION. | SCALE:                            | NTS         | SHEET :          | 2 OF 3 |  |
|   |   | DRAWING                           | NUMBER      |                  | ISSUE  |  |
| YOUR CONNECTION TO QUALITY & SERVICE                        |   | 3                                 | 42 Assembly |                  | 1      |  |

THIS IS A C.A.D. GENERATED DRAWING DO NOT MAKE MANUAL REVISIONS TO MASTER



ISSUE NUMBER

ORIGINAL

1



| 342 / 392 Card Edge Connector<br>Mounting Options |   | ACAD REFERENCE NO. 342 ENG MASTER |                         |        |  |  |
|---|---|-----------------------------------|-------------------------|--------|--|--|
|   |   | DRAWN: J.LEE                      | DATE: <b>OCT. 06/09</b> |        |  |  |
|   |   | CHECKED:                          | DATE:                   |        |  |  |
| TORONTO, ONTARIO                                  | THESE DRAWINGS AND SPECIFICATIONS ARE THE PROPERTY OF EDAC INCAND SHALL NOT BE REPRODUCED,OR COPIED OR USED AS THE BASIS FOR THE MANUFACTURE OR SALE OF APPARATUS WITHOUT WRITTEN PERMISSION. | SCALE: NTS                        | SHEET :                 | 3 OF 3 |  |  |
|   |   | DRAWING NUMBER                    | •                       | ISSUE  |  |  |
| YOUR CONNECTION TO QUALITY & SERVICE              |   | 342 Assembly                      |                         | 1      |  |  |