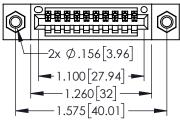
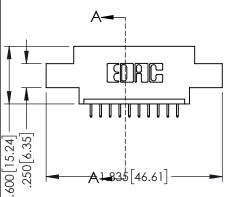
<u>Contact Dimensions:</u>
525-P.C. Tail .018 Sq.(0.46 Sq.) - Tail LG=.150(3.81)
.100 (2.54) Contact Spacing x .200 (5.08) Row Spacing

..330[8.38] CARD SLOT .160[4.06] POINT OF CONTACT

1





345/395 SERIES CARD EDGE CONNECTOR PART NUMBER: 345-010-525-607

YOUR CONNECTION TO QUALITY & SERVICE

_			· ·					
	SCALE:	1:1	SHEET '	1 OF 2				
)	DRAWING	NUMBER		ISSUE				
	345	ENG-MASTER		1				

DRAWN: R.STA.MONICA

SECTION A-A

DATE:

345-ENG-MASTER

DATE:MAY.16/2017

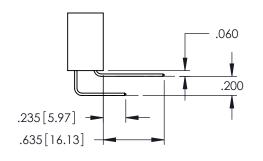
INSULATOR MATERIAL: THERMOPLASTIC PBT BLACK, UL 94V-0 CONTACT MATERIAL; COPPER TIN ALLOY

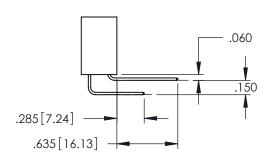
CONTACT PLATING: GOLD ON THE MATING AREA, TIN PLATING ON THE CONTACT TAILS, NICKEL UNDERPLATE

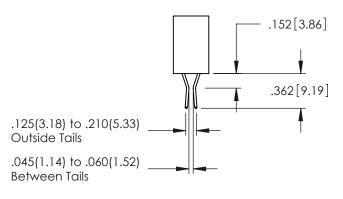
100		L		ال		
	1		−2x Ø.156[3.96]			
			→ 1.100[27.94] →	ı		
		-	- 1.260[32] - -	-		
	-		— 1.575 [40.01] —	_		



.107 [2.72] .082[2.08] .157 [4] .232 [5.89] .125(3.18) to .210(5.33) .125(3.18) to .210(5.33) Outside Tails Outside Tails .045(1.14) to .060(1.52) .045(1.14) to .060(1.52) Between Tails Between Tails **Contact Code 555 Contact Code 556**







Contact Code 558

Contact Code 559

Contact Code 560

INSULATOR MATERIAL: THERMOPLASTIC POLYESTER, UL 94V-0 DAP MATERIAL AVAILABLE UPON REQUEST

CONTACT MATERIAL; COPPER ALLOY CONTACT PLATING: GOLD ON THE MATING AREA, TIN PLATING ON THE CONTACT TAILS, NICKEL UNDERPLATE

345/395 SERIES CARD EDGE CONNECTOR CONTACT CODE 555,556,558,559,560 DIMENSIONS

YOUR CONNECTION TO QUALITY & SERVICE

	ACAD REFERENCE NO. 345-ENG-MASTER						
	DRAWN: R.STA.MONICA	DATE:MAY.16/2017					
	CHECKED:	DATE:					
D	SCALE: 1:1	SHEET 2 OF 2					
	DRAWING NUMBER	ISSUE					

345-ENG-MASTER