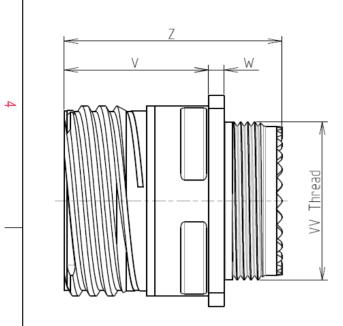
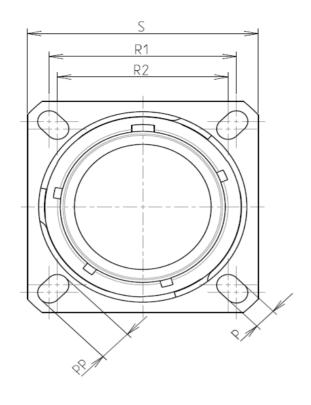
_					
_	<u>دی</u>	11	111	0	0







Keying Shown as example

CHARACTERISTICS

BASIC SERIES:

SHELL SIZE : 15

PLATING : F = Nickel

Н

SHELL TYPE : Square Flange Receptacle

CONTACT TYPE : Standard Crimp Contact

ယ


-Standard : Based on MIL-DTL-38999 Series III

	-Shell Material	: Aluminium			
N	-Shell Plating	: Nickel			
	-Insulator	: Thermoplastic			
	-Contacts	: Copper Alloy			
	-Seals & Grommet	: Silicon Elastomer			
	-Contact Plating	: Gold over copper Alloy 0.8µm minimum			
	-Durability	: 500 Mating cycles			
	-Delivered without Souriau contacts				
	-Temperature Range	: -65°C to +200°C			
	-Salt Spray	: 48 hours			
	-Mass	: 20.74 g ± 10%			

8D 0

G

Dim	Nominal	
Р	3.25±0.2	
PP	4.39±0.2	
R1	24.61	
R2	23.01	
S	31±0.3	
V	20.83+0/-1.25	
W	2.1/2.5	
Z	31.5 Max	
VV THREAD	M22x1-6g	



0		Φ		A	1
					4
LAY	OUT SHOWN AS EXA	AMPLE			3
SOURIAU shall not be liable for any non-conformity or damage due to a use of the Products which does not comply with the Specifications issued by either of the Parties or by a third party (professional recommendation, technical notice.)					2
PN: 8D015F97SNL					
First Release	n - by			MOD N°	
Date: CUSTOMER DRAWING Aluminium Receptacle 8D series					
$\exists \bigoplus$	General linear Tolerances: ±		NPRDS / PROJEC 859		1
WWW.SOURIAU.COM This document is the property of SOURIAU it must not be reproduced or communicated without permission					
SOURIAU DRG N° SHEET 8D015F97SNL-C 1/2					
С		B		A	J

		G	н г	m		0
		Contact Layout				Panel Cutou
4		$X \begin{pmatrix} \Theta_{J} \\ \Theta_{H} \\ \Theta_{H} \\ \Theta_{H} \\ \Theta_{H} \\ \bullet \\ \Theta_{H} \\ \bullet \\ \bullet \\ \Theta_{H} \\ \bullet \\ $			1	SQUARE FLANGE RECEPTACLE (TYPE 0) REAR MOUNTING
	B +.178 (4.52) C +.230 (5.84) D +.178 (4.52) E +.065 (1.65) F 089 (2.26)	Y-axis (mm) position ID X-axis (mm) Y-axis (mm) +234 (5.94) G 207 (5.26) 095 (2.41) +178 (4.52) H 234 (5.94) +.065 (1.65) -023 (0.58) J 178 (4.52) +.178 (4.52) -178 (4.52) K 065 (1.65) +.234 (5.94) -234 (5.94) L 047 (1.19) +.081 (2.06) -235 (5.97) M +.047 (1.19) 081 (2.06)			<u>ح</u> -	
w		mber of Size Service Contact Supersedes ontacts contacts rating location 44 16 8 20 I C.G.L.M All others MS20052-97	_			Dim ØA ØAA R1 ØT
	-					SOURIAU shall not be liable for an
22						due to a use of the Products wh the Specifications issued by either or (professional recommendat Countr FR
						PN: 8D015F
					ISS DATE Designed By:	Date:
_ _					SCALE NA	General linear Tolerances:
					FORMAT	SOURIAU
	Н	G	F	E	A3 D	8D015F9

