

PKC.MO.8GL.NZ

SUMMARY

Wires

Low voltage

8



Image is for illustrative purpose only

Series	1P	Download
Termination type	Female print PCB	Request a quote
IP rating	50	PCB Eagle Pattern
AWG wire size	0.00 - 0.00	PCB Altium Pattern
Cable Ø	0.00 - 0.00 mm	PCB KiCad Pattern
Status	active	Catalog

TECHNICAL DETAILS

Mechanics

Ρ

Shell Style/Model	PK*: Fixed receptacle with two nuts (back panel mounting), straight print contacts
Keying	2 keys (alpha=80; Plug: male contacts; Receptacle: female contacts)
Housing Material	PSU (Polysulfone), gray
Variant	Z : without front nut
Weight	4.42 g
Performance	

Configuration	1P.M08 : 8 Low Voltage	
Insulator	L: PEEK (UL 94 / V-0/1.5)	
Rated Current	5 Amps	

Specifications

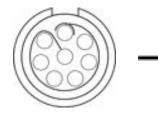
Contact Type: Print (straight) Contact Dia.: 0.7 mm (0.0275in) R (max): 6.5 mOhm Test voltage (kV rms) Contact-contact: 1.05 Air clerance min.: 0.6 mm Creepage distance min.: 0.6 mm

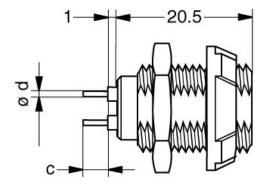
LEMO products and services are provided "as is". LEMO makes no warranties or representations with regard to LEMO product & services or use of them, express, implied or statutory, including for accuracy, completeness, or security. The user is fully responsible for his products and applications using LEMO components.

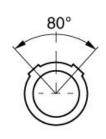
Others

Endurance (Shell): >2000 mating cycles F ret (min): 50 N F ret (max): 150 N Steam sterilization: > 100 times (with potting on rear connection)

DRAWINGS







Dimensions

	с	d
mm.	3-5	0.5-0.7
in.	0,12	0,02

RECOMMENDED BY LEMO

Tools

Cables

LEMO products and services are provided "as is". LEMO makes no warranties or representations with regard to LEMO product & services or use of them, express, implied or statutory, including for accuracy, completeness, or security. The user is fully responsible for his products and applications using LEMO components.