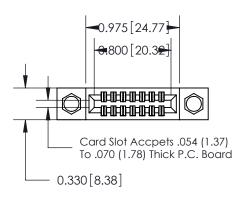
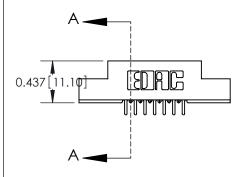
Mounting Option

04-.156 (3.96) Dia. Mounting Holes

Contact Detail

520-P.C. Tail .025x.013(0.64x0.33) - Tail LG.=.125(3.18) .100 [2.54] Contact Spacing x .140 [3.56] Row Spacing

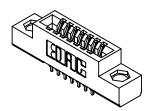


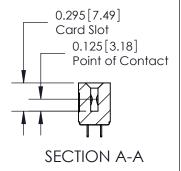


See Accompanying Pages for:

- **Contact Bend Details**
- **Mounting Options**
- **Features and Specifications**







341/391 Series Card Edge Connector
Part Number: 391-014-520-204



	NONE REFERENCE NO. STIENOMISIER				
	DRAWN: J.LEE	DATE: SEPT. 03/09			
	CHECKED:	DATE:			
	SCALE: NTS	SHEET 1 OF 3			
)	DRAWING NUMBER	ISSUE			

ACAD REFERENCE NO

341 Assembly

341 FNG MASTER

DRIGINAL

1

Bend Detail







Mounting Options



341/391 Series Card Edge C	ACAD REFERENCE NO. 341 ENG MASTER				
Bend Detail and Mounting	DRAWN: J.LEE	DATE: SEPT. 03/09			
bend belail and Moorning Ophons		CHECKED:	DATE:		
EDAC INC	TORONTO, ONTARIO CANADA CANADA ARE THE PROPERTY OF EDAC INC.,AND SHALL NOT BE REPRODUCED,OR COPIED OR USED AS THE BASIS FOR THE MANUFACTURE OR SALE OF APPARATUS	SCALE: NTS	SHEET 2	2 OF 3	
		DRAWING NUMBER		ISSUE	
		341 Assembly		1	

ISSUE NUME

ORIGINA

Features

- UL Recognized
- .100 (2.54) Contact Spacing x .140 (3.56) Row Spacing
- Accepts .062 (1.57) Nominal Thickness P.C. Board
- Low Profile Insulator Body .437 (12.01)
- Contact Termination Options include P.C. Tail, Wire Hole, and Extender Board Bends
- Single or Dual Row Configurations
- Variety of Mounting Options
- Accepts Between Contact and In-Contact Polarizing Keys

Specifications

- Insulator Material: Thermoplastic Polyester, UL 94V-0
- Contact Material: Copper, Nickel, Tin Alloy CA-725
- Contact Plating: Gold on the Mating Area, Tin on the Contact Tails, Nickel Underplate
- Current Rating: 3 Amperes Continuous
- Contact Resistance: 10 Milliohms Maximum
- Dielectric Withstanding Voltage: 1200 V AC rms at Sea Level Between Adjacent Contacts
- Insulation Resistance: 5000 Megohms Minimum
- Operating Temperature: -65 to +105 Degrees C
- Insertion Force: 16 oz (4.45 N) Maximum per Contact Pair when Tested with a .070 (1.78) Thick Gauge
- Withdrawal Force: 1 oz (0.28 N) Minimum per Contact Pair when Tested with a .054 (1.37) Thick Gauge

341/391 Series Card Edge Connector		ACAD REFERENCE NO. 341 ENG MASTER			
	•		J.LEE	DATE: SEF	PT. 03/09
Features and Specifications		CHECKED):	DATE:	
EDAC INC	THESE DRAWINGS AND SPECIFICATIONS	SCALE:	NTS	SHEET :	3 OF 3
TORONTO, ONTARIO	ARE THE PROPERTY OF EDAC INC.AND - SHALL NOT BE REPRODUCED, OR COPIED OR USED AS THE BASIS FOR THE MANUFACTURE OR SALE OF APPARATUS WITHOUT WRITTEN PERMISSION.	DRAWING	NUMBER		ISSUE
YOUR CONNECTION TO QUALITY & SERVICE		3	41 Assembly		1