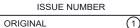
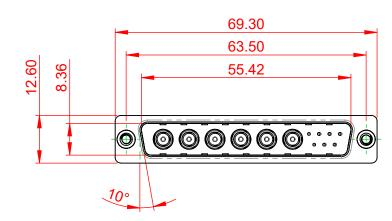
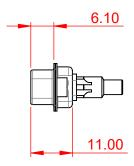
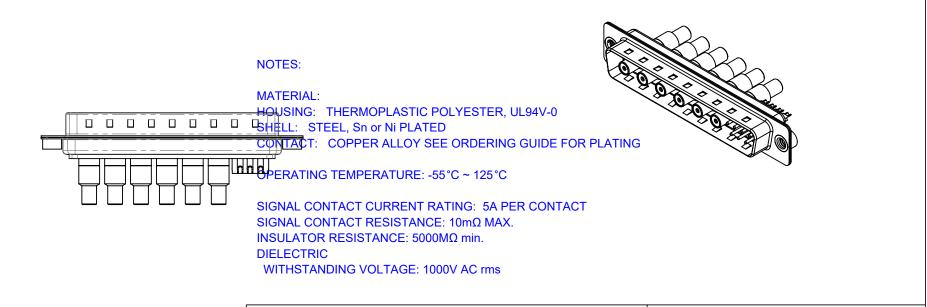


THIS IS A C.A.D. GENERATED DRAWING DO NOT MAKE MANUAL REVISIONS TO MASTER.





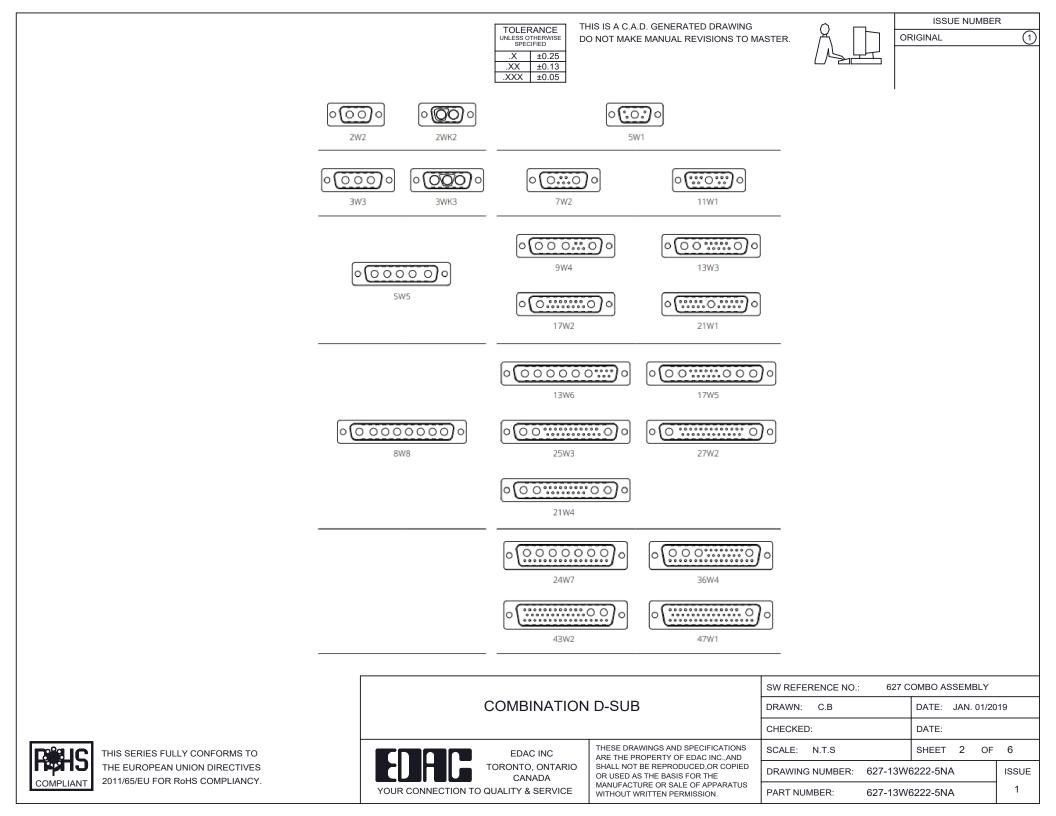




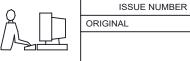
COMBINATION	COMBINATION D-SUB			19
			DATE:	
EDAC INC	THESE DRAWINGS AND SPECIFICATIONS ARE THE PROPERTY OF EDAC INC.,AND	SCALE: (IN C.A.D. 1:1)	SHEET 1 OF	4
TORONTO, ONTARIO CANADA	SHALL NOT BE REPRODUCED, OR COPIED OR USED AS THE BASIS FOR THE MANUFACTURE OR SALE OF APPARATUS WITHOUT WRITTEN PERMISSION.	DRAWING NUMBER: 627-13W	6222-5NA	ISSUE
YOUR CONNECTION TO QUALITY & SERVICE		PART NUMBER: 627-13W	6222-5NA	1



THIS SERIES FULLY CONFORMS TO THE EUROPEAN UNION DIRECTIVES 2011/65/EU FOR RoHS COMPLIANCY.



THIS IS A C.A.D. GENERATED DRAWING TOLERANCE UNLESS OTHERWISE SPECIFIED DO NOT MAKE MANUAL REVISIONS TO MASTER. .X ±0.25 .XX ±0.13 .XXX ±0.05





5W5 Male

5W5 Female

COMPLIANT

3W3 / 3WK3

8W8 Male

5W1 Male/Female

7W2 Male/Female





(1)

627-13W6222-5NA

21W4 Male/Female

PART NUMBER:

47.05 23.53 - 14.49 - 14.49		1	33.30 4.56 1.39 4.50 1.39 4.50 5.55		31.75 31.75 31.75 31.75 31.75 31.75 31.75 31.75 31.75 31.75 31.75 31.75 31.75 31.75 31.75 31.75 31.75	- and
		11W1 M	/ale/Female	27W2 Male/Femal	e	
47.05 14.48 14.48 14.48 14.48 90 90 90 90 90 90 90 90 90 90	W8 Female 53.50 53.50 72.43 72.43 72.43 72.43 72.97 72.43 72.97	1			53.50 31.75 15.24 ++++++++ +++++++++++++++++++++++++++	
		17W2 N	/lale/Female	21W1 Male/Femal	e	
CURRENT RATING / (10A / 2.2 20A / 3.3 30A / 3.7 40A / 4.2	ØA 	224	47.05 23.03 0.31 0.70		47.05 23.03 4 90 4 4 4 4 90 4 90 4 4 4 4 90 77	æ
		SW REFERENCE NO.: 627 C	OMBO ASSEMBLY			
	COMBINATION D-SUB		DRAWN: C.B	DATE: JAN. 01/20)19	
		CHECKED:	DATE:			
THIS SERIES FULLY CONFORMS TO			HESE DRAWINGS AND SPECIFICATIONS ARE THE PROPERTY OF EDAC INC.,AND	SCALE: N.T.S	SHEET 3 OF	4
THE EUROPEAN UNION DIRECTIVES 2011/65/EU FOR RoHS COMPLIANCY.		NTARIO S	SHALL NOT BE REPRODUCED,OR COPIED OR USED AS THE BASIS FOR THE	DRAWING NUMBER: 627-13W	6222-5NA	ISSUE
2011/03/EU FOR RUNS COMPLIANCT.	YOUR CONNECTION TO QUALITY & SE	M	IANUFACTURE OR SALE OF APPARATUS	PART NUMBER: 627-13W	6222-5NA	1

WITHOUT WRITTEN PERMISSION.



 TOLERANCE UNLESS OTHERWISE
 THIS IS A C.A.D. GENERATED DRAWING DO NOT MAKE MANUAL REVISIONS TO MASTER.

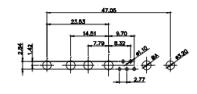
 .X
 ±0.25

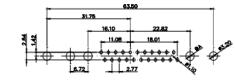






25W3 Male

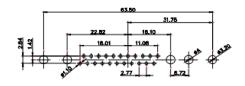




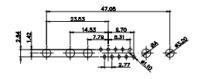




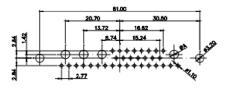
36W4 Female



13W3 Male



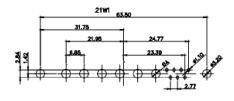
36W4 Male



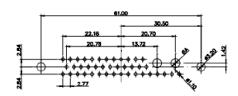




13W6 Male



43W2 Male



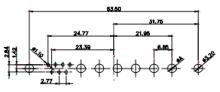


17W5 Female

.XX ±0.13 .XXX ±0.05

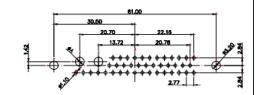
9W4 Female

13W3 Female



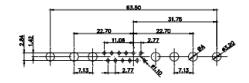


47W1 Female

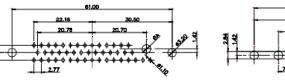


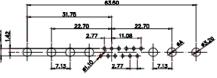
17W5 Male

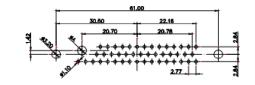
COMPLIANT



47W1 Male







			SW REFERENCE NO.: 627 COMBO ASSEMBLY		
	COMBINATION	DRAWN: C.B	DATE: JAN. 01/20	19	
			CHECKED:	DATE:	
THIS SERIES FULLY CONFORMS TO THE EUROPEAN UNION DIRECTIVES 2011/65/EU FOR RoHS COMPLIANCY.	EDAC INC TORONTO, ONTARIO CANADA	THESE DRAWINGS AND SPECIFICATIONS ARE THE PROPERTY OF EDAC INC.,AND SHALL NOT BE REPRODUCED,OR COPIED OR USED AS THE BASIS FOR THE MANUFACTURE OR SALE OF APPARATUS WITHOUT WRITTEN PERMISSION.	SCALE: N.T.S	SHEET 4 OF	4
			DRAWING NUMBER: 627-13W6222-5NA		ISSUE
	YOUR CONNECTION TO QUALITY & SERVICE		PART NUMBER: 627-13W	6222-5NA	1