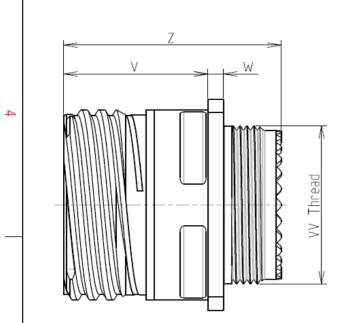
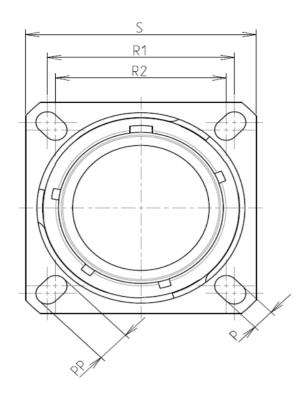
| T | ۵ | т | m | 0 |
|----------|---|---|---|---|







LAYOUT SHOWN AS

Keying Shown as example

CHARACTERISTICS

Н

ω

-Standard : Based on MIL-DTL-38999 Series III

| | -Shell Material | : Stainless Steel | | | | |
|---|-------------------------------------|--|--|--|--|--|
| | -Shell Plating | : Passivated | | | | |
| | -Insulator | : Thermoplastic | | | | |
| | -Contacts | : Copper Alloy | | | | |
| | -Seals & Grommet | : Silicon Elastomer | | | | |
| N | -Contact Plating | : Gold over copper Alloy 0.8µm minimum | | | | |
| | -Durability | : 500 Mating cycles | | | | |
| | -Delivered without Souriau contacts | | | | | |
| | -Temperature Range | 65°C to +200°C | | | | |
| | -Salt Spray | : 500 hours | | | | |
| | | | | | | |

| Connector dimension | | | | | |
|---------------------|---------------|--|--|--|--|
| Dim | Nominal | | | | |
| Р | 3.25±0.2 | | | | |
| PP | 4.93±0.2 | | | | |
| R1 | 26.97 | | | | |
| R2 | 24.61 | | | | |
| S | 33.3±0.3 | | | | |
| V | 20.83+0/-1.25 | | | | |
| W | 2.1/2.5 | | | | |
| Z | 31.5 Max | | | | |
| VV THREAD | M25x1-6g | | | | |

Delivered W/O Contacts

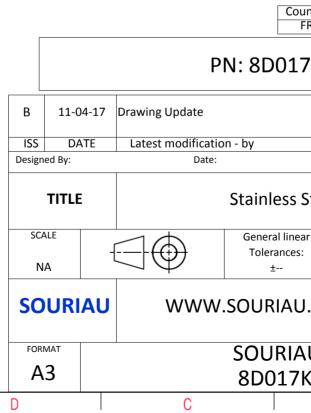
CONTACT LAYOUT : 17-75

CONTACT TYPE : SOCKET(500 Matings)

Е

ORIENTATION : N

SOURIAU shall not be liable for a due to a use of the Products the Specifications issued by either (professional recommend



| -Mass | : 66.87 g ± 1 | 0% | | | | | | | | |
|---------------------------------------|---------------|----|---|---|----|---|----|---|---|---|
| | | | | | | | | | | |
| | | | | | | | | | | |
| BASIC SERIES: | | 8D | 0 | - | 17 | К | 75 | S | Ν | L |
| SHELL TYPE : Square Flange Receptacle | | | | | | | | | | |
| CONTACT TYPE : Standard Crimp Contact | | | | | | | | | | |
| SHELL SIZE : 17 | | | | | | | | | | |
| PLATING : K = | Passivated | | | | | | | | | |
| | | | | | | | | | | |

G

F

| σ | | Þ | | _ | | | |
|---|------------------------------|---|--------|---|--|--|--|
| | | | | 4 | | | |
| AS EXAMPLE | | | | 3 | | | |
| any non-conformination which does not co er of the Parties or I adation, technical n untry Jurisc FR 7K75SNL | mply with by a third part | | | 2 | | | |
| | | | MOD N° | - | | | |
| | CUSTOMER | DRAWING | | | | | |
| Steel Recepta | Steel Receptacle 8D series | | | | | | |
| ar : | NPRDS / PROJECT 859 | | | | | | |
| I.COM | This doci | ument is the prop SOURIAU not be reproduc cated without pe | ed or | 1 | | | |
| U DRG N° | 1 | | SHEET | | | | |
| K75SNL-C | | A | 1/2 | J | | | |
| D | I | A | | | | | |

| ſ | | െ | н т | m | | 0 | |
|---|---------------|--|------------|---|--------------------------|---|-----------------------|
| | | Contact Layout 75 | | | | P SQUARE FLANGE RECEPTACLE (TYPE 0) REAR MOUNTING R1 | Panel Cuto |
| 4 | | | | | ₹ ~ | | |
| | Ctc A B | 2#8 Triax 17-75 X Y 0 4.75 0 -4.75 | | | ¥ | Max. thickness panel for receptacle: Ty | _Ø⊺ ype 0: front m |
| ω | | | | | | Dim ØA ØAA R1 ØT | \ |
| | \vdash | | | | | SOURIAU shall not be li due to a use of the P | Products w |
| N | | | | | | the Specifications issued (professional rec | |
| | | | | | B 11-04-1 ISS DATE | PN: 81 | D017 |
| | | | | | Designed By: TITLE SCALE | Gene | nless St |
| - | | | | | NA SOURIA | U www.sou | |
| | U | G | F | E | A3 | | URIAU 017K |
| | Н | I G | | E | | | Ι |

