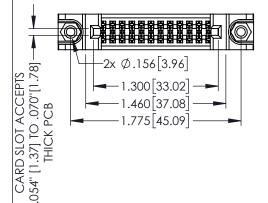
<u>Contact Dimensions:</u>
525-P.C. Tail .018 Sq.(0.46 Sq.) - Tail LG=.150(3.81)
.100 (2.54) Contact Spacing x .200 (5.08) Row Spacing

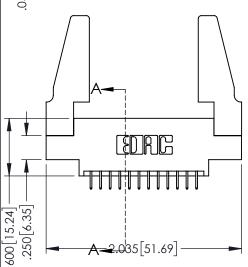
.160[4.06] POINT OF CONTACT CARD SLOT

330 8.38

**SECTION A-A** 

1





345/395 SERIES CARD EDGE CO PART NUMBER: 395-024-525-88

YOUR CONNECTION TO QUALITY & SERVICE WITHOUT WRITTEN PERMISSION.

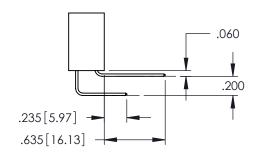
ONNECTOR	ACAD REFERENCE NO. 345-ENG-MASTER			
38	DRAWN:	R.STA.MONICA	DATE: <b>MA</b>	Y.16/2017
	CHECKED:		DATE:	
THESE DRAWINGS AND SPECIFICATIONS ARE THE PROPERTY OF EDAC INCAND	SCALE:	1:1	SHEET '	OF 2
SHALL NOT BE REPRODUCED,OR COPIED OR USED AS THE BASIS FOR THE	DRAWING	G NUMBER		ISSUE
MANUFACTURE OR SALE OF APPARATUS		345-ENG-MASTER		1

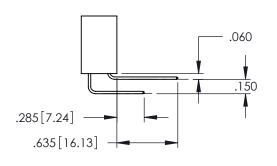
INSULATOR MATERIAL: THERMOPLASTIC PBT BLACK, UL 94V-0 CONTACT MATERIAL; COPPER TIN ALLOY

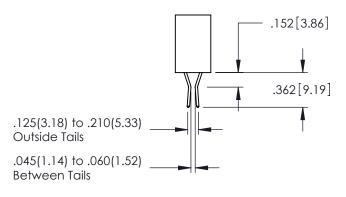
CONTACT PLATING: GOLD ON THE MATING AREA, TIN PLATING ON THE CONTACT TAILS, NICKEL UNDERPLATE



.107 [2.72] .082 [2.08] .157 [4] .232 [5.89] .125(3.18) to .210(5.33) .125(3.18) to .210(5.33) Outside Tails Outside Tails .045(1.14) to .060(1.52) .045(1.14) to .060(1.52) Between Tails Between Tails **Contact Code 555 Contact Code 556** 







**Contact Code 558** 

**Contact Code 559** 

Contact Code 560

INSULATOR MATERIAL: THERMOPLASTIC POLYESTER, UL 94V-0 DAP MATERIAL AVAILABLE UPON REQUEST

CONTACT MATERIAL; COPPER ALLOY CONTACT PLATING: GOLD ON THE MATING AREA, TIN PLATING ON THE CONTACT TAILS, NICKEL UNDERPLATE

345/395 SERIES CARD EDGE CONNECTOR CONTACT CODE 555,556,558,559,560 DIMENSIONS

YOUR CONNECTION TO QUALITY & SERVICE

	ACAD REFERENCE NO. 345-ENG-MASTER				
2	DRAWN: R.STA.MONICA	DATE:MAY.16/2017			
)	CHECKED:	DATE:			
	SCALE: 1:1	SHEET 2 OF 2			
ED	DRAWING NUMBER	ISSUE			
5	345-ENG-MASTER	1			