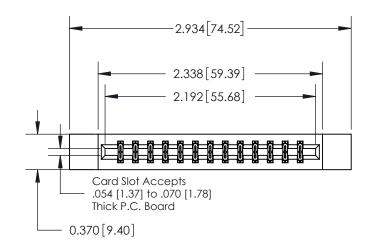
**Mounting Option** 

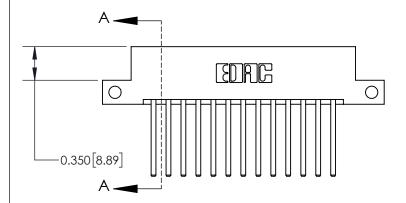
12-.128 (3.25) Dia. Side Mounting Holes

## **Contact Detail**

544-Wire Wrap .050x.025(1.27x0.64) - Tail LG=.750(19.05)

.156 [3.96] Contact Spacing x .200 [5.08] Row Spacing



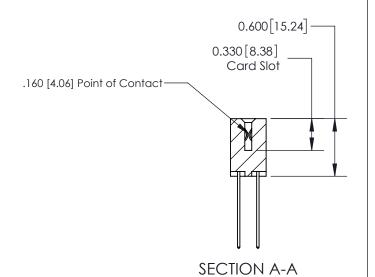


THIS IS A C.A.D. GENERATED DRAWING DO NOT MAKE MANUAL REVISIONS TO MASTER.



ISSUE NUMBER

ORIGINAL



ACAD REFERENCE NO.

837/887 Series High Temp Card Edge Connector Part Number: 837-026-544-212

YOUR CONNECTION TO QUALITY & SERVICE

**EDAC INC** TORONTO, ONTARIO CANADA

THESE DRAWINGS AND SPECIFICATIONS ARE THE PROPERTY OF EDAC INC.,AND SHALL NOT BE REPRODUCED, OR COPIED OR USED AS THE BASIS FOR THE MANUFACTURE OR SALE OF APPARATUS WITHOUT WRITTEN PERMISSION.

| DRAWN: J.LEE   | DATE: OCT. 06/09 |       |  |
|----------------|------------------|-------|--|
| CHECKED:       | DATE:            |       |  |
| SCALE: NTS     | SHEET            | OF 2  |  |
| DRAWING NUMBER |                  | ISSUE |  |
| 837 Assembly   |                  | 1     |  |

837 ENG MASTER

**See Accompanying Page for:** 

**Contact Bend Details** 



ISSUE NUMBER

ORIGINAL

1



| 837/887 Series High Temp Card Edge Connector<br>Contact Bend Detail |   | ACAD REFERENCE NO. | 837 ENG          | 3 MASTER      |
|---|---|--------------------|------------------|---------------|
|   |   | DRAWN: J.LEE       | DATE: OCT. 06/09 |               |
|   |   | CHECKED:           | DATE:            |               |
| EDAC INC  | THESE DRAWINGS AND SPECIFICATIONS ARE THE PROPERTY OF EDAC INC.,AND SHALL NOT BE REPRODUCED, OR COPIED OR USED AS THE BASIS FOR THE | SCALE: NTS         | SHEET            | 2 <b>OF</b> 2 |
| TORONTO, ONTARIO CANADA   |   | DRAWING NUMBER     | •                | ISSUE         |
| YOUR CONNECTION TO QUALITY & SERVICE                                | MANUFACTURE OR SALE OF APPARATUS  |                    |                  | 1             |