Metal Switch Medium Stroke, Switching Voltage up to 250 VAC



See below:

Approvals and Compliances

Description

- Assembly method: clip micro-switch into the saddle, secure switch using mounting nut
- Equipped with flat-pin plugs to permit fast connection

Unique Selling Proposition

- Attractive tactile feedback
- High quality materials
- Long life span

Characteristics

- Housing and actuator material: high-quality stainless steel
- Switching voltage from 30 VDC to 250 VAC, switching current from 0.1 A to 10 A
- IP-Protection: IP67 from front side to contact area, Micro-Switch is available in versions IP40 or IP67
- For use in harsh environments (see technical data)

References

Alternative: switch with latching function: MSM LA CS 19; MSM LA CS 22; MSM LA 19; MSM LA 22

Alternative: switch with backlighted illumination: MSM CS 16; MSM

CS 19; MSM CS 22; MSM LA CS 19; MSM LA CS 22

Alternative: double-pole switch: MSM DP 19; MSM DP 22; MSM DP 30

Weblinks

html datasheet, General Product Information, CAD-Drawings, Product News, Detailed request for product

Technical Data

lechnical Data	
Electrical Data	
Switching Function	momentary
Number of Poles	SPDT
Impulse Withstand Voltage	4 kV MSM ST / MSM LE
(ESD)	
Micro Switch 5 A / 125 VAC	or 3 A / 250 VAC, IP40
Contact Material	Ag
Switching Voltage	max. 125 / 250 VAC
Switching Current	max. 5 / 3 A
Rated Switching Capacity	750 W
Lifetime	0.2 million actuations at Rated Swit-
	ching Capacity
Contact Resistance	< 30 mΩ
Insulation Resistance	> 100 MΩ
Duration of Bounce	< 5 ms
Micro Switch 0,1 A / 30 VDC	c, IP40
Contact Material	Au
Switching Voltage	max. 30 VDC
Switching Current	max. 0.1 A
Rated Switching Capacity	3 W
Lifetime	0.2 million actuations at Rated Swit-
	ching Capacity
Contact Resistance	< 50 mΩ
Insulation Resistance	> 100 MΩ
Duration of Bounce	< 5 ms
Micro Switch for Electrical F	Rating 10 A / 250 VAC (Protection Class
Micro Switch for Electrical F IP40)	Rating 10 A / 250 VAC (Protection Class
	Rating 10 A / 250 VAC (Protection Class Ag
IP40)	<u> </u>
IP40) Contact Material	Ag
IP40) Contact Material Switching Voltage Switching Current	Ag max. 250 VAC
IP40) Contact Material Switching Voltage	Ag max. 250 VAC max. 10 A
IP40) Contact Material Switching Voltage Switching Current Rated Switching Capacity	Ag max. 250 VAC max. 10 A 2500 W
IP40) Contact Material Switching Voltage Switching Current Rated Switching Capacity	Ag max. 250 VAC max. 10 A 2500 W 0.05 million actuations at Rated Swit-
IP40) Contact Material Switching Voltage Switching Current Rated Switching Capacity Lifetime	Ag max. 250 VAC max. 10 A 2500 W 0.05 million actuations at Rated Switching Capacity
IP40) Contact Material Switching Voltage Switching Current Rated Switching Capacity Lifetime Contact Resistance	Ag max. 250 VAC max. 10 A 2500 W 0.05 million actuations at Rated Switching Capacity < 30 mΩ
IP40) Contact Material Switching Voltage Switching Current Rated Switching Capacity Lifetime Contact Resistance Insulation Resistance	Ag max. 250 VAC max. 10 A 2500 W 0.05 million actuations at Rated Switching Capacity $<$ 30 m Ω $>$ 100 M Ω $<$ 5 ms
IP40) Contact Material Switching Voltage Switching Current Rated Switching Capacity Lifetime Contact Resistance Insulation Resistance Duration of Bounce Micro Switch 6 A / 250 VAC,	Ag max. 250 VAC max. 10 A 2500 W 0.05 million actuations at Rated Switching Capacity $<$ 30 m Ω $>$ 100 M Ω $<$ 5 ms
IP40) Contact Material Switching Voltage Switching Current Rated Switching Capacity Lifetime Contact Resistance Insulation Resistance Duration of Bounce Micro Switch 6 A / 250 VAC, Switching Voltage	Ag max. 250 VAC max. 10 A 2500 W 0.05 million actuations at Rated Switching Capacity $< 30 \text{ m}\Omega$ $> 100 \text{ M}\Omega$ $< 5 \text{ ms}$ IP67 max. 250 VAC
IP40) Contact Material Switching Voltage Switching Current Rated Switching Capacity Lifetime Contact Resistance Insulation Resistance Duration of Bounce Micro Switch 6 A / 250 VAC, Switching Voltage Switching Current	Ag max. 250 VAC max. 10 A 2500 W 0.05 million actuations at Rated Switching Capacity $< 30 \text{ m}\Omega$ $> 100 \text{ M}\Omega$ $< 5 \text{ ms}$
IP40) Contact Material Switching Voltage Switching Current Rated Switching Capacity Lifetime Contact Resistance Insulation Resistance Duration of Bounce Micro Switch 6 A / 250 VAC, Switching Voltage Switching Current Rated Switching Capacity	Ag max. 250 VAC max. 10 A 2500 W 0.05 million actuations at Rated Switching Capacity $< 30 \text{ m}\Omega$ $> 100 \text{ M}\Omega$ $< 5 \text{ ms}$ IP67 max. 250 VAC max. 5
IP40) Contact Material Switching Voltage Switching Current Rated Switching Capacity Lifetime Contact Resistance Insulation Resistance Duration of Bounce Micro Switch 6 A / 250 VAC, Switching Voltage Switching Current	Ag max. 250 VAC max. 10 A 2500 W 0.05 million actuations at Rated Switching Capacity $< 30 \text{ m}\Omega$ $> 100 \text{ M}\Omega$ $< 5 \text{ ms}$ IP67 max. 250 VAC max. 5 1250 W 0.05 million actuations at Rated Switching Capacity
IP40) Contact Material Switching Voltage Switching Current Rated Switching Capacity Lifetime Contact Resistance Insulation Resistance Duration of Bounce Micro Switch 6 A / 250 VAC, Switching Voltage Switching Current Rated Switching Capacity Lifetime	Ag max. 250 VAC max. 10 A 2500 W 0.05 million actuations at Rated Switching Capacity < 30 mΩ > 100 MΩ < 5 ms IP67 max. 250 VAC max. 5 1250 W 0.05 million actuations at Rated Switching Capacity
IP40) Contact Material Switching Voltage Switching Current Rated Switching Capacity Lifetime Contact Resistance Insulation Resistance Duration of Bounce Micro Switch 6 A / 250 VAC, Switching Voltage Switching Current Rated Switching Capacity Lifetime Micro Switch 0,1 A / 250 VAC	Ag max. 250 VAC max. 10 A 2500 W 0.05 million actuations at Rated Switching Capacity $< 30 \text{ m}\Omega$ $> 100 \text{ M}\Omega$ $< 5 \text{ ms}$ IP67 max. 250 VAC max. 5 1250 W 0.05 million actuations at Rated Switching Capacity
IP40) Contact Material Switching Voltage Switching Current Rated Switching Capacity Lifetime Contact Resistance Insulation Resistance Duration of Bounce Micro Switch 6 A / 250 VAC, Switching Voltage Switching Current Rated Switching Capacity Lifetime Micro Switch 0,1 A / 250 VAC Switching Voltage	Ag max. 250 VAC max. 10 A 2500 W 0.05 million actuations at Rated Switching Capacity $< 30 \text{ m}\Omega$ $> 100 \text{ M}\Omega$ $< 5 \text{ ms}$ IP67 max. 250 VAC max. 5 1250 W 0.05 million actuations at Rated Switching Capacity C, IP67 - on request max. 250 VAC
IP40) Contact Material Switching Voltage Switching Current Rated Switching Capacity Lifetime Contact Resistance Insulation Resistance Duration of Bounce Micro Switch 6 A / 250 VAC, Switching Voltage Switching Current Rated Switching Capacity Lifetime Micro Switch 0,1 A / 250 VAC Switching Voltage Switching Voltage Switching Voltage Switching Voltage Switching Current	Ag max. 250 VAC max. 10 A 2500 W 0.05 million actuations at Rated Switching Capacity $< 30 \text{ m}\Omega$ $> 100 \text{ M}\Omega$ $< 5 \text{ ms}$ IP67 max. 250 VAC max. 5 1250 W 0.05 million actuations at Rated Switching Capacity
IP40) Contact Material Switching Voltage Switching Current Rated Switching Capacity Lifetime Contact Resistance Insulation Resistance Duration of Bounce Micro Switch 6 A / 250 VAC, Switching Voltage Switching Current Rated Switching Capacity Lifetime Micro Switch 0,1 A / 250 VAC Switching Voltage	Ag max. 250 VAC max. 10 A 2500 W 0.05 million actuations at Rated Switching Capacity $< 30 \text{ m}\Omega$ $> 100 \text{ M}\Omega$ $< 5 \text{ ms}$ IP67 max. 250 VAC max. 5 1250 W 0.05 million actuations at Rated Switching Capacity C, IP67 - on request max. 250 VAC max. 0.1
IP40) Contact Material Switching Voltage Switching Current Rated Switching Capacity Lifetime Contact Resistance Insulation Resistance Duration of Bounce Micro Switch 6 A / 250 VAC, Switching Voltage Switching Current Rated Switching Capacity Lifetime Micro Switch 0,1 A / 250 VAC Switching Voltage Switching Current Rated Switching Capacity Lifetime	Ag max. 250 VAC max. 10 A 2500 W 0.05 million actuations at Rated Switching Capacity $< 30 \text{ m}\Omega$ $> 100 \text{ M}\Omega$ $< 5 \text{ ms}$ IP67 max. 250 VAC max. 5 1250 W 0.05 million actuations at Rated Switching Capacity C, IP67 - on request max. 250 VAC max. 0.1 25 W
IP40) Contact Material Switching Voltage Switching Current Rated Switching Capacity Lifetime Contact Resistance Insulation Resistance Duration of Bounce Micro Switch 6 A / 250 VAC, Switching Voltage Switching Current Rated Switching Capacity Lifetime Micro Switch 0,1 A / 250 VAC Switching Voltage Switching Current Rated Switching Capacity Lifetime Airco Switching Capacity Lifetime Rated Switching Capacity Lifetime	Ag max. 250 VAC max. 10 A 2500 W 0.05 million actuations at Rated Switching Capacity < 30 mΩ > 100 MΩ < 5 ms IP67 max. 250 VAC max. 5 1250 W 0.05 million actuations at Rated Switching Capacity C, IP67 - on request max. 250 VAC max. 0.1 25 W 0.05 million actuations at Rated Switching Capacity
IP40) Contact Material Switching Voltage Switching Current Rated Switching Capacity Lifetime Contact Resistance Insulation Resistance Duration of Bounce Micro Switch 6 A / 250 VAC, Switching Voltage Switching Current Rated Switching Capacity Lifetime Micro Switch 0,1 A / 250 VAC Switching Voltage Switching Voltage Switching Voltage Switching Voltage Switching Current Rated Switching Capacity Rated Switching Capacity	Ag max. 250 VAC max. 10 A 2500 W 0.05 million actuations at Rated Switching Capacity < 30 mΩ > 100 MΩ < 5 ms IP67 max. 250 VAC max. 5 1250 W 0.05 million actuations at Rated Switching Capacity C, IP67 - on request max. 250 VAC max. 3.1 25 W 0.05 million actuations at Rated Switching Capacity C, IP67 - on request 0.05 million actuations at Rated Switching Capacity 0.05 million actuations at Rated Switching Capacity 0.05 million actuations at Rated Switching Capacity 0.1 P67 - on request
IP40) Contact Material Switching Voltage Switching Current Rated Switching Capacity Lifetime Contact Resistance Insulation Resistance Duration of Bounce Micro Switch 6 A / 250 VAC, Switching Voltage Switching Current Rated Switching Capacity Lifetime Micro Switch 0,1 A / 250 VAC Switching Current Rated Switching Capacity Lifetime Micro Switching Capacity Lifetime Micro Switching Capacity Lifetime	Ag max. 250 VAC max. 10 A 2500 W 0.05 million actuations at Rated Switching Capacity < 30 mΩ > 100 MΩ < 5 ms IP67 max. 250 VAC max. 5 1250 W 0.05 million actuations at Rated Switching Capacity C, IP67 - on request max. 0.1 25 W 0.05 million actuations at Rated Switching Capacity C, IP67 - on request max. 0.1 25 W 0.05 million actuations at Rated Switching Capacity C, IP67 - on request max. 250 VAC
IP40) Contact Material Switching Voltage Switching Current Rated Switching Capacity Lifetime Contact Resistance Insulation Resistance Duration of Bounce Micro Switch 6 A / 250 VAC, Switching Voltage Switching Current Rated Switching Capacity Lifetime Micro Switch 0,1 A / 250 VAC Switching Current Rated Switching Capacity Lifetime Micro Switching Capacity Lifetime Micro Switching Capacity Lifetime Micro Switching Capacity Lifetime	Ag max. 250 VAC max. 10 A 2500 W 0.05 million actuations at Rated Switching Capacity < 30 mΩ > 100 MΩ < 5 ms IP67 max. 250 VAC max. 5 1250 W 0.05 million actuations at Rated Switching Capacity C, IP67 - on request max. 0.1 25 W 0.05 million actuations at Rated Switching Capacity C, IP67 - on request max. 0.1 25 W 0.05 million actuations at Rated Switching Capacity C, IP67 - on request max. 250 VAC max. 0.1 25 W 0.05 million actuations at Rated Switching Capacity C, IP67 - on request max. 250 VAC max. 10 A
IP40) Contact Material Switching Voltage Switching Current Rated Switching Capacity Lifetime Contact Resistance Insulation Resistance Duration of Bounce Micro Switch 6 A / 250 VAC, Switching Voltage Switching Current Rated Switching Capacity Lifetime Micro Switch 0,1 A / 250 VAC Switching Current Rated Switching Capacity Lifetime Micro Switching Capacity Lifetime Micro Switching Capacity Lifetime	Ag max. 250 VAC max. 10 A 2500 W 0.05 million actuations at Rated Switching Capacity < 30 mΩ > 100 MΩ < 5 ms IP67 max. 250 VAC max. 5 1250 W 0.05 million actuations at Rated Switching Capacity C, IP67 - on request max. 0.1 25 W 0.05 million actuations at Rated Switching Capacity C, IP67 - on request max. 0.1 25 W 0.05 million actuations at Rated Switching Capacity C, IP67 - on request max. 250 VAC

Mechanical Data	
Actuating Force	4.5 N
Actuating Travel	1.0 mm
Lifetime	1.5 million actuations
Shock Protection	IK 07
Mounting screw torque Stain- less Steel Nut	max. 16 Nm
Climatical Data	
Operating Temperature	-25 to 85°C
Storage Temperature	-25 to 85°C
Protection Class	IP67
Switching Unit	IP40
	IP67 optional
Salt Spray Test (acc. to DIN 50021-SS)	24 h / 48 h / 96 h Residence Time
Material	
Housings	Stainless Steel
Actuator	Stainless Steel
Seal Ring	NBR70
Switcher Collet	PA

Approvals and Compliances

Detailed information on product approvals, code requirements, usage instructions and detailed test conditions can be looked up in Details about Approvals

SCHURTER products are designed for use in industrial environments. They have approvals from independent testing bodies according to national and international standards. Products with specific characteristics and requirements such as required in the automotive sector according to IATF 16949, medical technology according to ISO 13485 or in the aerospace industry can be offered exclusively with customer-specific, individual agreements by SCHURTER.

Product standards

Product standards that are referenced

Orgai	nization	Design	Standard	Description
DIN	Ī	Designed according to	DIN EN 61058-1	Switches for appliances. Part 1. General requirements
(jr		Designed according to	UL 1054	UL standard for safety special-use switches

Application standards

Application standards where the product can be used

Organization	Design	Standard	Description
<u>IEC</u>	Designed for applications acc.	IEC/UL 60950	IEC 60950-1 includes the basic requirements for the safety of information technology equipment.

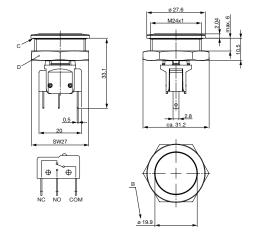
Compliances

The product complies with following Guide Lines

Identification	Details	Initiator	Description
RoHS	RoHS	SCHURTER AG	Directive RoHS 2011/65/EU, Amendment (EU) 2015/836
REACH	REACH	SCHURTER AG	On 1 June 2007, Regulation (EC) No 1907/2006 on the Registration, Evaluation, Authorization and Restriction of Chemicals 1 (abbreviated as "REACH") entered into force.

Dimension [mm]

MSM 24

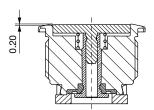


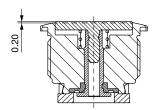
Legend

- A = Illumination Area
 B = Actuating Area
 C = Sealing
 D = Nut
 E = Anti-rotation protection
 F = Point illumination
 G = Illumination protection
- $G = \hbox{\tt Illumination ring}$
- H = Case
- I = Illumination ring
- J = Optional Order: plug with strands
- K = Flexible wire
- L = Illuminated area

Tolerance Range

Actuator Tolerance Range

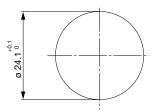




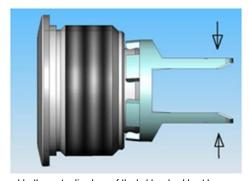
The mounting tolerance range of the actuator varies from 0.2 mm projection length and 0.2 mm short length to the housing edge. The slanting position of the actuator can range within this tolerance.

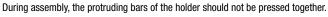
Dimension

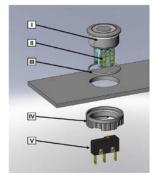
MSM 24



Assembly Instructions







I Housing II Flat Pin Terminal (Illumination) III Gasket IV Nut (Nut type see Dimensions) V Module Switching Contact

Installation Instruction:

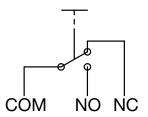
- 1.) Place the gasket accurately on the actuator housing. Then mount the actuator housing assembly into the panel.
- 2.) Tighten the screw nut according to the torque instructions.
- 3.) Clasp the module switching contact into the micro switch holder of the actuator housing.

Installation information:

- 1.) The power supply and the configuration of the flat pin terminals have to be installed correctly for the illumination and micro switch function.
- 2.) Insulate the terminals as required. Fully insulated plug-in sleeves are recommended.
- 3.) Installation instructions according to VDE-standard DIN VDE 0100-100 or alternatively IEC 60354 standard.

Diagrams

MSM ST



All Variants

IP Switching Unit	Switching Current	Switching Voltage	Illumination, LED	Housing Material, Torsion Protection	Actuator Material, Torsion Protection	Config. Code	Order Number
	[A]	[VAC/ VDC]					
IP40	10 A	250 VAC	non-illuminated	Stainless Steel ,no	Stainless Steel ,no	MSM 24	1241.6641.1110000
IP40	5/3 A	125 / 250 VAC	non-illuminated	Stainless Steel ,no	Stainless Steel ,no	MSM 24	1241.6641.1120000

IP-Protection: IP67 from front side to contact area, Micro-Switch is available in versions IP40 or IP67, see Technical Data Micro-Switch

Variants with 6 A micro switch have IP67

The MOQ for standard laser lettering on standard variants is 10 pieces.

Customer-specific versions available on request.

Special materials for use in salt and chlorinated environment on request.

The nut with gasket and micro switch are enclosed in the box.

Availability for all products can be searched real-time:https://www.schurter.com/en/Stock-Check/Stock-Check-SCHURTER

Packaging unit

10 in box with insert or packed in air cushion bags



Accessories

Description



Power Supply

Power Supply IP42 for LED- and Illumination applications indoor 90~264 VAC => 24 VDC 0.34 A 8 W