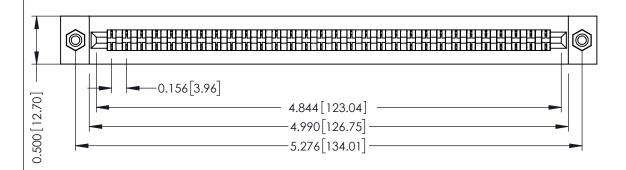
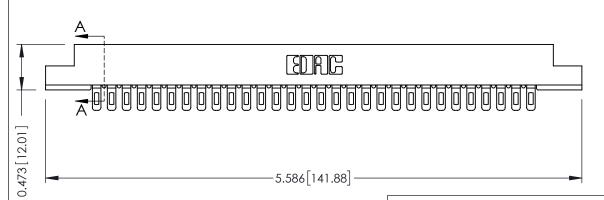
Mounting Option #4-40 Unified Threaded Inserts **Contact Detail**

Wire Hole .089x.014(2.29x0.36) - Tail LG=.213(5.41) .156 [3.96] Contact Spacing x .200 [5.08] Row Spacing

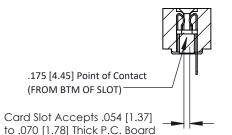




SECTION A-A

307 ENG MASTER

DATE: AUG. 11/09



J.LEE

307 / 357 Card Edge Connector Part Number: 357-030-501-108

YOUR CONNECTION TO QUALITY & SERVICE

SHEET 1 OF 3 307 Assembly

See Accompanying Pages for:

- **Contact Bend Details**
- **Mounting Options**



