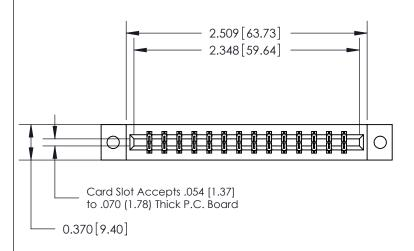
#### **Mounting Option**

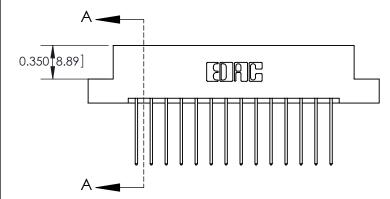
02-.128 (3.25) Dia. Mounting Holes

#### **Contact Detail**

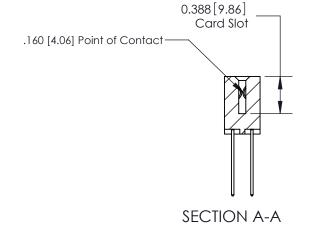
542-Wire Wrap .025 Sq.(0.64 Sq.) - Tail LG=.645(16.38)

.156 [3.96] Contact Spacing x .200 [5.08] Row Spacing









# **See Accompanying Page for:**

- **Bend Detail**
- **Mounting Options**
- **Features and Specifications**

333 Series Card Edge Connector Part Number: 333-028-542-202



|   | ACAD REFERENCE NO. 333 ENG MASTER |                  |  |
|---|-----------------------------------|------------------|--|
|   | DRAWN: J.LEE                      | DATE: OCT. 14/09 |  |
|   | CHECKED:                          | DATE:            |  |
|   | SCALE: NTS                        | SHEET 1 OF 4     |  |
| ) | DRAWING NUMBER                    | ISSUE            |  |

333 Assembly

THIS IS A C.A.D. GENERATED DRAWING DO NOT MAKE MANUAL REVISIONS TO MASTER.

ISSUE NUMBER

ORIGINAL

1



| 333 Series Card Edge Conn  | ACAD REFERENCE NO. 333 ENG MASTER   |                  |         |        |
|--|---|------------------|---------|--------|
| Contact Bend Detail  | DRAWN: J.LEE  | DATE: OCT. 14/09 |         |        |
| Confider bend Defail   |   | CHECKED:         | DATE:   |        |
| EDAC INC   |   |                  | SHEET : | 2 OF 4 |
| TORONTO, ONTARIO ARE THE PROPERTY OF EDAC INC.AND SHALL NOT BE REPRODUCED, OR COPIE OR USED AS THE BASIS FOR THE | DRAWING NUMBER  |                  | ISSUE   |        |
|  | OR USED AS THE BASIS FOR THE MANUFACTURE OR SALE OF APPARATUS WITHOUT WRITTEN PERMISSION. |                  |         | 1      |

THIS IS A C.A.D. GENERATED DRAWING
DO NOT MAKE MANUAL REVISIONS TO MASTER



SOL NUMBER

ORIGINAL

1



| 333 Series Card Edge Connector |  |          | ACAD REFERENCE NO. 333 ENG MASTER |         |           |  |
|--------------------------------|--|----------|-----------------------------------|---------|-----------|--|
| Mounting Options               |  | DRAWN:   | J.LEE                             | DATE: O | CT. 14/09 |  |
|                                |  | CHECKED: |                                   | DATE:   |           |  |
| EDAC INC                       | THESE DRAWINGS AND SPECIFICATIONS  | SCALE:   | NTS                               | SHEET : | 3 OF 4    |  |
| TORONTO, ONTARIO               | TORONTO, ONTARIO CANADA CCTION TO QUALITY & SERVICE  TORONTO, ONTARIO CANADA  ARE THE PROPERTY OF EDAC INC.,AND SHALL NOT BE REPRODUCED, OR COPIED OR USED AS THE BASIS FOR THE MANUFACTURE OR SALE OF APPARATUS WITHOUT WRITTEN PERMISSION. | DRAWING  | NUMBER                            |         | ISSUE     |  |
|                                |  | 3        | 33 Assembly                       |         | 1         |  |

ISSUE NUMBER

ORIGINAL



### **Features**

- .156 (3.96) Contact Spacing x .200 (5.08) Row Spacing
- Accepts .062 (1.57) Nominal Thickness P.C. Board
- High Profile Insulator Body .600 (15.24)
- Contact Termination Options include P.C. Tail, Wire Hole, Wire Wrap, 90 Degree, & Extender Board Bends
- Single or Dual Row Configurations
- Variety of Mounting Options, Flush or Offset Lugs
- Accepts Between Contact and In-Contact Polarizing Keys

## **Specifications**

- Insulator Material: Thermoplastic Polyester, UL 94V-0, Colour: Green
- Contact Material: Copper, Nickel, Tin Alloy CA-725
- Contact Plating: Gold on the Mating Area, Tin on the Contact Tails, Nickel Underplate
- Current Rating: 3 Amperes Continuous
- Contact Resistance: 10 Milliohms Maximum
- Dielectric Withstanding Voltage: 1800 V AC rms at Sea Level Between Adjacent Contacts
- Insulation Resistance: 5000 Megohms Minimum
- Operating Temperature: -65 to +105 Degrees C
- Insertion Force: 16 oz (4.45 N) Maximum per Contact Pair when Tested with a .070 (1.78) Thick Gauge
- Withdrawal Force: 1 oz (0.28 N) Minimum per Contact Pair when Tested with a .054 (1.37) Thick Gauge

| 333 Series Card Edge Connector                           | ACAD REFERENCE NO. 333 ENG MASTER      |
|--|--|
| Features and Specifications                              | DRAWN: J.LEE DATE: OCT. 14/09          |
| redictes and specifications                              | CHECKED: DATE:                         |
| EDAC INC THESE DRAWINGS AND ARE THE PROPERTY OF          |  |
| IORONIO, ONIARIO SHALL NOT BE REPRO                      | DDUCED, OR COPIED DRAWING NUMBER ISSUE |
| YOUR CONNECTION TO QUALITY & SERVICE WITHOUT WRITTEN PER | LE OF APPARATUS 333 Accombly 1         |