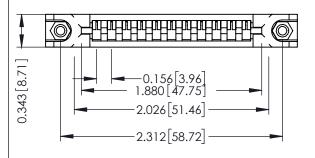
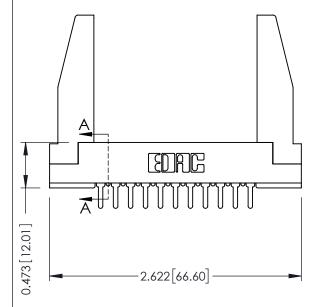
**Mounting Option** In-Line Card Guides **Contact Detail** 

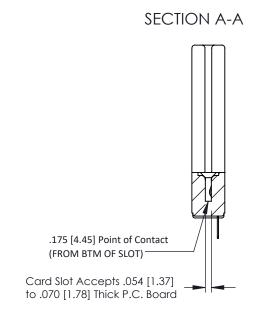
PC Tail .046x.013(1.17x0.33) - Tail LG=.213(5.41) .156 [3.96] Contact Spacing x .200 [5.08] Row Spacing





## **See Accompanying Pages for:**

- **Contact Bend Details**
- **Mounting Options**



307 / 357 Card Edge Connector Part Number: 357-011-525-178

YOUR CONNECTION TO QUALITY & SERVICE

307 ENG MASTER J.LEE DATE: AUG. 11/09 NTS SHEET 1 OF 3

307 Assembly



