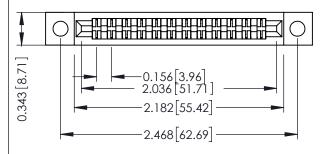
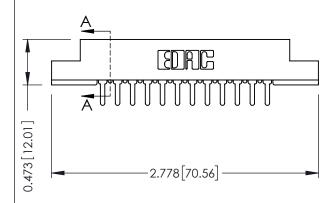
Mounting Option .128 (3.25) Dia. Mounting Holes **Contact Detail**

PC Tail .046x.013(1.17x0.33) - Tail LG=.213(5.41) .156 [3.96] Contact Spacing x .200 [5.08] Row Spacing

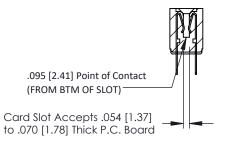




See Accompanying Pages for:

- **Contact Bend Details**
- **Mounting Options**

SECTION A-A



J.LEE

307 / 357 Card Edge Connector Part Number: 357-024-420-202		
	EDAC INC TORONTO, ONTARIO CANADA	THESE DRAWINGS AND SPEC ARE THE PROPERTY OF EDA SHALL NOT BE REPRODUCE OR USED AS THE BASIS FO

YOUR CONNECTION TO QUALITY & SERVICE

SHEET 1 OF 3 NTS 307 Assembly

307 ENG MASTER

DATE: AUG. 11/09



