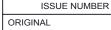
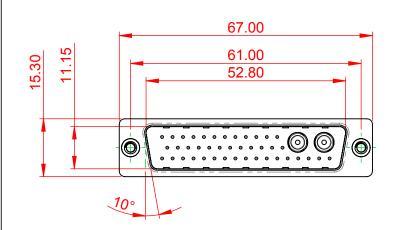
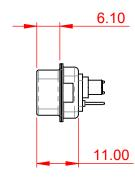


THIS IS A C.A.D. GENERATED DRAWING DO NOT MAKE MANUAL REVISIONS TO MASTER.



(1)





NOTES:

MATERIAL: HOUSING: THERMOR

HOUSING: THERMOPLASTIC POLYESTER, UL94V-0 SHELL: STEEL, Sn or Ni PLATED CONTACT: COPPER ALLOY SEE ORDERING GUIDE FOR PLATING

OPERATING TEMPERATURE: -55°C ~ 125°C

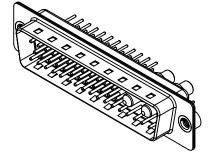
 SIGNAL CONTACT CURRENT RATING: 5A PER CONTACT

 SIGNAL CONTACT RESISTANCE: 10mΩ MAX.

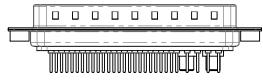
 INSULATOR RESISTANCE: 5000MΩ min.

 DIELECTRIC

 WITHSTANDING VOLTAGE: 1000V AC rms

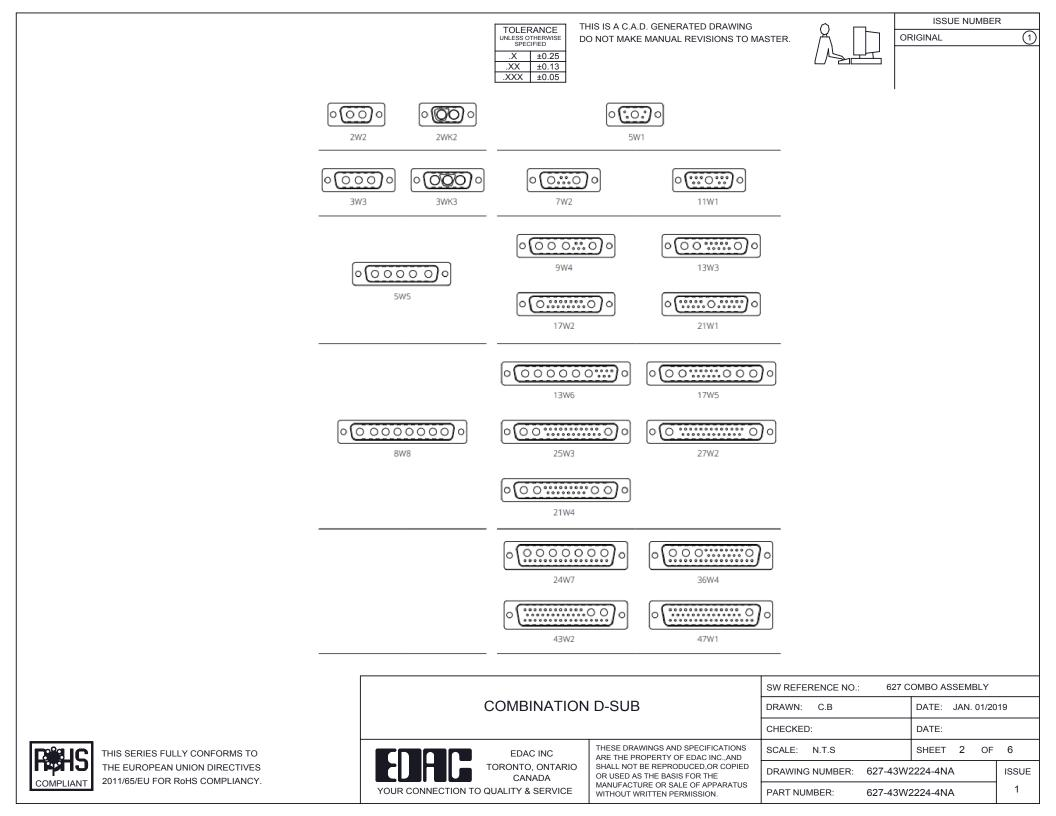


		SW REFE	RENCE NO.: 627 C	27 COMBO ASSEMBLY		
COM	COMBINATION D-SUB		C.B	DATE: JAN. 01/20	19	
			D:	DATE:		
	AC INC THESE DRAWINGS AND SPE ARE THE PROPERTY OF ED.	JULL.	(IN C.A.D. 1:1)	SHEET 1 OF	4	
	ANADA OR USED AS THE BASIS FOR	R THE DRAWING	G NUMBER: 627-43W2	2224-4NA	ISSUE	
YOUR CONNECTION TO QUALITY	& SERVICE MANUFACTURE OR SALE OF WITHOUT WRITTEN PERMIS	DADT NUM	MBER: 627-43W2	2224-4NA	1	





THIS SERIES FULLY CONFORMS TO THE EUROPEAN UNION DIRECTIVES 2011/65/EU FOR RoHS COMPLIANCY.



THIS IS A C.A.D. GENERATED DRAWING TOLERANCE UNLESS OTHERWISE SPECIFIED DO NOT MAKE MANUAL REVISIONS TO MASTER. .X ±0.25 .XX ±0.13 .XXX ±0.05



 $\overline{(1)}$

2W2 / 2WK2

3W3 / 3WK3

5W1 Male/Female

7W2 Male/Female





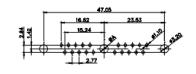
21W4 Male/Female



27W2 Male/Female



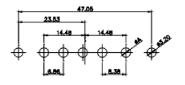
21W1 Male/Female



	SW REFERENCE NO.: 627 COMBO ASSEMBLY			
COMBINATION D-SUB		DRAWN: C.B	DATE: JAN. 01/20	19
		CHECKED:	DATE:	
EDAG INC TORONTO, ONTARIO CANADA YOUR CONNECTION TO QUALITY & SERVICE	THESE DRAWINGS AND SPECIFICATIONS ARE THE PROPERTY OF EDAC INC.,AND SHALL NOT BE REPRODUCED,OR COPIED OR USED AS THE BASIS FOR THE MANUFACTURE OR SALE OF APPARATUS WITHOUT WRITTEN PERMISSION.	SCALE: N.T.S	SHEET 3 OF	4
		DRAWING NUMBER: 627-43	R: 627-43W2224-4NA	
		PART NUMBER: 627-43	W2224-4NA	1

5W5 Male

5W5 Female



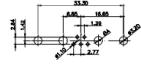
47.00

23.53

8W8 Male

8W8 Female





11W1 Male/Female



17W2 Male/Female

CURRENT RATING / ØA 10A / 2.2 20A / 3.3 30A / 3.7 40A / 4.2

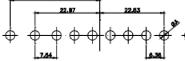


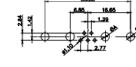
THIS SERIES FULLY CONFORMS TO THE EUROPEAN UNION DIRECTIVES 2011/65/EU FOR RoHS COMPLIANCY. COMPLIANT



31.76

22.83





THIS IS A C.A.D. GENERATED DRAWING TOLERANCE UNLESS OTHERWISE SPECIFIED DO NOT MAKE MANUAL REVISIONS TO MASTER. .X ±0.25





9W4 Male



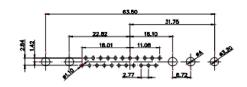
25W3 Male



47.02 23.53 14.51 9.70 7.79 김 영



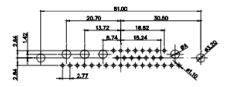
36W4 Female

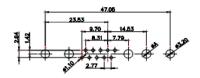


13W3 Male



36W4 Male







13W6 Male



43W2 Male

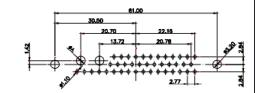






43W2 Female

47W1 Female

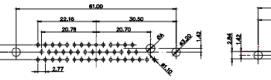


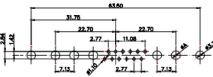
17W5 Male

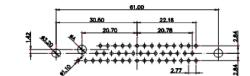
COMPLIANT



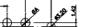
47W1 Male







			SW REFERENCE NO.: 627 COMBO ASSEMBLY		
	COMBINATION	DRAWN: C.B	DATE: JAN. 01/20	19	
		CHECKED:	DATE:		
THIS SERIES FULLY CONFORMS TO THE EUROPEAN UNION DIRECTIVES 2011/65/EU FOR RoHS COMPLIANCY.	EDAC INC TORONTO, ONTARIO CANADA YOUR CONNECTION TO QUALITY & SERVICE	THESE DRAWINGS AND SPECIFICATIONS ARE THE PROPERTY OF EDAC INC.,AND SHALL NOT BE REPRODUCED,OR COPIED OR USED AS THE BASIS FOR THE MANUFACTURE OR SALE OF APPARATUS WITHOUT WRITTEN PERMISSION.	SCALE: N.T.S	SHEET 4 OF	4
			DRAWING NUMBER: 627-43W	2224-4NA	ISSUE
			PART NUMBER: 627-43W	2224-4NA	1





.XX ±0.13 .XXX ±0.05

9W4 Female

13W3 Female



17W5 Female