

# EGN.2F.310.CLM

## SUMMARY

#### # Wires

Low voltage

10

| (1) | a C | E C |
|-----|-----|-----|

Image is for illustrative purpose only

| Series           | 2F              |
|------------------|-----------------|
| Termination type | Female crimp    |
| IP rating        | 50              |
| AWG wire size    | 24.00 - 20.00   |
| Cable Ø          | 5.30 - 14.00 mm |
| Status           | active          |
| Matching parts   | FGN.2F.310.CLC  |

Download Request a quote Catalog

# **TECHNICAL DETAILS**

#### **Mechanics**

| Shell Style/Model | EG*: Fixed receptacle, nut fixing   |
|-------------------|---|
| Keying            | 3 keys (beta=165, gamma=30, plug: male contacts, receptacle: female contacts) |
| Housing Material  | Brass (chrome plated [SAE AMS 2460]) shell and nut, other pieces brass        |
| Weight            | 13.18 g   |

#### Performance

| Configuration | 2F.310:10 Low Voltage     |
|---------------|---------------------------|
| Insulator     | L: PEEK (UL 94 / V-0/1.5) |
| Rated Current | 8 Amps                    |

#### **Specifications**

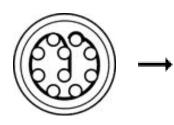
Contact Type: Crimp Contact Retention: 30 N Contact Dia.: 0.9 mm (0.035in) Bucket Dia.: 1.1 mm (0.043in) Min. Conductor: 0.25 mm^2 (AWG 24) Max. Conductor: 0.5 mm^2 (AWG 20) R (max): 4.8 mOhm Vtest (contact-shell): 2100 V (AC), 2970 V (DC) Vtest (contact-contact): 1800 V (AC), 2550 V (DC)

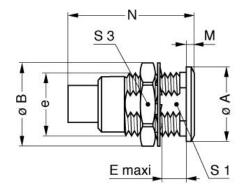
LEMO products and services are provided "as is". LEMO makes no warranties or representations with regard to LEMO product & services or use of them, express, implied or statutory, including for accuracy, completeness, or security. The user is fully responsible for his products and applications using LEMO components.

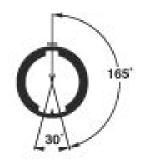
#### Others

Endurance (Shell): 5000 mating cycles Temp (min / max): -55°C / +200°C Humidity (max): <=95% [at 60 deg C /140 F] Vibration: 15 g [10 Hz - 2000 Hz] Shock Resistance: 100 g [ 6 ms] Climatical Category: 50/175/21 (Aluminium shell) Salt Spray Corrosion: >1000 hr

### DRAWINGS







#### Dimensions

|     | А    | В    | E    | м    | Ν    | S1   | S3   | e       |
|-----|------|------|------|------|------|------|------|---------|
| mm. | 18   | 19.5 | 6    | 1.8  | 19   | 13.5 | 17   | M15x1.0 |
| in. | 0,71 | 0,77 | 0,24 | 0,07 | 0,75 | 0,53 | 0,67 |         |

### **RECOMMENDED BY LEMO**

#### Tools

Crimp Tool:DPC.91.701.VCrimp settings:AWG/Selector = 20-22-24/6-5-5Positionner:DCE.91.090.BVM

LEMO products and services are provided "as is". LEMO makes no warranties or representations with regard to LEMO product & services or use of them, express, implied or statutory, including for accuracy, completeness, or security. The user is fully responsible for his products and applications using LEMO components.

Extractor:

Replacement contact: EGG.0B.660.ZZM

#### Cables

| CMN.10.T20.080PGZE |               | Grey  |  |
|--------------------|---------------|-------|--|
| CMN.10.T20.080PNZE |               |       |  |
| CMN.10.T20.080QGC  | TPR           | Grey  |  |
| CMN.10.T22.068QGC  |               |       |  |
| CMN.10.T22.068QGZE | TPR (medical) | Grey  |  |
| CMN.10.T28.052PGZE |               | Grey  |  |
| CMN.10.T28.052PNZE |               |       |  |
| CMN.10.T28.053QGZE | TPR (medical) | Grey  |  |
| 110220             | PVC           | Black |  |
| 110240             | PTFE          | White |  |
| 110260             | PTFE          | White |  |
| 110280             | PVC           | Black |  |
| 210140             | PVC           | Grey  |  |
| 210240             | PVC           | Black |  |
| 210250             | PVC           | Grey  |  |
| 210260             | PVC           | Black |  |

LEMO products and services are provided "as is". LEMO makes no warranties or representations with regard to LEMO product & services or use of them, express, implied or statutory, including for accuracy, completeness, or security. The user is fully responsible for his products and applications using LEMO components.