Mounting Option
#4-40 Unified Threaded Inserts

Contact Detail

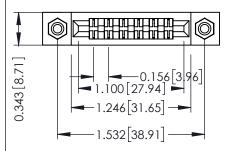
Extender Board Bend (Code 400 Contacts)
.156 [3.96] Contact Spacing x .200 [5.08] Row Spacing

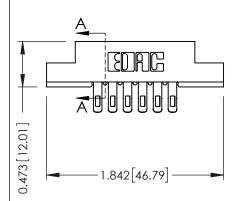
THIS IS A C.A.D. GENERATED DRAWING DO NOT MAKE MANUAL REVISIONS TO MAST CR. CR.

ISSUE NUMBER

ORIGINAL

1





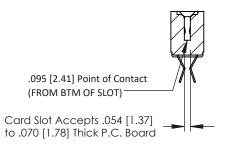
See Accompanying Pages for:

- Contact Bend Details
- Mounting Options

SECTION A-A

307 ENG MASTER
DATE: AUG. 11/09

SHEET 1 OF 3



J.LEE

307 Assembly

NTS

307 / 357 Card Edge Connector		
Part Number: 357-012-455-208		
FUIT NUTTIDET: 557-012-455-206		
	INC THESE DRAWINGS AND SPECIFICATIONS S	
TORONTO, O	NTARIO SHALL NOT BE REPRODUCED,OR COPIED D	
YOUR CONNECTION TO QUALITY & S	MANUFACTURE OR SALE OF APPARATUS	



