
RC Series

Electronics



- Available to EN140101 & IECQ-CECC40101 release
- Resistance tolerance down to 0.05%
- Wide resistance range
- Low noise and negligible voltage coefficient
- Screened parts available for critical applications
- Temperature coefficient of resistance down to 5ppm/°C
- Options for Pb-free and Pb-bearing wire finishes





All Pb-free parts comply with EU Directive 2011/65/EU amended by (EU) 2015/863 (RoHS3)

Electrical Data

| Commercial | | RC55 | RC65 | RC70 | | |
|------------------------------|--------|---------------------|-------------------------|-----------|--|--|
| Power rating @70°C | W | 0.4 | 0.5 | 1 | | |
| Resistance range | ohms | 1R0 - | - 4M0 | 1R0 – 10M | | |
| Limiting element voltage | V | 350 | 500 | | | |
| Isolation voltage | V | 750 | 700 | | | |
| TCR (20 - 70°C) ¹ | ppm/°C | | 5, 10, 15, 25, 50, 100 | | | |
| Resistance tolerance 1 | % | | 0.05, 0.1, 0.25, 0.5, 1 | | | |
| Standard values ² | · | E24 & E96 preferred | | | | |
| Thermal impedance | °C/W | 110 70 | | | | |
| Ambient temperature range | °C | -55 to 155 | | | | |

Note 1: See table of resistance restrictions

Note 2: Non-standard values may be requested

The requirements of the following standards are met or exceeded by the corresponding RC series products above.

| EN140101-806 Requirements | | В | С | | |
|----------------------------|--------|-------------------|-----------|--|--|
| Power rating @70°C | W | 0.25 | 0.5 | | |
| Qualified resistance range | ohms | 56R – 820K | 56R – 1M0 | | |
| Limiting element voltage | V | 300 | 500 | | |
| Isolation voltage | V | 500 | 750 | | |
| TCR | ppm/°C | 10, 15, 25, 50 | | | |
| Resistance tolerance | % | 0.1, 0.25, 0.5, 1 | | | |

| IECQ-CECC 40101-004 Requirements | | Н | J | K | | K | | L |
|----------------------------------|--------|-------------------------|----------|------|-----------|---|-----|-----|
| Power rating @70°C | W | 0.063 | 0.125 | 0.25 | | | | 0.5 |
| Qualified resistance range | ohms | 16 | RO – 1MC |) | 10R – 1M0 | | | 1M0 |
| Limiting element voltage | V | 200 | | 250 | | | | 350 |
| Isolation voltage | V | 280 | | 350 | | | 500 | |
| TCR | ppm/°C | 15, 25, 50, 100 | | | | | | |
| Resistance tolerance | % | 0.05, 0.1, 0.25, 0.5, 1 | | | | | | |

| IECQ-CECC 40101-804 Requirements | | Α | В | В | С | |
|----------------------------------|--------|-------------------|-------|-----------|---|--|
| Power rating @70°C | W | 0.125 | | 0.25 | | |
| Qualified resistance range | ohms | 1R0 - | · 1M0 | 10R – 1M0 | | |
| Limiting element voltage | V | 200 | | 350 | | |
| Isolation voltage | V | 280 | | 500 | | |
| TCR | ppm/°C | 15, 25, 50 | | | | |
| Resistance tolerance | % | 0.1, 0.25, 0.5, 1 | | | | |

© TT Electronics plc





Physical Data

| Dimensi | ons in mm a | nd weight in | | | | | | |
|---------|--------------|--------------|---------------------------|--------------|----------------------------|------------------------|------|--------------------------|
| Туре | L max | D max | f min ¹ | d nom | PCB mounting centres | Min. bend radius | Wt. | |
| RC55 | 7.2 | 2.5 | 30 | 0.6 | 10.2 | 0.6 | 0.24 | a b |
| RC65 | 10 | 3.7 | 30 | 0.6 | 12.7 | 0.6 | 0.4 | ├──── └ ──── ऻ ── |
| RC70 | 15.5 | 5.5 | 30 | 0.8 | 18.4 | 1.2 | 1.15 | |

Note 1: Dimension relates only to bulk packed products

Construction

A metal film is deposited onto a high quality ceramic rod. Nickel-plated steel caps are force fitted to the rod and termination wires are welded to the caps. The resistor is adjusted to value by a helical cut in the film and the body is protected with a specially formulated epoxy coating.

Marking

Type reference, TCR code, resistance value and tolerance code are legend marked. The resistance values conform to IEC 62.

Terminations

Material Copper wire with Sn or SnPb finish.

Strength The terminations meet the requirements of IEC 68.2.21.

Solderability The terminations meet the requirements of IEC 115-1, clause 4.17.3.2.

Solvent Resistance

The body protection and marking are resistant to all normal industrial cleaning solvents suitable for printed circuit boards.

Performance Data

| | | EN140101-806 | .01-806 IECQ-CECC 40101- IECQ-CECC 40101- | | Actual Perf | ormance | |
|---|-------|-------------------|---|------------------|------------------------|------------|--|
| | | Requirements | 004 Requirements | 804 Requirements | Maximum ^{1,2} | Typical | |
| Load at full rated power: Pr for 1000 hours at 70°C | ±ΔR% | | 0.3 | 0.1 | | | |
| Load at EN140101 & IECQ- CECC40101 ratings: 1000 hours at 70°C | ±ΔR% | 0.25 ³ | 0.5 ³ | 0.5 ³ | 0.3 | 0.05 | |
| Dry heat: No load, 1000 hours at 155°C | ±ΔR% | 0.25 ³ | 0.5 ³ | 0.5 ³ | 1 | 0.15 | |
| Shelf life test: 12 months at room temperature | ±ΔR% | | 0.1 | 0.03 | | | |
| Derating from rated power at 70°C | | Zero @125°C | Zero @155°C | 50% @125°C | 50% @125°C, z | ero @155°C | |
| Short term overload: Lesser of 6.25xP _r or 2.5xLEV for 5s | ±ΔR% | 0.5 ² | 0.1 ² | 0.1 ³ | 0.1 | 0.02 | |
| Climatic | ±ΔR% | 0.25 ³ | 0.5 ³ | 0.5 ³ | 0.3 | 0.1 | |
| Climatic category | | 55/125/56 | 55/155/56 | 55/125/56 | 55/155 | 5/56 | |
| Long term damp heat | ±ΔR% | 0.25 ³ | 0.5 ³ | 0.5 ³ | 0.5 | 0.1 | |
| Temperature rapid change | ±ΔR% | 0.05 ² | 0.1 ² | 0.1 ² | 0.2 | 0.05 | |
| Resistance to solder heat | ±ΔR% | 0.05 ² | 0.1 ² | 0.1 ² | 0.06 | 0.03 | |
| Vibration | ±ΔR% | 0.05 ² | 0.1 ² | 0.1 ² | 0.06 | 0.02 | |
| Bump | ±ΔR% | Not specified | | | 0.06 | 0.02 | |
| Noise in a decade of frequency | μV/V | <0.5 | Not sp | 1 | 0.1 | | |
| Voltage coefficient of resistance | ppm/V | | Not specified | | | | |

 $Note \ 1: All \ values \ within \ the \ qualified \ resistance \ range \ meet \ EN140101 \ and \ IECQ-CECC40101 \ requirements.$

Note 2: Apply an ohmic addition of R01.

Note 3: Apply an ohmic addition of R05.

05.23



RC Series

Table of Resistance Restrictions

| | Tolerance % | | | | | | | | | | | |
|------------------|-------------|--------------|-----------------------------------|------------|--------------|-----------------------------------|--------------|--------------|-----------------------------------|--|------------|------------|
| TCR | RC55 | | | RC65 | | | RC70 | | | | | |
| ppm/°C | 0.05 | 0.1 - 0.25 | 0.5 ³ – 1 ³ | 0.05 | 0.1 - 0.25 | 0.5 ³ – 1 ³ | 0.05 | 0.1 - 0.25 | 0.5 ³ – 1 ³ | | | |
| 5 ¹ | 10R to | 500K | 1R0 to 500K | 10R to | 500K | 1R0 to 500K | 10R to 750K | | | | | |
| 10 | | 10R to 1M0 | 1R0 to 1M0 | | 10R to 1M0 | 1R0 to 1M0 | | 10R to 1M0 | 1R0 to 1M0 | | | |
| 15 | | TOK TO TIVIO | TKU tO TIVIO | | 5R0 to 1M0 | 1R0 to 1M0 | THO TO TIVIO | TIO TO TIVIO | TIVO TO TIVIO | | 10R to 2M0 | 1R0 to 2M0 |
| 25 | 10R to 1M0 | | 1R0 to 2M0 | 10R to 1M0 | 5R0 to 2M0 | | 10R to 1M0 | 10R to 5M0 | 1R0 to 5M0 | | | |
| 50 ² | | 10R to 2M0 | 1R0 to 4M0 | | SKU LU ZIVIU | 1R0 to 4M0 | | 5R0 to 10M | 1R0 to 10M | | | |
| 100 ² | | | TRU LU 4IVIU | | 1R0 to 2M0 | TKU LO 4IVIO | | 1R0 to 10M | TKO TO TOW | | | |

Note 1: Based on sampling. 100% screened product is available.

Note 2: For maximum availability, where the ohmic value permits, 25ppm/°C is preferred to 50 or 100ppm/°C.

Note 3: For maximum availability, where the ohmic value permits, 0.25% is preferred to 0.5 or 1%.

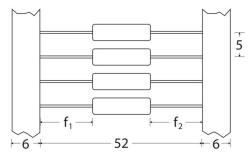
Application Notes

Matched Sets

TT Electronics has many years' experience in the supply of matched sets of precision resistors. Resistors can be supplied matched for tolerance and TCR down to $\pm 0.02\%$ and ± 2 ppm/°C.

Packaging

RC55 and RC65 standard packing is in tape, as shown below, whilst RC70 is bulk packed. Taped resistors on reel or loose packed components can also be supplied by special request.



Body location $f_1 - f_2 \le 1.4 \text{ mm}$

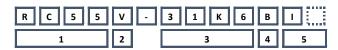


RC Series

Ordering Procedure

This product has two valid part numbers:

European (Welwyn) Part Number: RC55V-31K6BI (RC55 with TCR ±5ppm/°C at 31.6 kilohms ±0.1%, Pb-free)



| 1 | 2 | 3 | 4 | 5 | | | | | |
|------|--------------|----------------------|------------|-----------------------------|----|-----------------------------------|---------------------|--|--|
| Туре | TCR (ppm/°C) | Value | Tolerance | Finish, Screening & Packing | | | | | |
| RC55 | V = ±5 | E24 = 3/4 characters | W = ±0.05% | - 1 | | Pb-f | ree (RoHS) | | |
| RC65 | T = ±10 | E96 = 3/4 characters | B = ±0.1% | SC | Pb | free with screened TCR (5ppm only | | | |
| RC70 | Y = ±15 | R = ohms | C = ±0.25% | РВ | | Sn(95)Pb(5) finish | | | |
| | D = ±25 | K = kilohms | D = ±0.5% | HL | | Sn(60)Pb(4 |)) high lead finish | | |
| | C = ±50 | M = megohms | F = ±1% | | , | andard Packing | | | |
| | Z = ±100 | | | RC | 55 | A | Up to 5000/box | | |
| | · | • | | RC | 65 | Ammo | Up to 2500/box | | |
| | | | | RC | 70 | Bulk | 250/box | | |

Note: For product released to EN140101 or CECC40101, follow the MPN with text indicating the relevant release and style. Note that this additional text does not form part of our MPN.

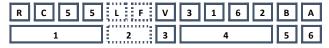
RC55Y-31K6BI EN140101-806 B Examples: RC55Y-31K6BI CECC40101-004 JY

For CECC 40101-804 the TCR codes T and E are used in the style for 15 and 25ppm/°C, coded in the MPN as Y and D respectively. Also an additional suffix -804 is added after, or in the case of Pb-free, instead of, the Finish, Screening & Packing code.

RC65Y-31K6B-804 CECC 40101-804 BT Examples:

RC55D-31K6BPB-804 CECC 40101-804 AE

USA (IRC) Part Number: RC55LFV3162BA (RC55 with TCR ±5ppm/°C at 31.6 kilohms ±0.1%, Pb-free)



| 1 | 2 | 3 | 4 | 5 | | | 6 |
|------|--------------|--------------|-----------------------|------------|---|------|----------------------|
| Туре | Termination | TCR (ppm/°C) | Value | Tolerance | | | Packing |
| RC55 | Omit for | V = ±5 | 3 digits + multiplier | A = ±0.05% | | RC55 | Ammo, up to 5000/box |
| RC65 | Sn(95)Pb(5) | T = ±10 | R = ohms for values | B = ±0.1% | А | RC65 | Ammo, up to 2500/box |
| RC70 | LF = Pb-free | Y = ±15 | <100 ohms | C = ±0.25% | В | RC70 | Bulk, 250/box |
| | | D = ±25 | | D = ±0.5% | | | |
| | | C = ±50 | | F = ±1% | | | |
| | | Z = ±100 | | | | | |

© TT Electronics plc