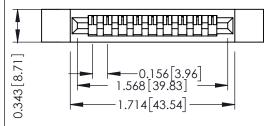
Mounting Option Contact Detail

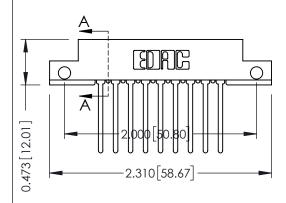
.128 (3.25) Dia. Side Mounting Holes Wire Wrap .046x.013(1.17x0.33) - Tail LG=.708(17.98) .156 [3.96] Contact Spacing x .200 [5.08] Row Spacing

THIS IS A C.A.D. GENERATED DRAWING DO NOT MAKE MANUAL REVISIONS TO MASTER.



ORIGINAL (1)





## **See Accompanying Pages for:**

- Contact Bend Details
- Mounting Options

## SECTION A-A

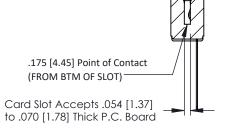
307 ENG MASTER

DATE: AUG. 11/09

SHEET 1 OF 3

**ISSUE** 

DATE:



ACAD REFERENCE NO.

NTS

DRAWING NUMBER

J.LEE

307 Assembly

DRAWN:

SCALE:

CHECKED:

307 / 357 Card Edge Connector		
Part Number: 357-009-445-112		
	EDAC INC	THESE DRAWINGS AND SPECIFICATIONS
	TORONTO, ONTARIO	ARE THE PROPERTY OF EDAC INC.,AND SHALL NOT BE REPRODUCED,OR COPIED
	CANADA	OR USED AS THE BASIS FOR THE MANUFACTURE OR SALE OF APPARATUS

WITHOUT WRITTEN PERMISSION.

YOUR CONNECTION TO QUALITY & SERVICE



